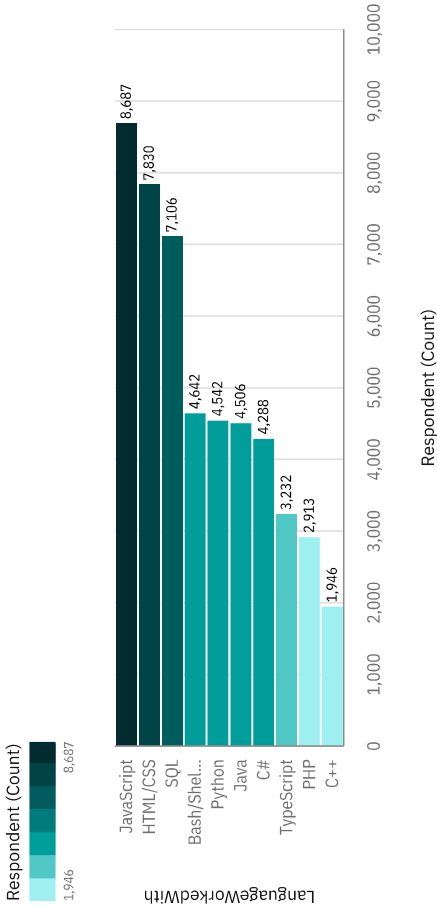
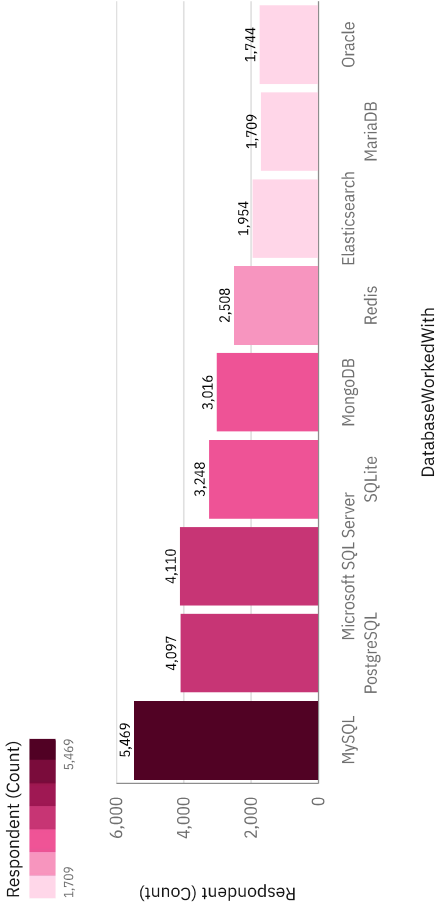


Current Technology Usage

Top 10 LanguageWorkedWith



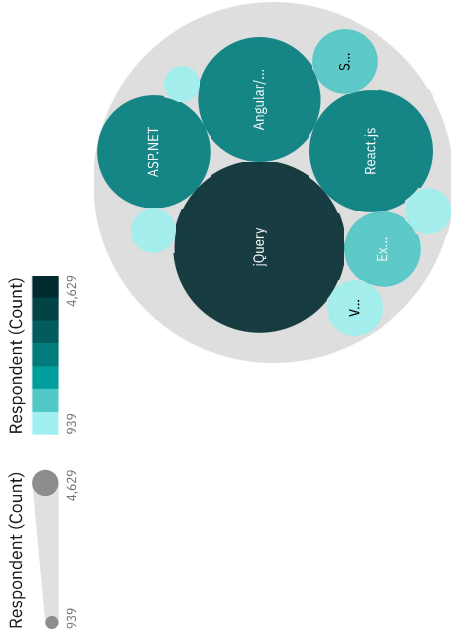
Top 10 DatabaseWorkedWith



PlatformWorkedWith



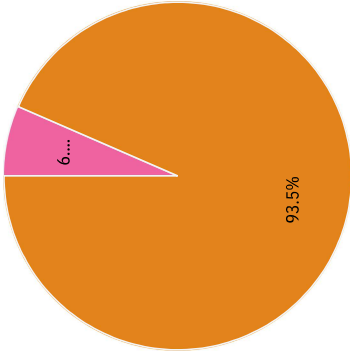
Top 10 WebFrameWorkedWith





Demographics

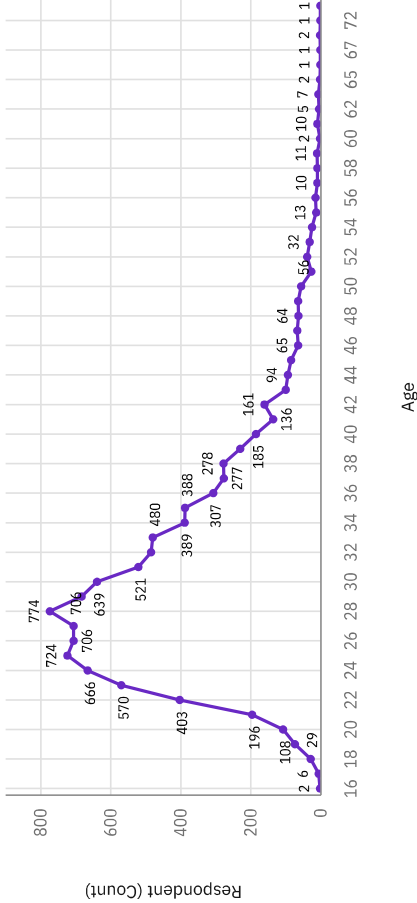
Respondent classified by Gender



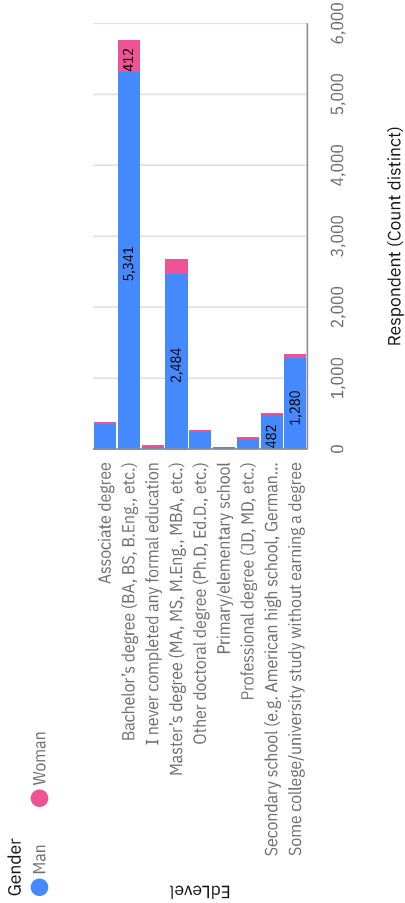
Respondent Count for Countries



Respondent Count by Age



9 Respondent Count by Gender, classified by Formal Education Level



Filter(s) applied to the visualization(s):

Widget 1

LanguageWorkedWith Top 11 by Respondent

Widget 2

DatabaseWorkedWith Top 10 by Respondent

Widget 3

PlatformWorkedWith Excludes: (no value)

Widget 4

WebFrameWorkedWith Top 11 by Respondent

Widget 5

LanguageDesireNextYear Top 11 by Respondent

Widget 6

DatabaseDesireNextYear Top 11 by Respondent

Widget 7

PlatformDesireNextYear Excludes: (no value)

Widget 8

WebFrameDesireNextYear Excludes: (no value)

WebFrameDesireNextYear Top 11 by Respondent

Widget 9

Age Includes: 16, 17, 18, 19, 20, 21, 22, 23, 24, 25, 26, 27, 28, 29, 30, 31, 32, 33, 34, 35, 36, 37, 38, 39, 40, 41, 42, 43, 44, 45, 46, 47, 48, 49, 50, 51, 52, 53, 54, 55, 56, 57, 58, 59, 60, 61, 62, 63, 65, 66, 67, 71, 72, 99

Widget 10

EdLevel Excludes: (no value)