






# Okafor Sopuluchukwu.T

 Delta State, Nigeria |  [sopuluchukwutoby@gmail.com](mailto:sopuluchukwutoby@gmail.com) |  +2348140850870  
 <https://www.linkedin.com/in/okafor-sopuluchukwu-toby-456693214> |  <https://github.com/Jrtoby>

## PROFESSIONAL SUMMARY

---

A data Analyst skilled in SQL, Excel, and Power BI, combined with hands-on experience through real-world projects. Skilled in data cleaning, analyzing, and visualizing complex datasets to generate actionable insights. Passionate about leveraging data to solve business problems, uncover insights and support decision-making to drive growth. Currently seeking analytical roles to apply analytical skills in a professional setting.

## KEY SKILLS

---

✓ SQL Server	✓ Microsoft Excel	✓ Microsoft Power BI	✓ Google Sheet	✓ Visualization
✓ Data Cleaning	✓ Data Transformation	✓ DAX measures	✓ Power Query	✓ PivotTables
✓ Data Modeling	✓ Finance/perf Tracker	✓ Exploratory Data Analysis	✓ A&B Testing	✓ Pivot Charts
✓ Communication	✓ Business Insights	✓ Database Management	✓ Data Storytelling	✓ Git & Github

## PROJECTS

---

### Retail Sales & Customer Segmentation:

- Analyzed customer, sales, and product data from a retail dataset.
- Built SQL queries to clean data, performed RFM segmentation to classify customers into groups (Champions, Loyal, At Risk, etc.).
- Developed a Power BI dashboard with KPIs, filters, and interactive visuals to highlight insights.

### General Ledger & Financial Reporting:

- Cleaned and transformed a financial reporting system in power query and Excel, using a raw general ledger dataset.
- Organized accounts, automated aggregations with formulas and PivotTables, and created a structured financial statement to track Profit & loss, expense & revenue and Trial Balance
- Developed an interactable excel dashboard and slicers to visualize and interact.

## EDUCATION & CERTIFICATION

---

- Data Analytics Bootcamp – DigitaIey Drive 2024  
(SQL, Excel, Power BI, Data Visualization)
- Bachelor's Degree – Human Anatomy and cell bio, Delta state university, Abraka 2021
- Coursera/ IBM – Excel for Data Analytics 2023

## ADDITIONAL INFORMATION

---

- Portfolio: [Okafor Sopuluchukwu.T | Data Analysis Portfolio](#)
- Soft Skills: Problem-solving, critical Reasoning, communication and teamwork.