

Ventas

General

Resumen de Compras

Pais

Todas

Región

Todas

Ciudad

Todas

Año

Todas



\$2.33 mill.

Total de Ventas



292.30 mil

Total de Ganancia

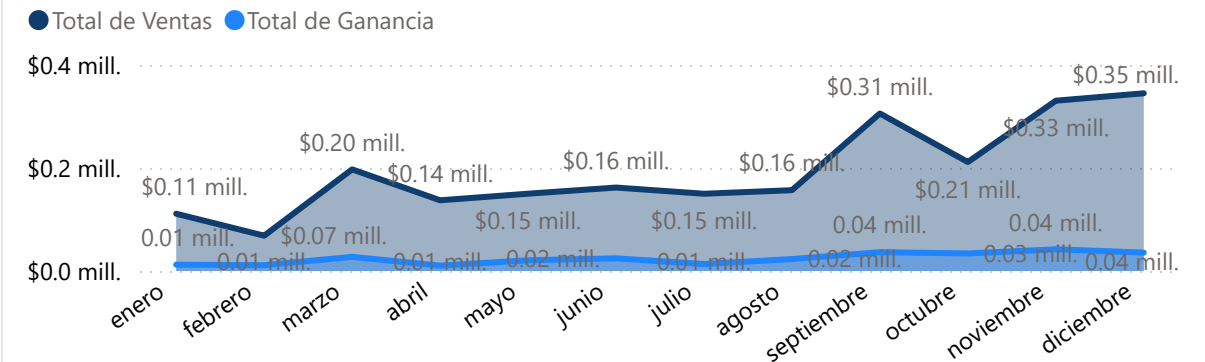
10 mil

Cantidad Ventas

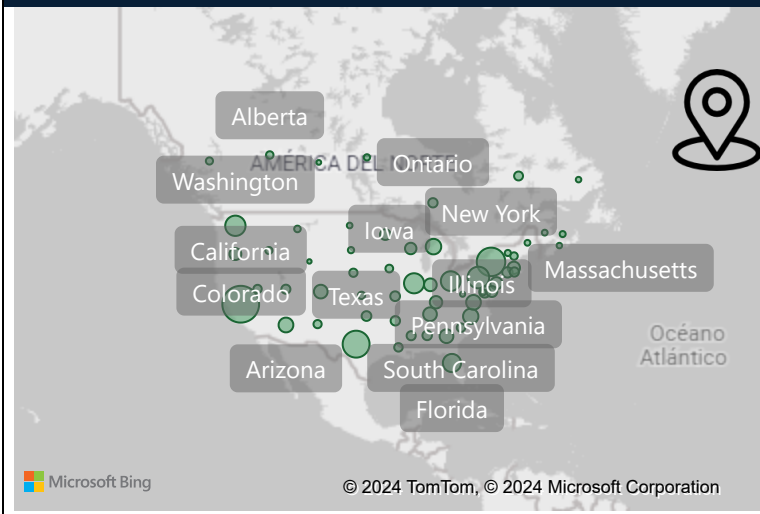
Top 5 ventas



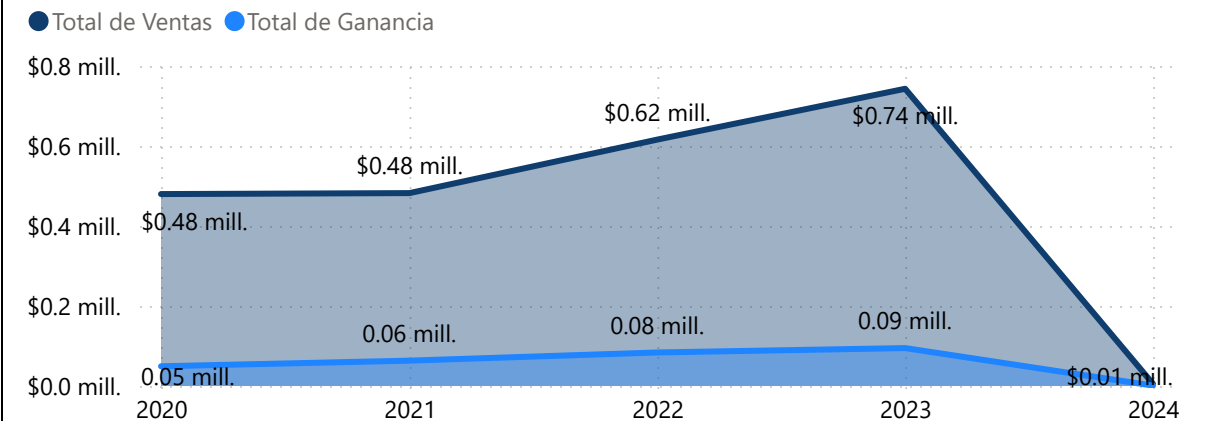
Total de Ventas por Mes



Ventas Por Ubicación



Total de Ventas por Mes





Ventas

General

Resumen de
Compras

Resumen de compras

Nombre del Cliente	Furniture	Office Supplies	Technology	Total
⊕ Sean Miller	\$679.57	\$881.97	\$23,481.51	\$25,043.05
⊕ Tamara Chand		\$1,054.27	\$17,997.95	\$19,052.22
⊕ Raymond Buch	\$75.56	\$776.36	\$14,265.42	\$15,117.34
⊕ Tom Ashbrook	\$124.83	\$760.83	\$13,709.96	\$14,595.62
⊕ Adrian Barton	\$1,280.01	\$11,489.26	\$1,704.31	\$14,473.57
⊕ Ken Lonsdale	\$1,263.47	\$9,654.95	\$3,256.81	\$14,175.23
⊕ Sanjit Chand	\$2,031.09	\$12,081.26	\$29.99	\$14,142.33
⊕ Hunter Lopez	\$1,141.33	\$91.16	\$11,640.81	\$12,873.30
⊕ Sanjit Engle	\$634.30	\$2,245.14	\$9,330.00	\$12,209.44
⊕ Christopher Conant	\$701.02	\$105.73	\$11,322.32	\$12,129.07
⊕ Todd Sumrall	\$2,225.49	\$862.54	\$8,803.72	\$11,891.75
⊕ Greg Tran	\$6,219.26	\$3,624.18	\$1,976.68	\$11,820.12
⊕ Becky Martin	\$2,069.83	\$1,337.73	\$8,382.08	\$11,789.63
⊕ Seth Vernon	\$8,332.09	\$201.62	\$2,937.24	\$11,470.95
⊕ Caroline Jumper	\$6,267.19	\$657.89	\$4,239.89	\$11,164.97
⊕ Clay Ludtke	\$3,719.98	\$3,138.17	\$4,022.40	\$10,880.55
⊕ Maria Etezadi	\$4,132.06	\$892.53	\$5,639.13	\$10,663.73
⊕ Karen Ferguson	\$2,639.82	\$3,715.63	\$4,248.81	\$10,604.27
⊕ Bill Shonely	\$966.93	\$427.89	\$9,106.83	\$10,501.65
⊕ Joe Elijah	\$7,630.63	\$1,667.76	\$1,163.06	\$10,461.46
Total	\$52,134.45	\$55,666.87	\$157,258.92	\$265,060.25