



XXVII CONEIMERA UNA PUNO 2021



MINI CURSO

De Cero a Gerber con Altium Designer 21

Expositor: Juan Rosadio



INSTALACION



Student Licenses

Providing the Tools & Techniques
to Build a Better Tomorrow



As a student, your passion for designing electronics is limited only by the resources that you have at your disposal. Here at Altium, we believe that the future of electronics lies in the hands of students just like you. That's why we're committed to helping you along every step of your journey.

The Student License Program helps students all over the world access professional engineering solutions. With these tools, you'll get the experience you need to launch your career and build a better tomorrow.

Get Your Free License

Please fill out the form below to qualify for your student license.

First Name*

Last Name*

<https://www.altium.com/solutions/academic-programs/student-licenses>



About Your Altium Designer Student License

Hi Juan,

Thank you for choosing Altium Designer. This email contains your license details and information about getting started with your new Altium software.

If you are already familiar with the Altium installation and activation process, simply scroll down this email to find your license information.

Step 1: Activate AltiumLive

AltiumLive is where you access the Altium online ecosystem. If you have not already done so, you will need to activate your AltiumLive account before you can continue.

- [Activate AltiumLive](#)

Step 2: Download Altium Designer

Installers for Altium products are available from the downloads page. You will need to login with your AltiumLive account you activated in the previous step to download the installers.

- [Altium Downloads](#)

Step 3: Install and Activate Software

Double click the installer application, login with your previously created AltiumLive account, and follow the on screen instructions to install. Further details are available here:

- [Installing Altium Designer](#)

Contact Altium

We're here to help. If you need assistance installing or activating your Altium licenses, please [contact us](#).

Your License Information

License: [REDACTED]

Activation Code: [REDACTED]

License: Altium Designer

Type: On-Demand

Usage: Student

User Count: 1

Contact:

Start Date: [REDACTED]

End Date: [REDACTED]

Best regards,

Altium



ALTIUM DESIGNER

Disfruta de la herramienta de diseño de PCB más potente, moderna y fácil de usar del mercado. Altium Designer reúne el diseño unificado y las capacidades de PCB Native 3D™ para ayudarte a desarrollar electrónica de última generación.

Pruebe la versión de prueba de Altium Designer, [descargue la versión de prueba gratuita](#)



PLUGINS DE MCAD CODESIGNER

Mantengase a usted y a su equipo de hardware sincronizados en cuanto al diseño y cualquier cambio se refiere (en la forma de la placa, la colocación de los componentes y el enrutado) para que pueda estar seguro de que sus diseños electrónicos y mecánicos se encajan a la perfección.

*Actualmente admite el codiseño bidireccional con las principales herramientas MCAD: SOLIDWORKS, Autodesk Inventor y PTC Creo mediante la integración con NEXUS o Altium Concord Pro.

20.2.3



Fecha de lanzamiento: 2020-09-17

Instalación y gestión

Descarga (exe, 24.2 MB)

Autodesk Inventor Plugin

Última versión: 2.1.0.6



Descarga (exe, 2.6 MB)

SOLIDWORKS Plugin

Última versión: 2.1.0.7



Descarga (exe, 2.5 MB)

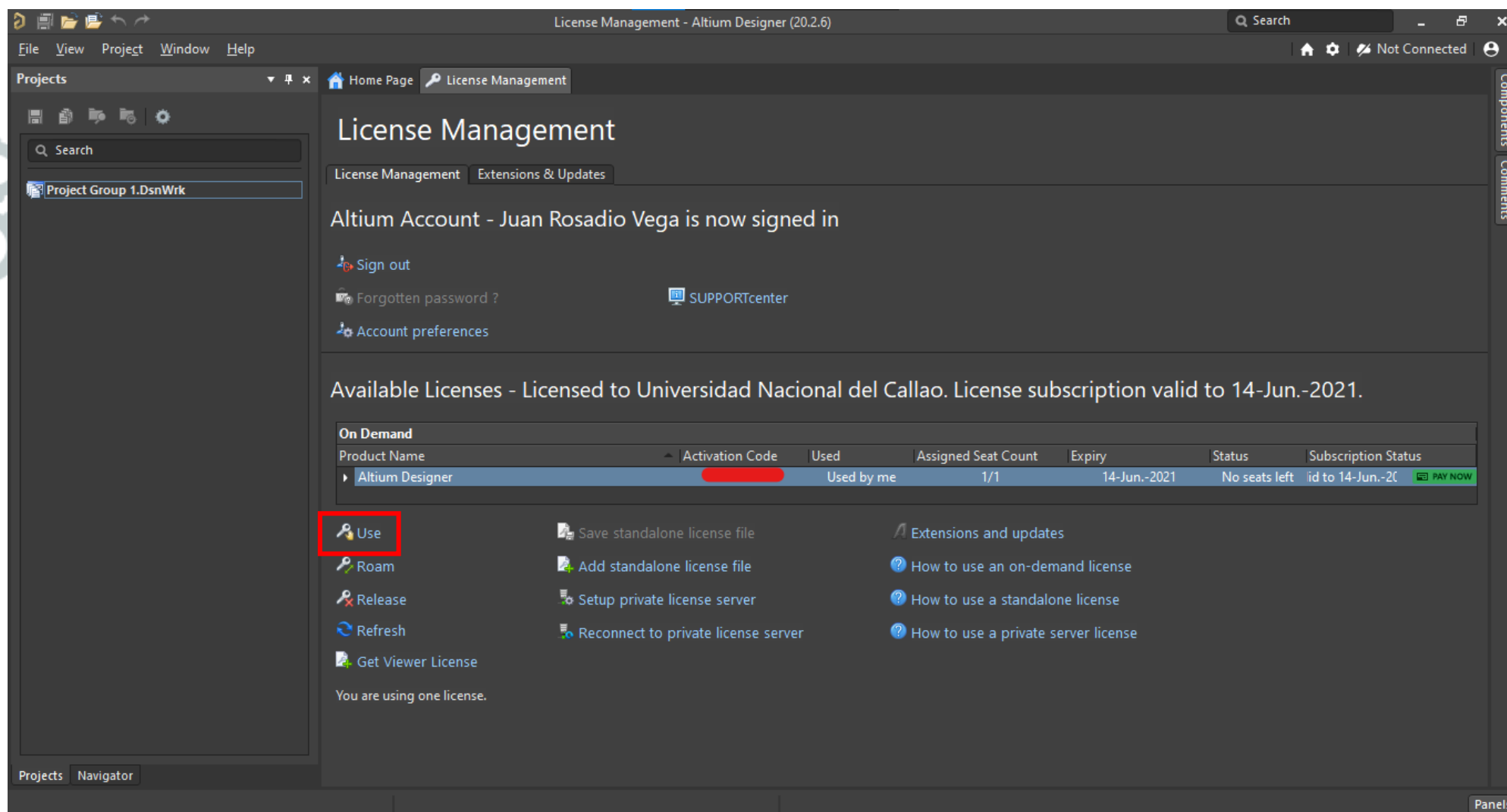
PTC Creo Plugin

Última versión: 2.1.0.10



Descarga (exe, 11.9 MB)

<https://www.altium.com/es/products/downloads>



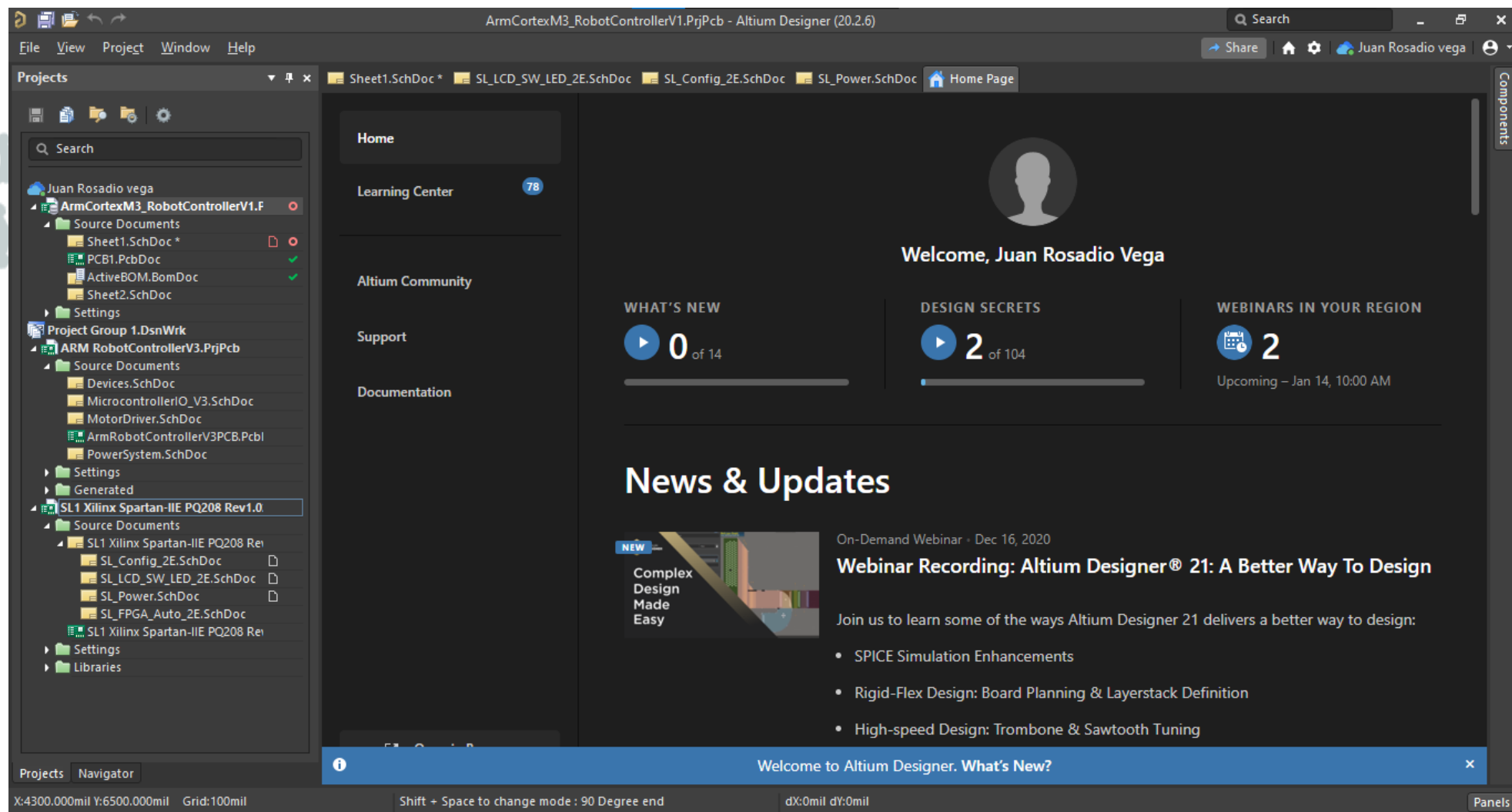
The screenshot shows the 'License Management' window in Altium Designer (20.2.6). The window has a dark theme and includes a search bar at the top right. The main content area is titled 'License Management' and shows the user 'Juan Rosadio Vega' is signed in. Below this, there are links for 'Sign out', 'Forgotten password?', 'Account preferences', and 'SUPPORTcenter'.

The 'Available Licenses' section indicates the license is for 'Universidad Nacional del Callao' and is valid until '14-Jun.-2021'. A table lists the available licenses:

Product Name	Activation Code	Used	Assigned Seat Count	Expiry	Status	Subscription Status
Altium Designer	[Redacted]	Used by me	1/1	14-Jun.-2021	No seats left	id to 14-Jun.-2021 PAY NOW

Below the table, there are several actions available: 'Use' (highlighted with a red box), 'Roam', 'Release', 'Refresh', 'Get Viewer License', 'Save standalone license file', 'Add standalone license file', 'Setup private license server', 'Reconnect to private license server', 'Extensions and updates', 'How to use an on-demand license', 'How to use a standalone license', and 'How to use a private server license'.

At the bottom, it states 'You are using one license.' and there are tabs for 'Projects' and 'Navigator'.





Altium Designer 21.6.4 Build 81

Contraseña: taiwebs.com

<https://br0wsers.com/windows/download-d41d8cd98f00b204e9800998ecf8427e-625.html/showlink-930>



MEMS
Microphone

Buttons

240x240 pixel
1.54" IPS Display

CONCEPT

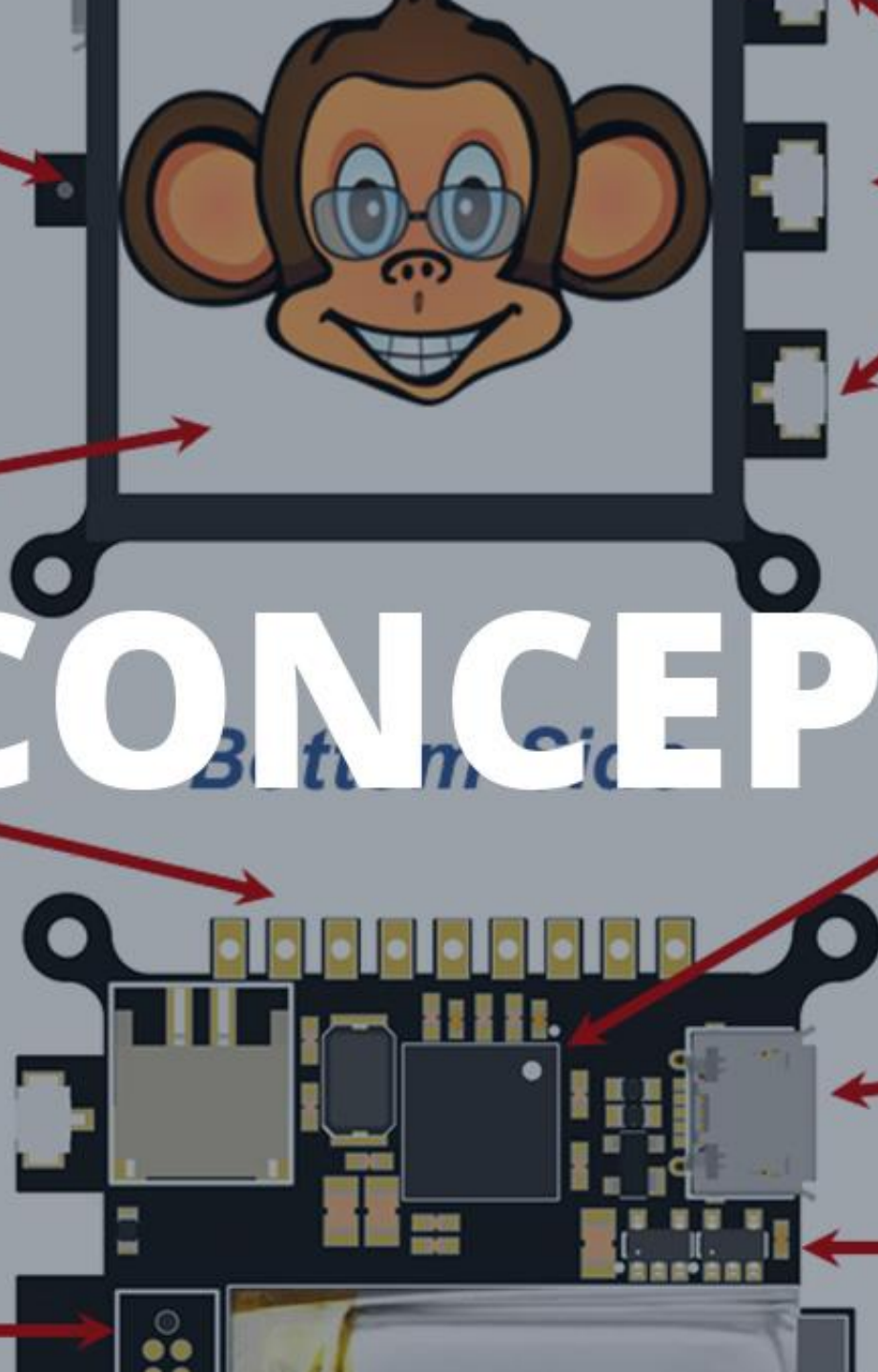
IO

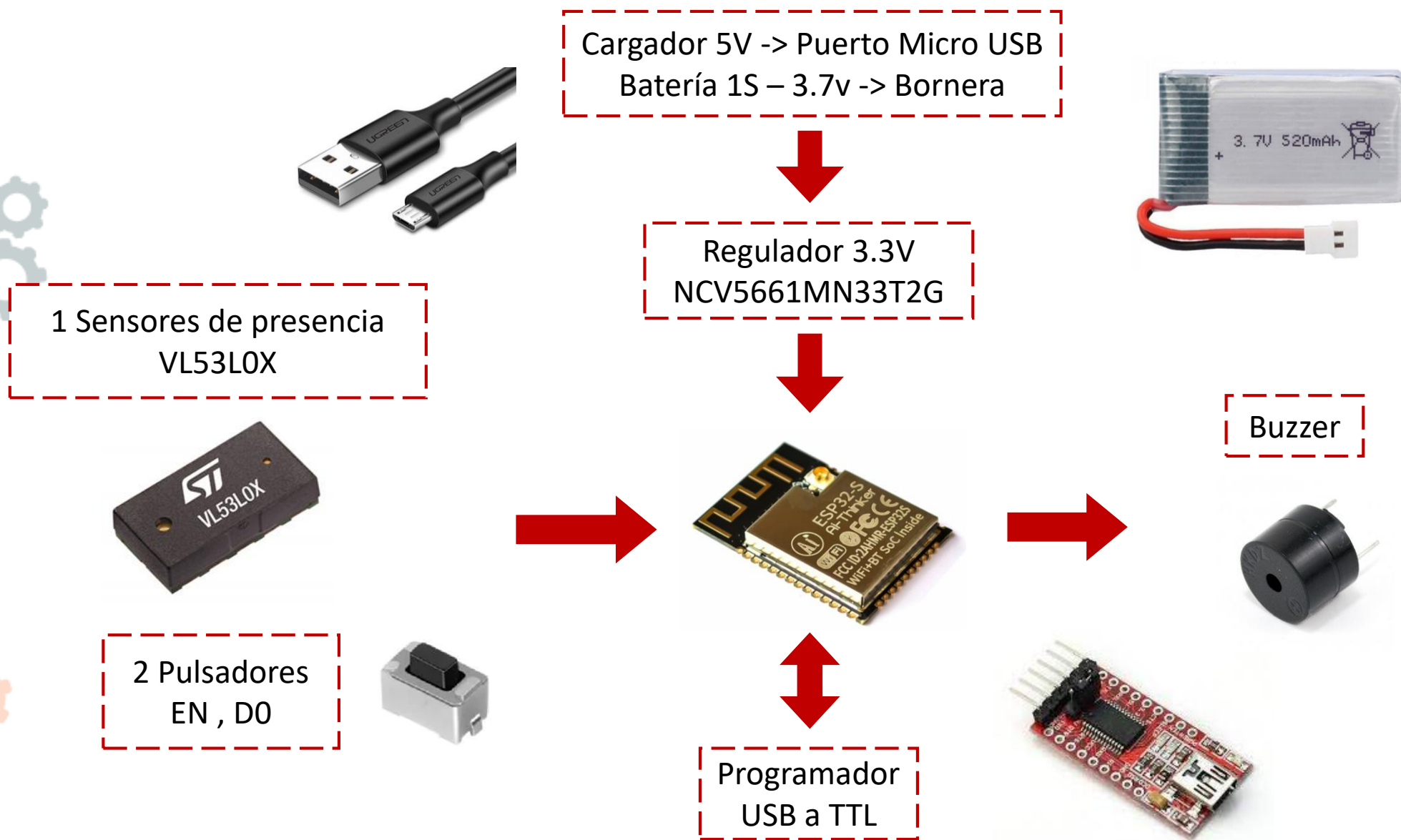
LPC55S69

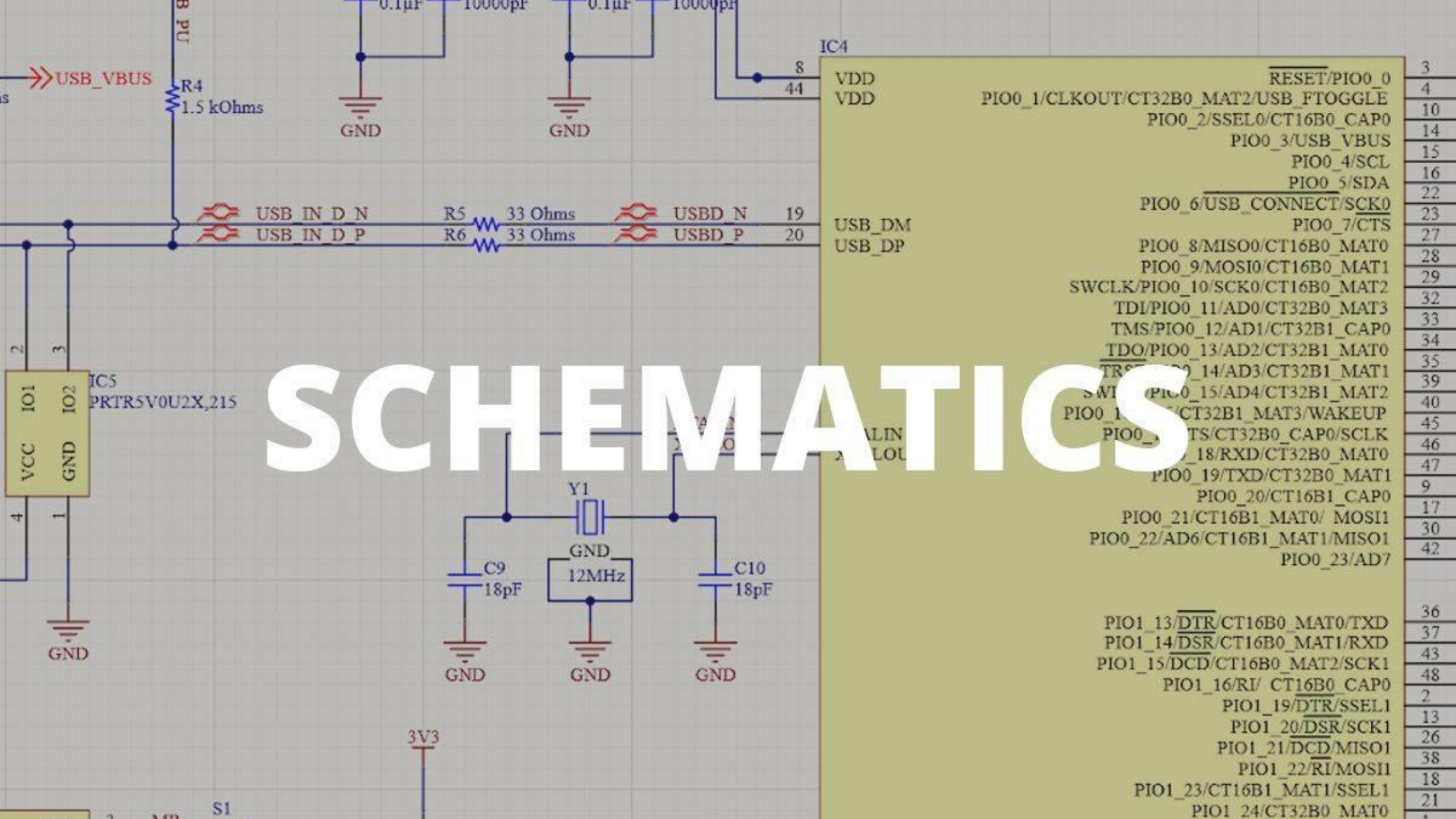
USB
Interface

Battery
Charger

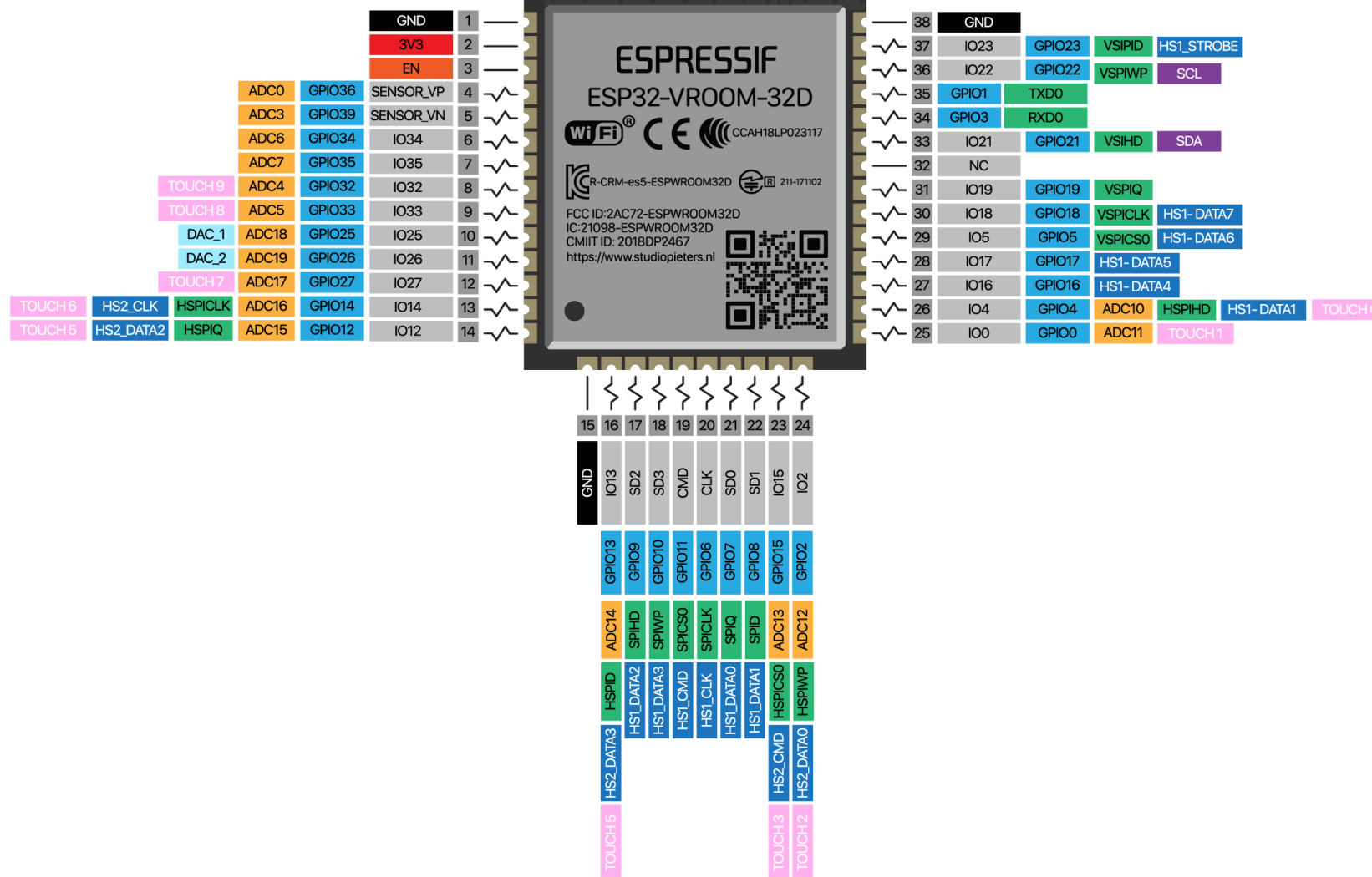
SWD via Tag
Connect







SCHEMATICS





LIBRERIAS

Librerías Congeladas de Altium

<https://techdocs.altium.com/display/ADOH/Download+Libraries>

Celestial Altium Library

<https://altiumlibrary.com/>

Octopart

<https://octopart.com/>

SnapEda

<https://www.snapeda.com/home/>

UltraLibrarian

<https://www.ultralibrarian.com/>

3dcontentcentral

<https://www.3dcontentcentral.es/>





<https://github.com/JuanRosadio98>



<https://twitter.com/JuanRV98>