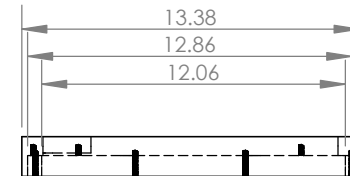
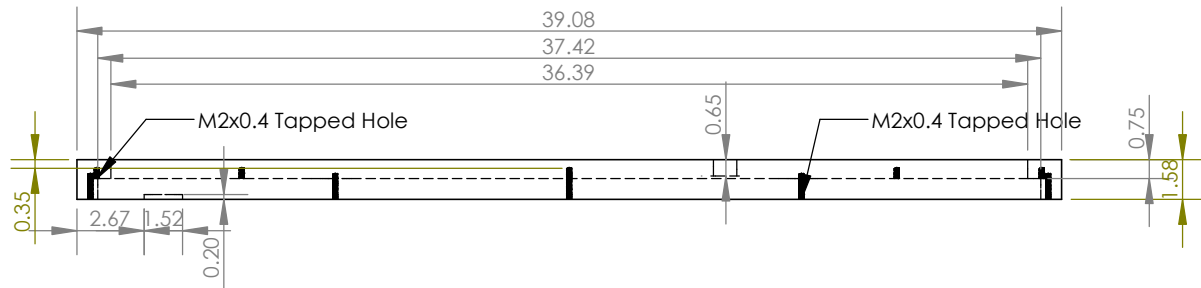
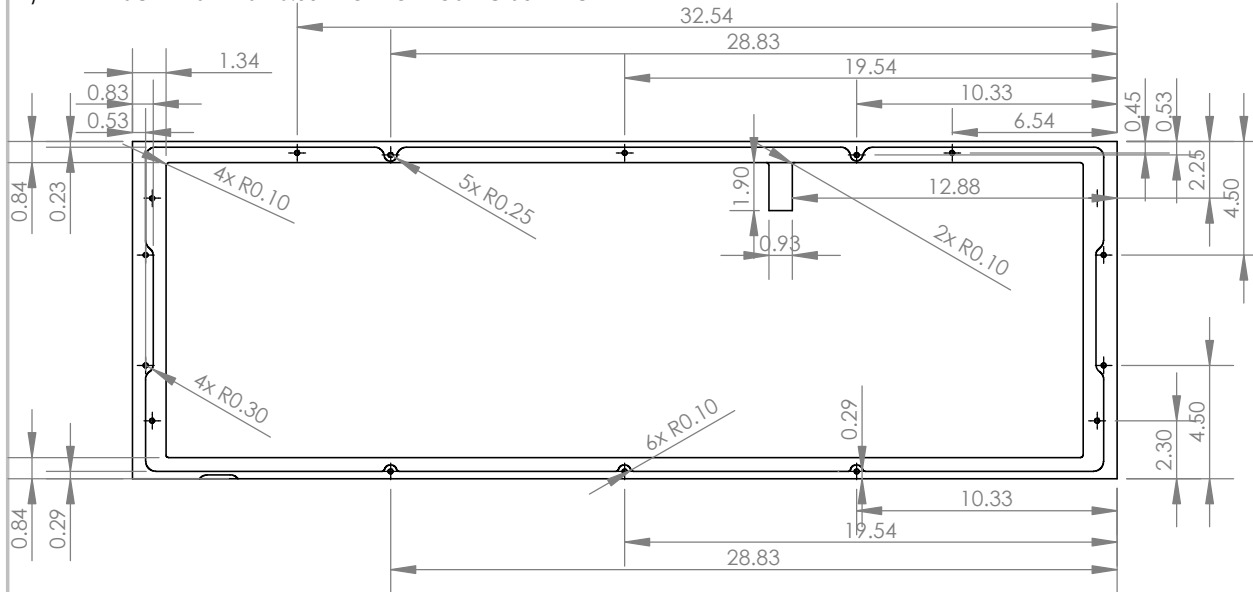


B

- 1) ALL UNITS IN CM
- 2) ALL FILLETS UNLESS OTHERWISE SPECIFIED R0.4
- 3) ALL HOLES SPEC'D FOR M2x0.4
- 4) ALL M2 SCREWS FINISH 0.35 FROM OPPOSING SURFACE



A

PROPRIETARY AND CONFIDENTIAL
THE INFORMATION CONTAINED IN THIS DRAWING IS THE SOLE PROPERTY OF <INSERT COMPANY NAME HERE>. ANY REPRODUCTION IN PART OR AS A WHOLE WITHOUT THE WRITTEN PERMISSION OF <INSERT COMPANY NAME HERE> IS PROHIBITED.

		UNLESS OTHERWISE SPECIFIED:
		DIMENSIONS ARE IN INCHES
		TOLERANCES:
		FRACTIONAL ±
		ANGULAR: MACH ± BEND ±
		TWO PLACE DECIMAL ±
		THREE PLACE DECIMAL ±
		INTERPRET GEOMETRIC TOLERANCING PER:
		MATERIAL
		FINISH
NEXT ASSY	USED ON	
APPLICATION		DO NOT SCALE DRAWING

	NAME	DATE
DRAWN		
CHECKED		
ENG APPR.		
MFG APPR.		
Q.A.		
COMMENTS:		

TITLE:		
SIZE	DWG. NO.	REV
A	TopPlate	
SCALE: 1:5	WEIGHT:	SHEET 1 OF 1

B

A