

Filter by City

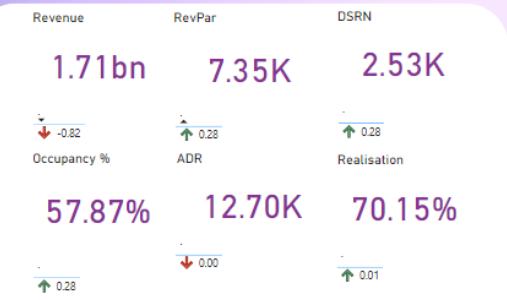
All

Filter by Room Type

All

May 22 Jun 22 Jul 22

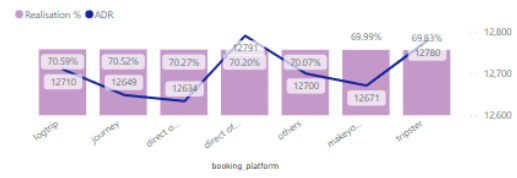
W 19 W 20 W 21 W 22 W 23 W 24 W 25 W 26 W 27 W 28 W 29 W 30 W 31



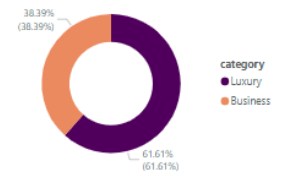
%values in the bottom are Week-on-Week change

| Day_type | RevPAR | Occupancy % | ADR | Realisation % |
|----------|----------|-------------|-----------|---------------|
| Weekday | 7,101.15 | 55.99% | 12,683.18 | 69.95% |
| Weekend | 7,971.63 | 62.64% | 12,725.49 | 70.59% |
| Total | 7,347.15 | 57.87% | 12,696.12 | 70.15% |

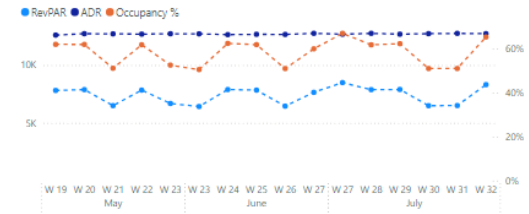
Realisation % and ADR by booking_platform



% Revenue by category



Trend By Key Metrics



Property by Key Metrics

| property_id | property_name | city | Revenue | Total Bookings | RevPAR | Occupancy % | ADR | DSRN | DBRN | DURN | Realisation % | Cancellation % | Average Rating |
|-------------|---------------|-----------|---------|----------------|--------|-------------|--------|-------|-------|-------|---------------|----------------|----------------|
| 16558 | Atliq Grands | Delhi | 36M | 3153 | 7,538 | 65.91% | 11,437 | 52 | 34 | 24 | 70.03% | 25.06% | 4.25 |
| 16559 | Atliq Exotica | Mumbai | 118M | 7338 | 10,640 | 65.92% | 16,142 | 121 | 80 | 56 | 70.37% | 24.61% | 4.32 |
| 16560 | Atliq City | Delhi | 55M | 4693 | 6,285 | 53.70% | 11,705 | 95 | 51 | 36 | 71.13% | 24.12% | 3.01 |
| 16561 | Atliq Blu | Delhi | 58M | 4418 | 8,626 | 65.78% | 13,113 | 73 | 48 | 34 | 69.87% | 25.51% | 4.28 |
| 16562 | Atliq Bay | Delhi | 56M | 4820 | 6,260 | 53.46% | 11,709 | 98 | 52 | 36 | 69.29% | 25.27% | 3.07 |
| 16563 | Atliq Palace | Delhi | 89M | 7147 | 8,281 | 66.40% | 12,472 | 117 | 78 | 54 | 69.99% | 25.26% | 4.27 |
| 17558 | Atliq Grands | Mumbai | 75M | 5036 | 7,964 | 53.67% | 14,839 | 102 | 55 | 38 | 69.92% | 25.66% | 3.05 |
| 17559 | Atliq Exotica | Mumbai | 94M | 6142 | 10,116 | 66.10% | 15,304 | 101 | 67 | 47 | 70.81% | 24.01% | 4.32 |
| 17560 | Atliq City | Mumbai | 88M | 6013 | 7,776 | 53.14% | 14,634 | 123 | 65 | 45 | 69.55% | 25.06% | 3.04 |
| 17561 | Atliq Blu | Mumbai | 74M | 5183 | 9,452 | 66.28% | 14,262 | 85 | 56 | 39 | 69.98% | 24.52% | 4.30 |
| 17562 | Atliq Bay | Mumbai | 52M | 3424 | 6,799 | 44.84% | 15,162 | 83 | 37 | 26 | 69.63% | 25.44% | 2.36 |
| 17563 | Atliq Palace | Mumbai | 102M | 6337 | 10,609 | 66.23% | 16,019 | 104 | 69 | 49 | 70.66% | 24.38% | 4.29 |
| 17564 | Atliq Seasons | Mumbai | 66M | 3982 | 7,410 | 44.62% | 16,606 | 97 | 43 | 31 | 70.59% | 24.79% | 2.29 |
| 18558 | Atliq Grands | Hyderabad | 46M | 4475 | 5,524 | 53.45% | 10,334 | 91 | 49 | 34 | 69.81% | 24.98% | 3.07 |
| 18559 | Atliq Exotica | Hyderabad | 48M | 5256 | 4,063 | 44.63% | 9,103 | 128 | 57 | 40 | 70.61% | 24.35% | 2.33 |
| 18560 | Atliq City | Hyderabad | 61M | 6638 | 6,084 | 66.19% | 9,191 | 109 | 72 | 51 | 70.99% | 24.03% | 4.26 |
| 18561 | Atliq Blu | Hyderabad | 56M | 6458 | 5,693 | 65.60% | 8,678 | 107 | 70 | 49 | 70.46% | 24.17% | 4.25 |
| 18562 | Atliq Bay | Hyderabad | 69M | 7333 | 6,221 | 65.87% | 9,444 | 121 | 80 | 56 | 70.18% | 24.70% | 4.30 |
| 18563 | Atliq Palace | Hyderabad | 45M | 4728 | 5,025 | 52.98% | 9,484 | 97 | 51 | 36 | 69.63% | 25.95% | 3.07 |
| Total | | | 1709M | 134590 | 7,347 | 57.87% | 12,696 | 2,528 | 1,463 | 1,026 | 70.15% | 24.83% | 3.62 |

