



28%

of the transactions
come from NSW

Individuals who aged
78 has
the highest card balance

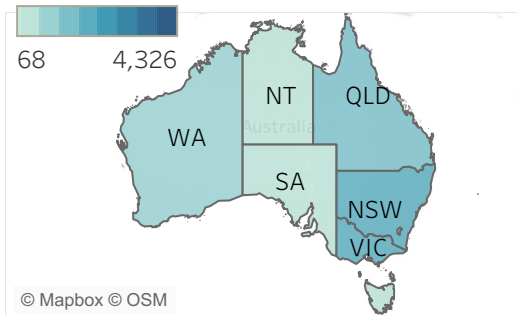
Individuals prefer using
Debit Cards
over credit cards

Friday
has the highest no.
transaction on average

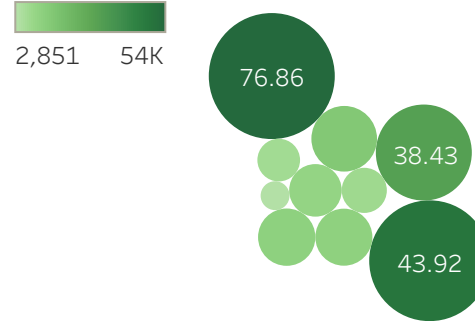
\$507,581
were spent on
Monday on average

Overview of Credit and Debit Cards Usage in Austral..

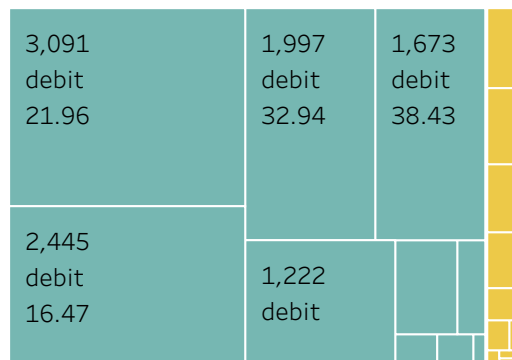
Number of Transaction



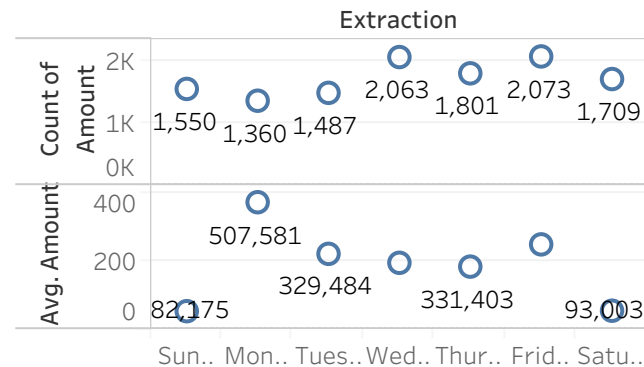
Average Bank Balance by Age Group



Credit and Debit Cards Usage by Age Group



Credit and Debit Cards Usage by Weekdays





28%

of the merchant transactions came from VIC

Users tend to

Present their card at checkout

Individuals tend to use

Debit Cards for merchant payments

September

has the highest transfer amount

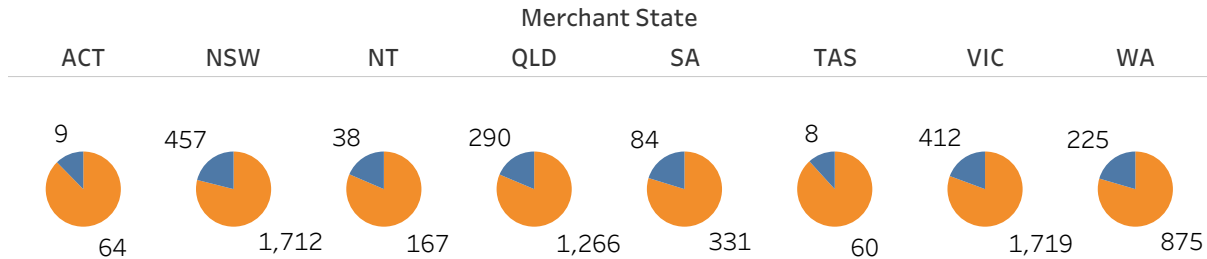
Average amount

spent in **ACT** is higher than other States

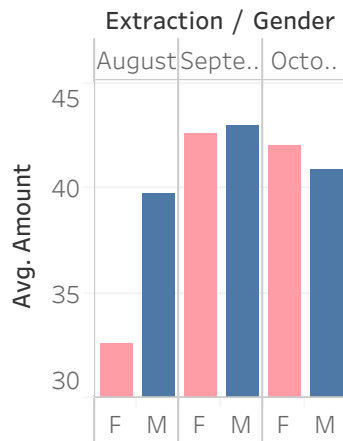
Retirees spent the least in merchants

Credit and Debit Cards Usage (with merchant)

Number of Card Present Transactions



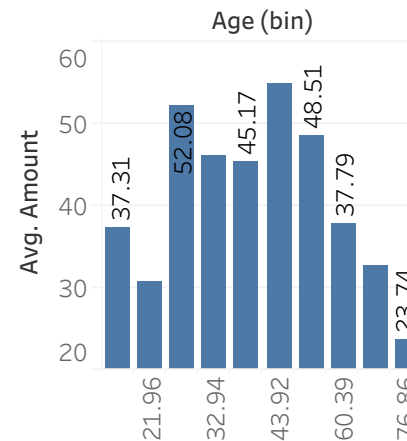
Average Amount Spent by Gender and Month



Average Spending in All States and Territory



Average Amount Spent for Each Age Group





2,600 of individuals
used debit card for
making payment

Credit cards
often been used
to pay salary

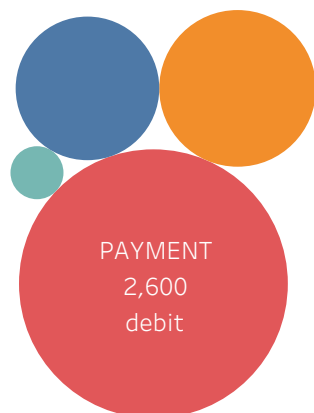
The **Largest**
amount of transfer comes
from Salary payment

Young people
tend to use cards for
bank-related payments

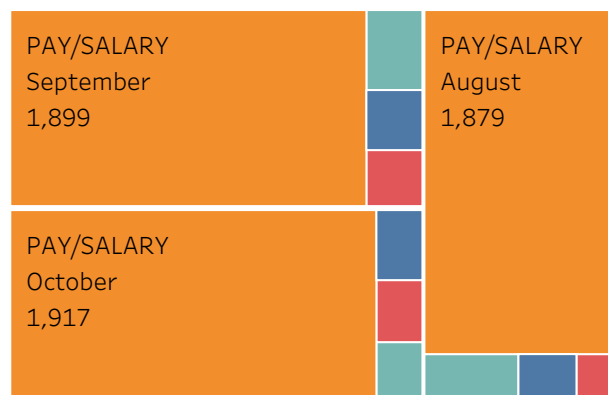
The number of transfers
and total amount transfer
peaks in **October**

Credit and Debit Cards Usage (with bank)

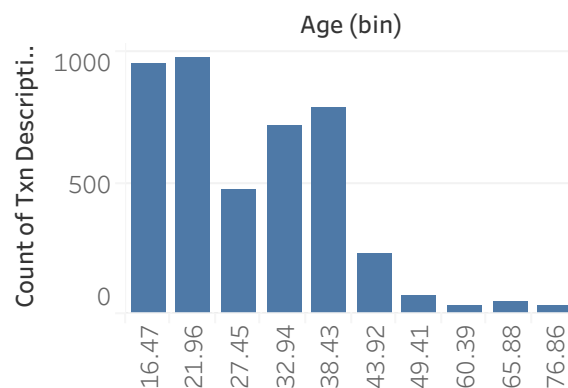
Number of Bank-Related Transfer



Total amount Transferred



Number of Bank-Related Transfer by Age Group



Total Amount transferred and Number of Transfers

