

Sales Report



118,73 Mi

Total de Vendas

1,13 Mi

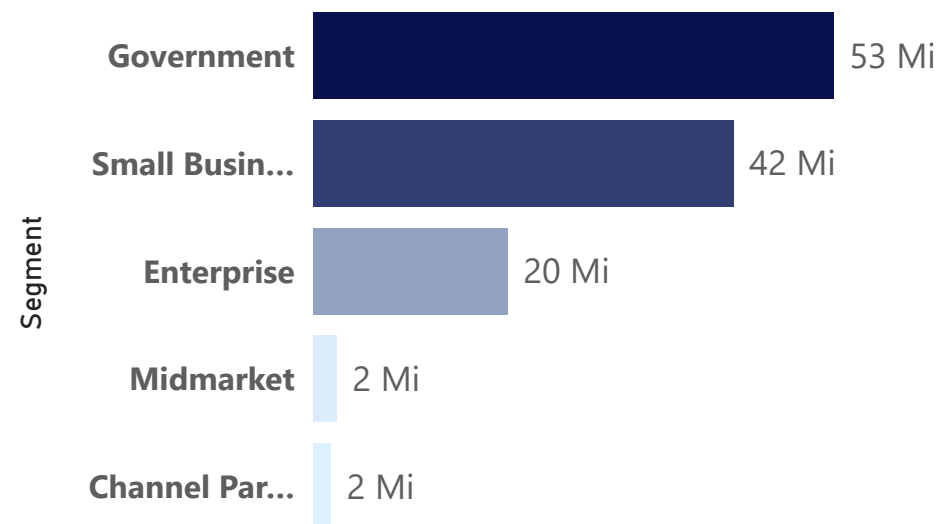
Unidades Vendidas

Visão Segmento

Visão Produto

Sales x Segment

Soma de Sales 1,80 Mi 52,50 Mi



Soma de Sales

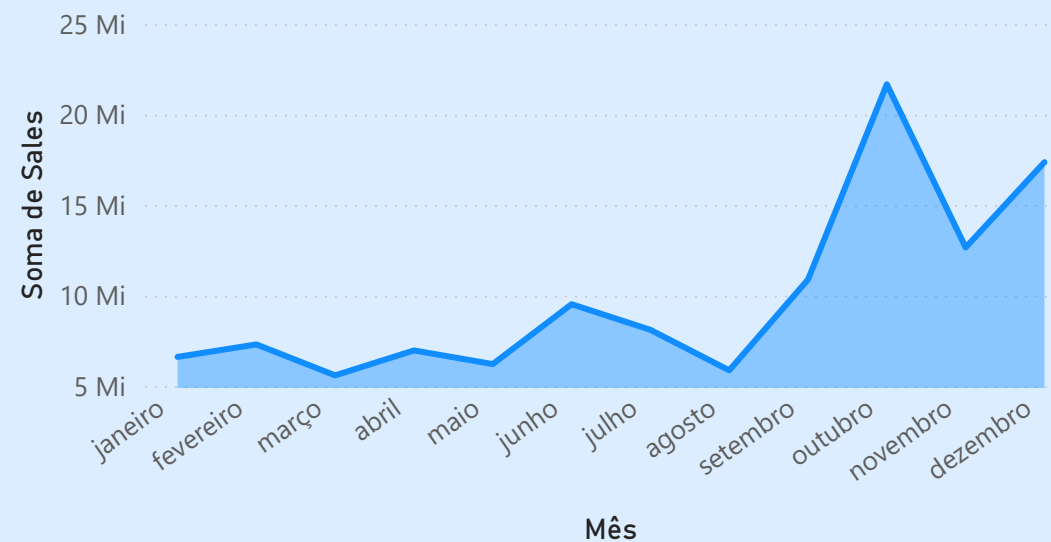
Selecione a

01/09/2013

01/12/2014



Vendas por Período



Trimestre	2013	2014	Total
<input type="checkbox"/> Trim 1		19.492.152,94	19.492.152,94
<input type="checkbox"/> Trim 2		22.693.879,95	22.693.879,95
<input type="checkbox"/> Trim 3	4.484.000,03	20.366.239,84	24.850.239,87
<input type="checkbox"/> Trim 4	21.931.255,48	29.758.822,02	51.690.077,50
Total	26.415.255,51	92.311.094,75	118.726.350,26



Report de Lucro Detalhado

Sales

Profit

Report



2013

2014

Ano

2013

Country

Soma de Profit
13.015.237,75

2014
13.015.237,75

Soma de Profit por Segment

Government

Small Business

8,50 Mi

3,40 Mi

Channel Partners

1,03 Mi

Midma...

0,51 Mi

Soma de Profit por Trimestre

● Aumentar ● Diminuir ● Total

Soma de Profit

10 Mi

0 Mi

Trim 1

Trim 2

Trim 3

Trim 4

Total

Date Trimestre

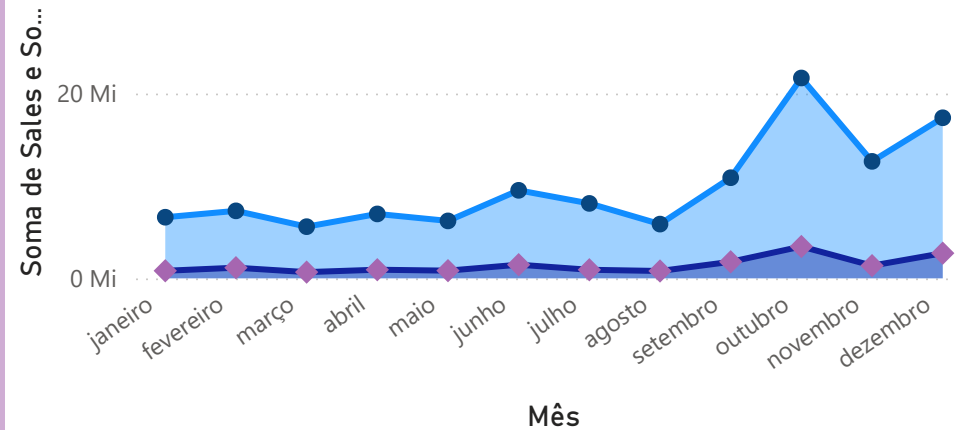


Report de Vendas Detalhado

[Home Page](#)[Sales](#)[Profit](#)[Report](#)

Vendas por Período

● Soma de Sales ◆ Soma de Profit



Trimestre	2013	2014	Total
Trim 4	3.114.861,48	4.412.352,02	7.527.213,
Trim 3	763.603,03	2.738.064,34	3.501.667,
Trim 2		3.232.378,45	3.232.378,
Trim 1		2.632.442,94	2.632.442,
Total	3.878.464,51	13.015.237,75	16.893.702,

Vendas e Gross x Período

● Soma de Sales ● Soma de Gross Sales

