



ORIGINAL




LOGISTIC SOLUTIONS

REDISEÑO



ALINEACIÓN



# COLORES



C: 69,22 R: 45 #2D2D2D  
M: 62,88 G: 45  
Y: 61,85 B: 45  
K: 56,57



C: 70,59 R: 38 #26A9E0  
M: 15,98 G: 169  
Y: 0 B: 224  
K: 0



C: 36,61 R: 155 #9BD1E8  
M: 4,42 G: 209  
Y: 4,15 B: 232  
K: 0



C: 72,99 R: 41 #29BB89  
M: 0 G: 187  
Y: 62,94 B: 137  
K: 0



C: 1,94 R: 245 #F5AF74  
M: 35,74 G: 175  
Y: 59,46 B: 116  
K: 0



C: 0 R: 255 #FF4848  
M: 86,09 G: 72  
Y: 69,57 B: 72  
K: 0