



PIZZA SALES REPORT

Jan/15-Dec/15

pizza category

Multiple selections

07-04-2015

21-11-2015

Home



best/worst sales

Busiest days and times

Sales Performance



379.61K

Total_revenue



23403

Total pizza sold



32.14

averageord



11810

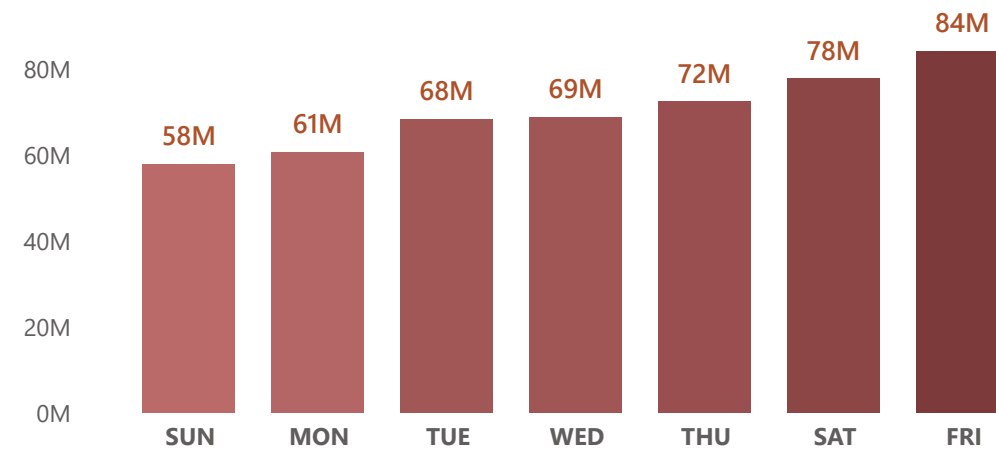
totalorders



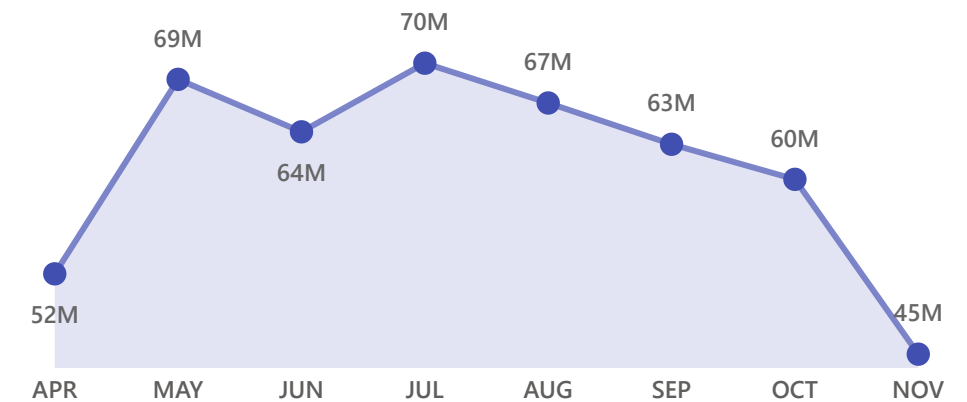
1.98

avgpizorder

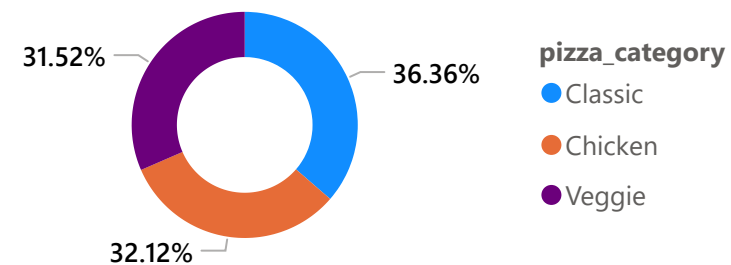
Sum of Total_orders by order day



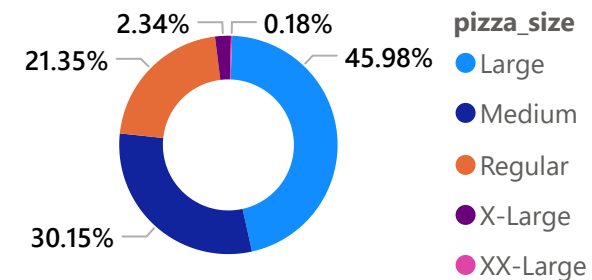
Monthly Trends for Total Orders



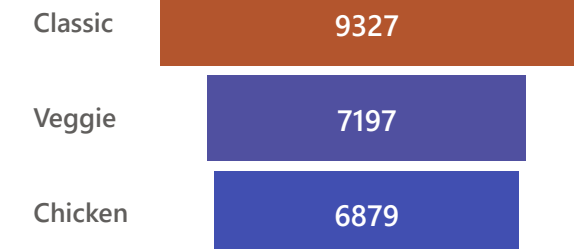
% of Sales by pizza_category



% of Sales by pizza_size



Total pizza sold by pizza_category





PIZZA SALES REPORT

Jan/15-Dec/15

pizza category

All

01-01-2015

31-12-2015



best/worst sales



Home



Busiest days and times

Sales Performance



817.86K

Total_revenue



49574

Total pizza sold



38.31

averageord



21350


totalorders



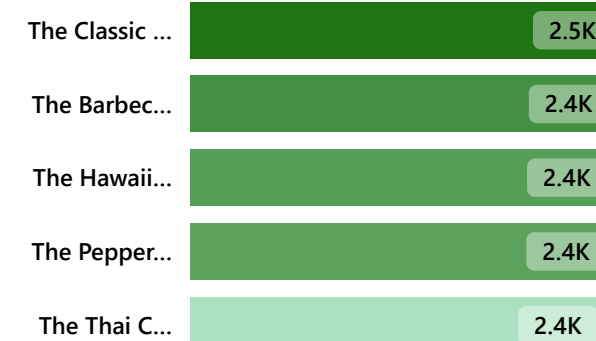
2.32

avgpizorder

Top 5 pizzas by revenue



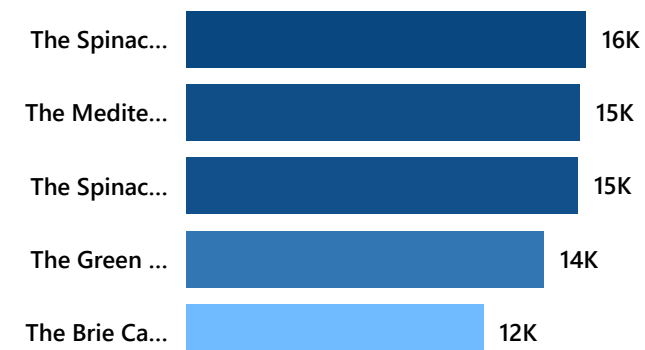
Top 5 pizzas by Quantity



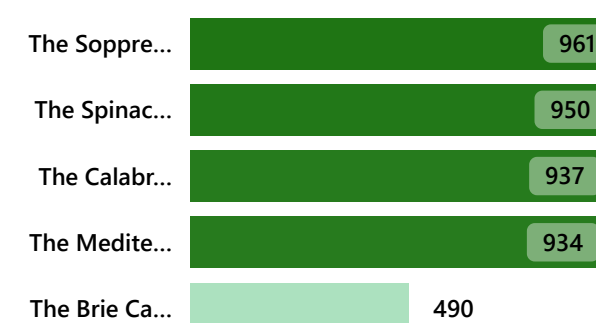
Top 5 pizzas by Totalorders



Bottom5 pizzas by revenue



Bottom5 pizzas by Quantity



Bottom 5 pizzas by Totalorders

