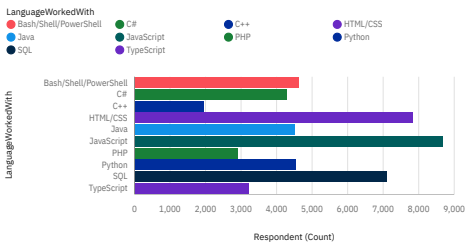
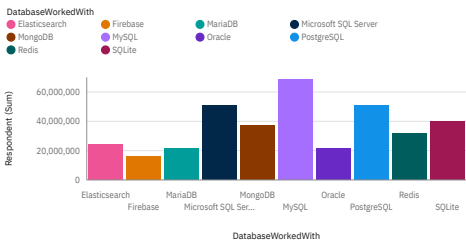


Current Technology Usage

Top 10 LanguageWorkedWith




1 Respondent by DatabaseWorkedWith colored by DatabaseWorkedWith

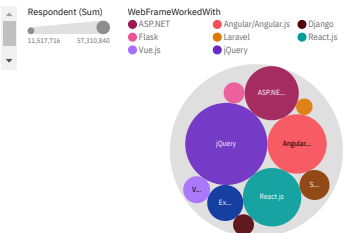


2

PlatformWorkedWith

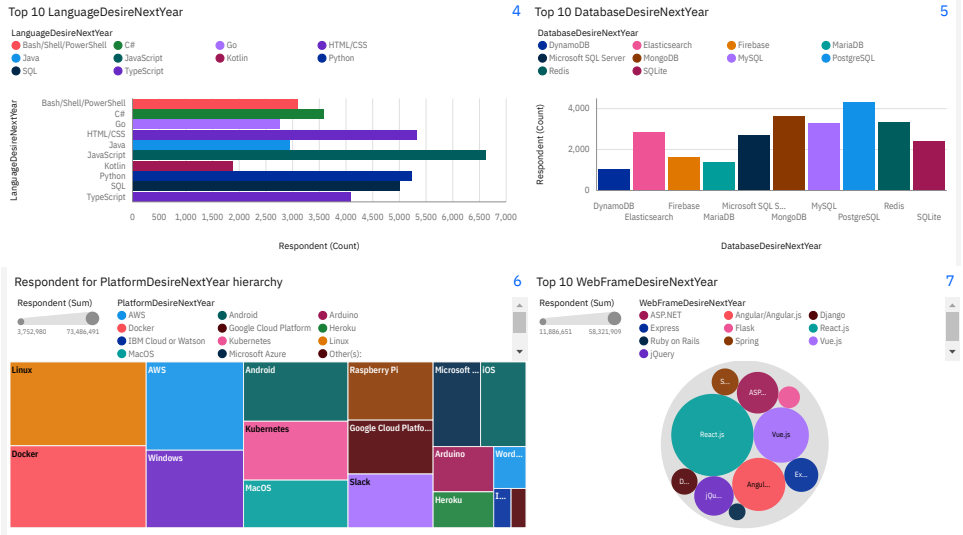


Top 10 WebFrameWorkedWith

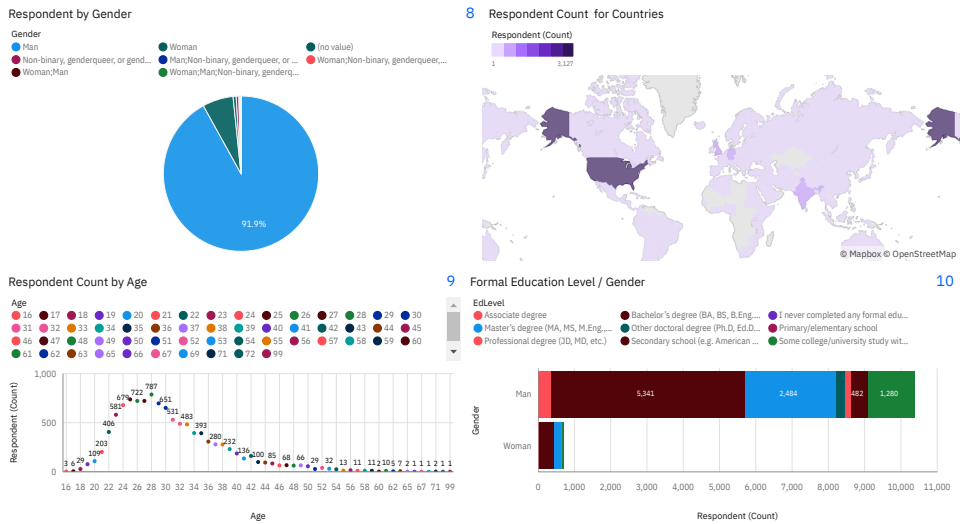


3

Future Technology Trend



Demographics



**Filter(s) applied to the visualization(s):**

**Widget 1**

LanguageWorkedWith Excludes: (no value)  
Respondent Top 10

**Widget 2**

DatabaseWorkedWith Excludes: (no value)  
Respondent Top 10

**Widget 3**

WebFrameWorkedWith Excludes: (no value)  
Respondent Top 10

**Widget 4**

LanguageDesireNextYear Excludes: (no value)  
Respondent Top 10

**Widget 5**

DatabaseDesireNextYear Excludes: (no value)  
Respondent Top 10

**Widget 6**

PlatformDesireNextYear Excludes: (no value)

**Widget 7**

WebFrameDesireNextYear Excludes: (no value)  
Respondent Top 10

**Widget 8**

Respondent Top 10

**Widget 9**

Age Excludes: (no value)

**Widget 10**

EdLevel Excludes: (no value)  
Gender Includes: Woman, Man