



Good Cabs

Goodcabs, a cab service company established two years ago, has gained a strong foothold in the Indian market by focusing on tier-2 cities. Unlike other cab service providers, Goodcabs is committed to supporting local drivers, helping them make a sustainable living in their hometowns while ensuring excellent service to passengers. With operations in ten tier-2 cities across India, Goodcabs has set ambitious performance targets for 2024 to drive growth and improve passenger satisfaction.



Trip Analysis



**Revenue
Analysis**



**Passengers
Analysis**



**Target
Analysis**

Total Trips

426K

Total Revenue

108M

Total Distance (KM)

8146.3K

Total Passengers

238.3K

Month

All

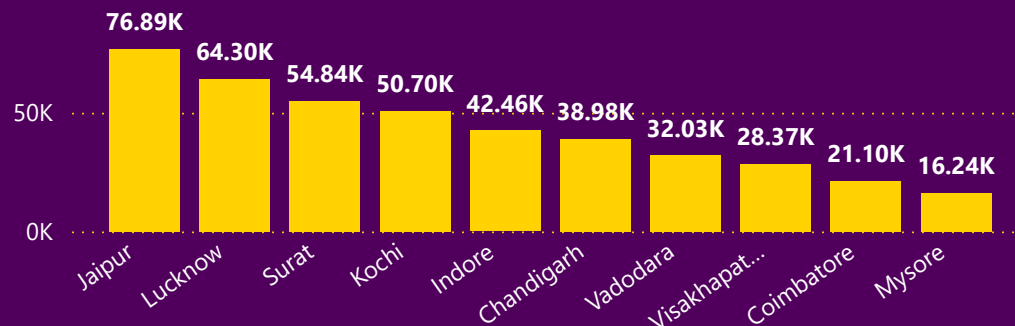
Cities

All

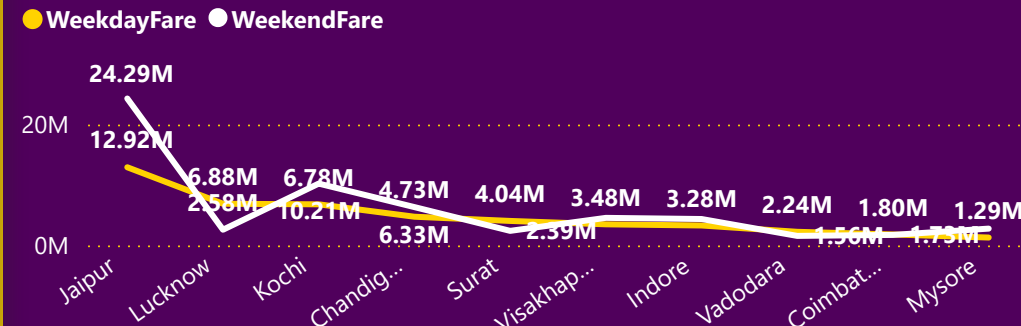
City

Month

Total Trips by City

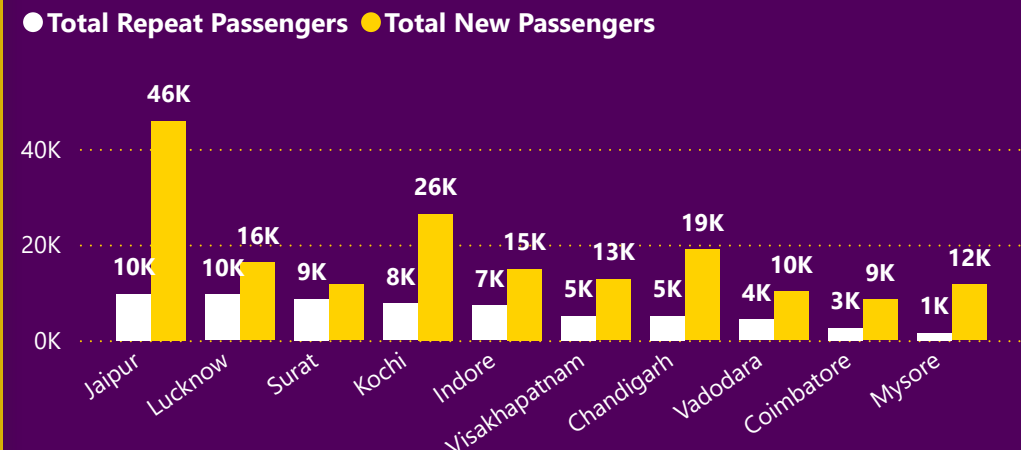


Weekend vs Weekdays Revenue



City	Avg Fare Per trip	Avg Distance Per Trip	Avg Fare Per KM
Jaipur	₹483.92	30.02	₹16.12
Mysore	₹249.71	16.50	₹15.14
Kochi	₹335.25	24.07	₹13.93
Visakhapatnam	₹282.67	22.55	₹12.53
Chandigarh	₹283.69	23.52	₹12.06
Lucknow	₹147.18	12.51	₹11.76
Coimbatore	₹166.98	14.98	₹11.15
Indore	₹179.84	16.50	₹10.90
Surat	₹117.27	11.00	₹10.66
Vadodara	₹118.57	11.52	₹10.29
Total	₹254.02	19.13	₹13.28

New vs Repeat Passengers by City



Good Cabs



Total Revenue

108M

Avg Fare Per Trip

₹254.0

Avg Fare Per KM

₹13.3

Avg Dist Per Trip
(KM)

19.1

WeekType



Weekday



Weekend

Month

All

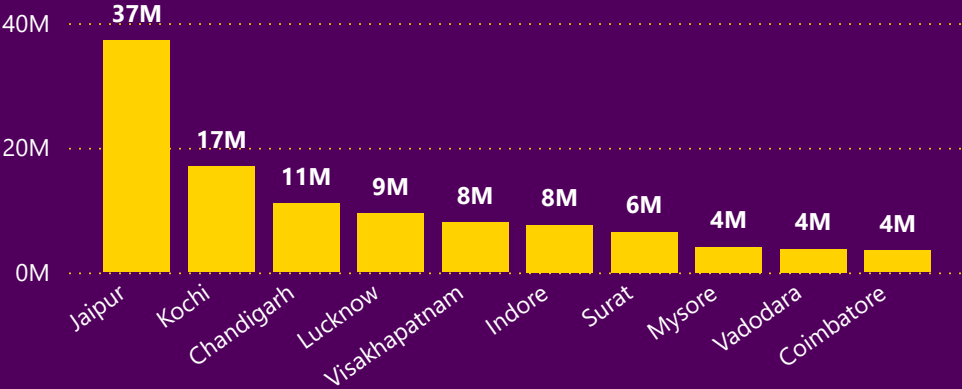


Cities

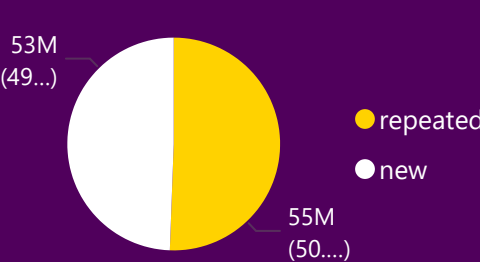
All



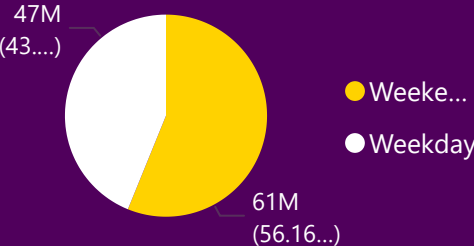
Total Fare Per City



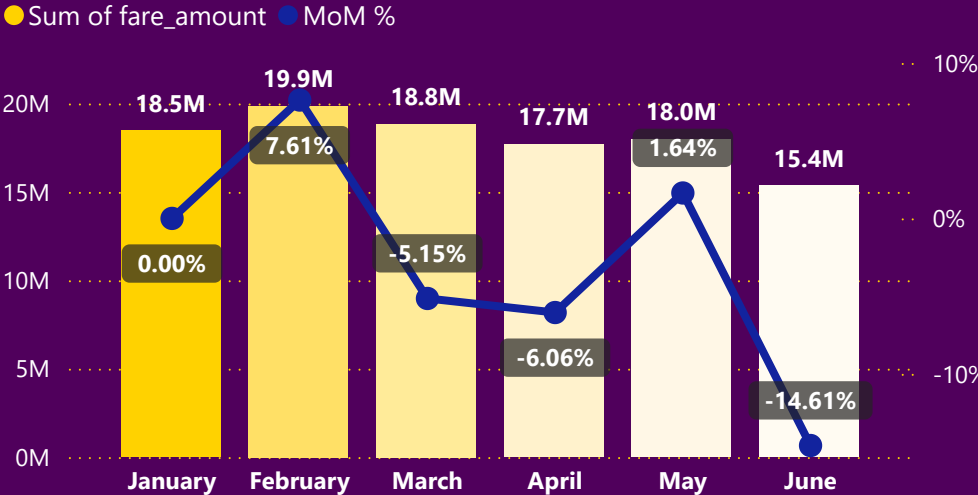
Total Revenue by Passengers Type



Total Revenue by WeekType



Growth Revenue % by Month



city_name	Total Trips	Trip contribution %	Revenue contribution %
Jaipur	76888	18.05%	34.39%
Lucknow	64299	15.10%	8.75%
Surat	54843	12.88%	5.94%
Kochi	50702	11.90%	15.71%
Indore	42456	9.97%	7.06%
Chandigarh	38981	9.15%	10.22%
Vadodara	32026	7.52%	3.51%
Visakhapatnam	28366	6.66%	7.41%
Coimbatore	21104	4.96%	3.26%
Mysore	16238	3.81%	3.75%



Good Cabs





Total Revenue

238K

RRP%

25.73%

Average Passengers Rating



Avg Driver Rating



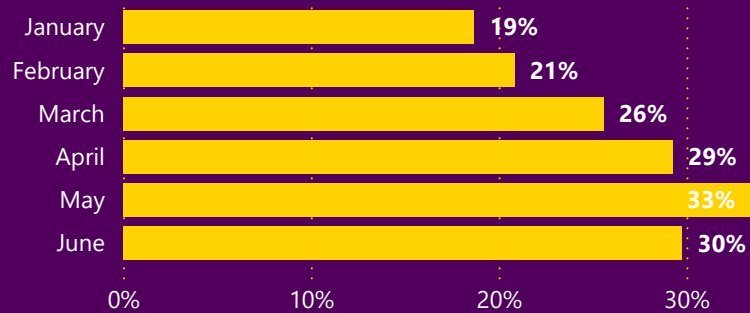
Cities

All

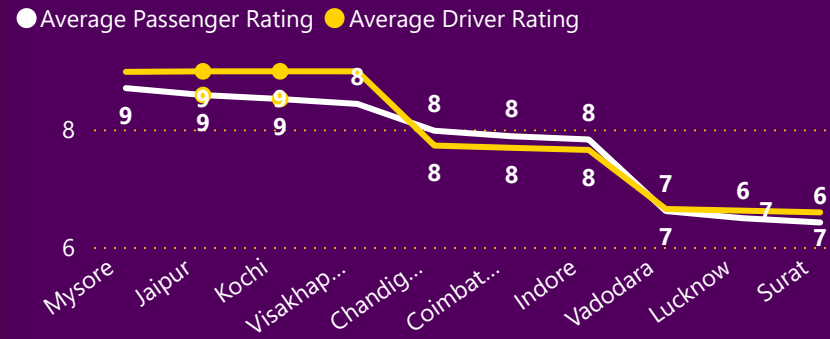
Month

All

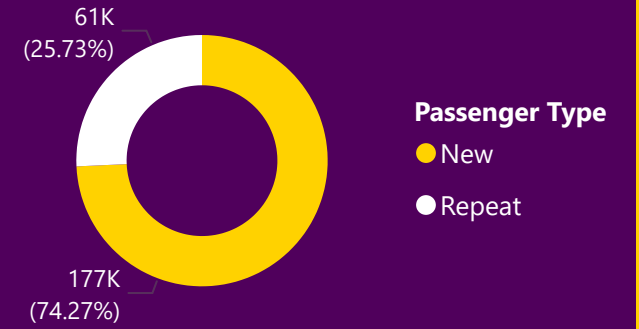
RRP% by Month



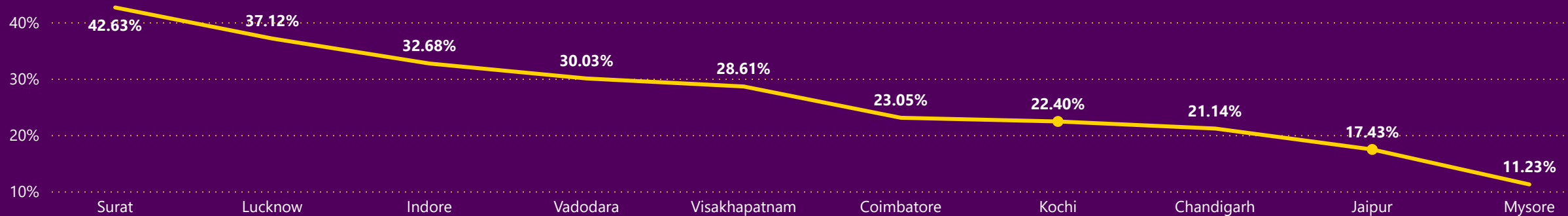
Avg Passenger & Driver Rating by City



Total Passengers by Passenger Type


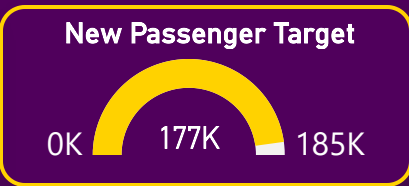


RRP% by City



Good Cabs





WeekType

☐ Weekday

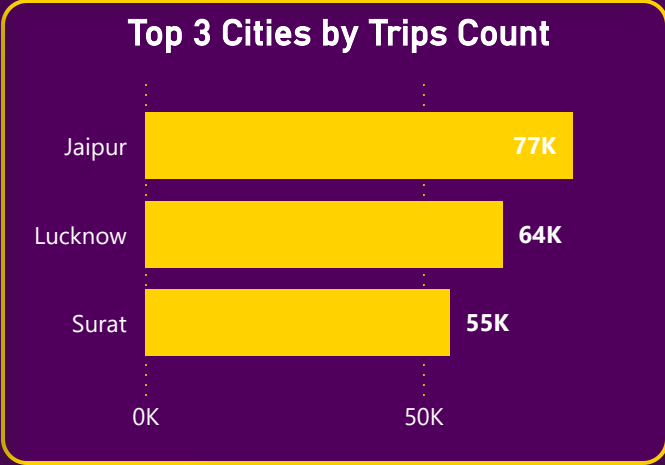
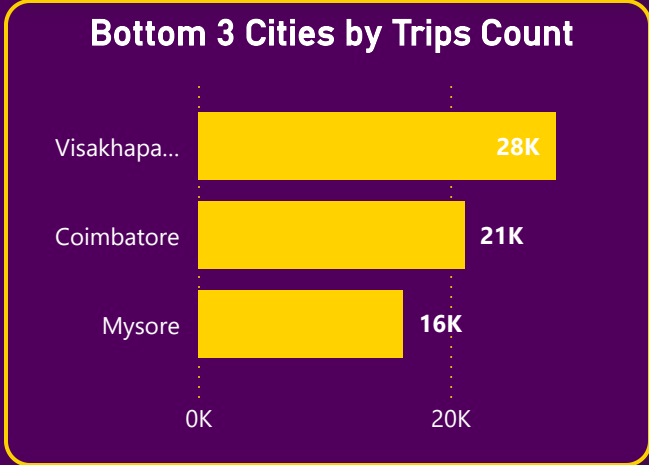
☐ Weekend

Cities

All

Month

All



City	Avg Passenger Rating	Target Passenger Rating	Performance Gap %	Trip_Status Rating
Chandigarh	7.98	8.00	-0.29%	
Coimbatore	7.88	8.25	-4.65%	
Indore	7.83	8.00	-2.19%	
Jaipur	8.58	8.25	3.89%	
Kochi	8.52	8.50	0.19%	
Lucknow	6.49	7.25	-11.72%	
Mysore	8.70	8.50	2.31%	
Surat	6.42	7.00	-9.08%	
Vadodara	6.61	7.50	-13.44%	
Visakhapatnam	8.43	8.50	-0.80%	

City	Average Fare Per trip	Average Distance Per Trip
Chandigarh	₹283.69	23.52
Coimbatore	₹166.98	14.98
Indore	₹179.84	16.50
Jaipur	₹483.92	30.02
Kochi	₹335.25	24.07
Lucknow	₹147.18	12.51
Mysore	₹249.71	16.50
Surat	₹117.27	11.00
Vadodara	₹118.57	11.52
Visakhapatnam	₹282.67	22.55

city_name	Total Trips	Target Trips	Performance Trip Gap	Trip Target Status	New Passengers	Target New Passengers	Performance Gap %	Target Status
Jaipur	76.89K	67.50K	12.21%		45856	54000	-17.76%	
Kochi	50.70K	49.50K	2.37%		26416	27000	-2.21%	
Chandigarh	38.98K	39.00K	-0.05%		18908	21000	-11.06%	
Lucknow	64.30K	72.00K	-11.98%		16260	15600	4.06%	
Indore	42.46K	43.50K	-2.46%		14863	14100	5.13%	
Visakhapatnam	28.37K	28.50K	-0.47%		12747	13500	-5.91%	
Mysore	16.24K	13.50K	16.86%		11681	12000	-2.73%	
Surat	54.84K	57.00K	-3.93%		11626	10500	9.69%	
Vadodara	32.03K	37.50K	-17.09%		10127	9900	2.24%	
Coimbatore	21.10K	21.00K	0.49%		8514	7500	11.91%	