

Dhaka Stoke Exchange Dashboard

Number of
Company

410

Number of
Sector

21

Year

All

Month

All

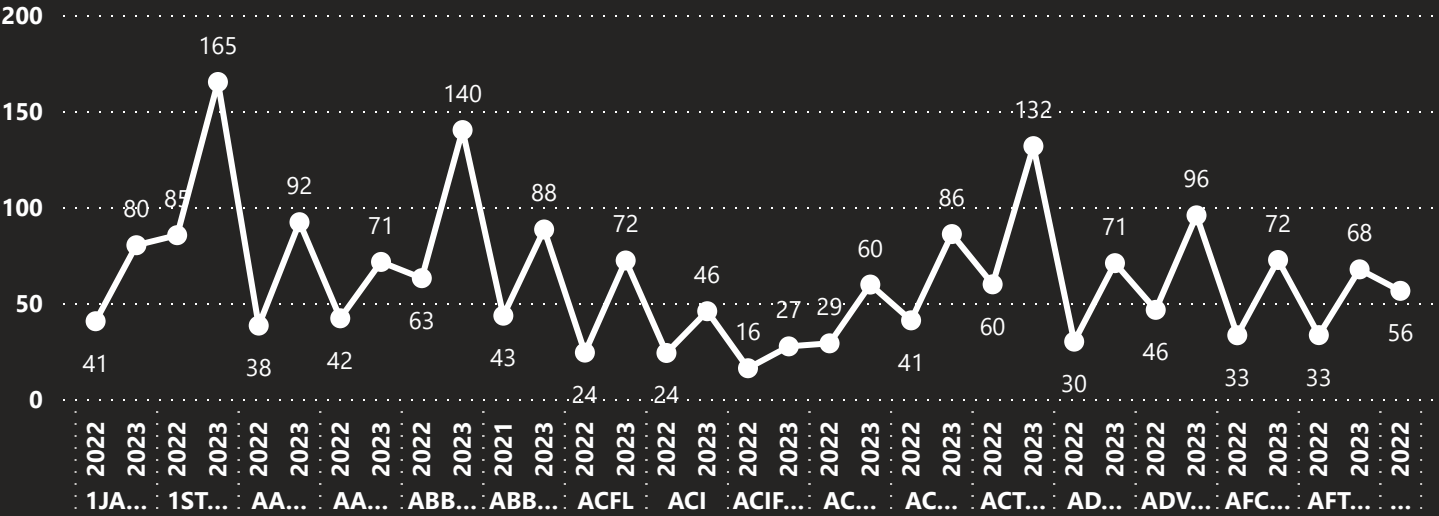
Sector

All

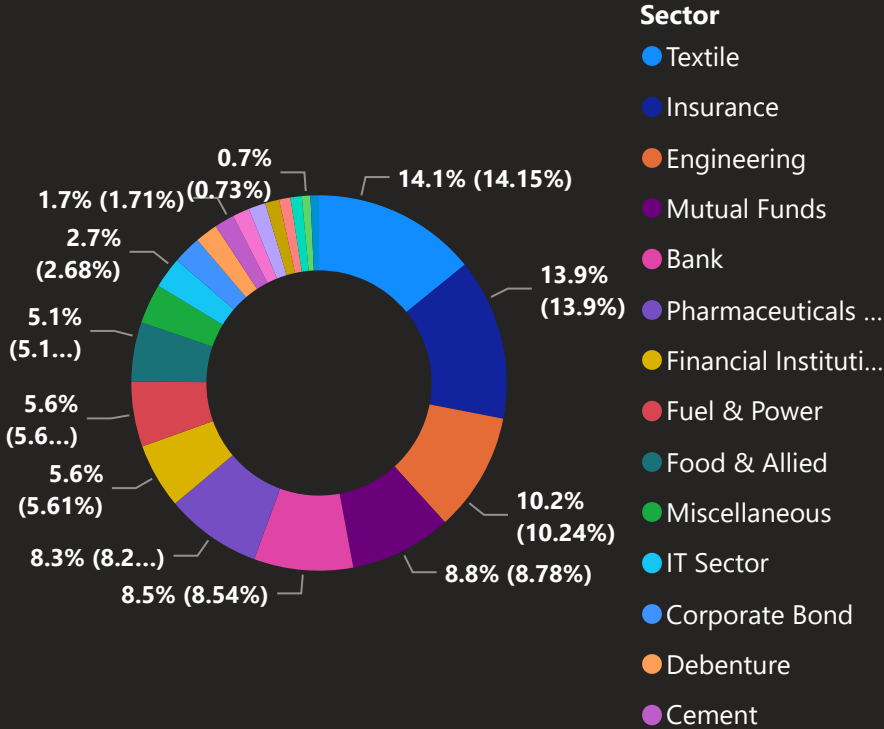
Company Name

All

Sum of Public by Trading Code and Year




Percentage of Sector



Year	Publication Title	Number of Publications
2001	Ara...	0
2001	Ban...	0
2001	Ban...	0
2001	BD ...	0
2001	Bexi...	0
2001	Bexi...	0
2001	Bexi...	0
2001	Bexi...	0
2001	C & ...	30
2001	Eme...	30
2001	Jute...	40
2001	C & ...	43
2001	Delt...	19
2001	Pao...	30
2001	App...	21
2001	Delt...	42
2001	Ima...	32
2001	APS...	0
2001	Ban...	31
2001	IBLL...	7
2001	Pro...	39
2001	Ring...	0
2001	Shur...	10
2001	Utta...	48
2001	AIBL...	0
2001	Ban...	35
2001	Bexi...	0
2001	Fam...	4
2001	Fare...	42
2001	Fare...	31
2001	IBLL...	0
2001	Inte...	4
2001	Inte...	42
2001	Key...	46
2001	Libr...	34
2001	Mira...	30
2001	Nort...	15
2001	Nur...	31
2001	Prim...	59
2001	Pub...	0
2001	SJIB...	0
2001	Wes...	30
2001	AB ...	32

Year	Ara...	Ban...	Ban...	BD ...	Bexi...	Bexi...	Bexi...	Bexi...	C & ...	Eme...	Jute...	C & ...	Delt...	Peo...	App...	Delt...	Ima...	APS...	Ban...	IBBL...	Pro...	Ring...	Shur...	Uta...	AIBL...	Ban...	Bexi...	Fam...	Fare...	Fare...	IBBL...	Inte...	Inte...	Key...	Libr...	Mira...	Nort...	Nur...	Prim...	Pub...	SJIB...	Wes...	AB ...
2001	0	0	0	0	0	0	0	0	15	8	24	30	14	11	24	23	9	0	3	79	19	0	23	35	0	48	0	18	12	41	0	9	29	9	6	0	0	17	12	0	0	17	23
2016	0	0	0	0	0	0	0	0	15	8	24	30	14	11	24	23	9	0	3	79	19	0	23	35	0	48	0	18	12	41	0	9	29	9	6	0	0	17	12	0	0	17	23
2017	0	0	0	0	0	0	0	0	15	8	24	30	14	11	24	23	9	0	3	79	19	0	23	35	0	48	0	18	12	41	0	9	29	9	6	0	0	17	12	0	0	17	23
2018	0	0	0	0	0	0	0	0	15	8	24	30	14	11	24	23	9	0	3	79	19	0	23	35	0	48	0	18	12	41	0	9	29	9	6	0	0	17	12	0	0	17	23
2019	0	0	0	0	0	0	0	0	15	8	24	30	14	11	24	23	9	0	3	79	19	0	23	35	0	48	0	18	12	41	0	9	29	9	6	0	0	17	12	0	0	17	23
2020	0	0	0	0	0	0	0	0	15	8	24	30	14	11	24	23	9	0	3	79	19	0	23	35	0	48	0	18	12	41	0	9	29	9	6	0	0	17	12	0	0	17	23



Dhaka Stoke Exchange Dashboard

Year

All

Month

All

Day

All

Sector

All

Company Name

All

Details Value

Company Name	Sector	Sum of Foreign	Sum of Govt	Sum of Institute	Sum of Public	Sum of Sponsor/Director
Bangladesh Services Ltd.	Travel & Leisure	0.57	299.04	0.00	0.39	0.00
Sea Pearl Beach Resort & Spa Limited	Travel & Leisure	0.00	0.00	77.79	81.72	140.49
The Peninsula Chittagong Limited	Travel & Leisure	0.45	0.00	38.76	111.12	149.67
Unique Hotel & Resorts PLC	Travel & Leisure	1.70	0.00	84.97	75.24	138.09
Al-Haj Textile Mills Limited	Textile	0.00	0.03	53.09	169.99	76.89
Alif Industries Limited	Textile	0.00	0.00	50.92	149.03	100.05
Alif Manufacturing Company Ltd.	Textile	0.00	0.00	16.41	192.21	91.38
Alltex Industries Ltd.	Textile	0.00	0.00	24.51	153.27	122.22
Aman Cotton Fibrous Limited	Textile	0.31	0.00	39.16	96.31	164.22
Anlimayarn Dyeing Ltd.	Textile	0.00	0.00	15.26	151.45	133.29
Total		1,038.43	3,414.50	23,065.03	45,367.28	45,112.83