

ADIDAS SALES ANALYSIS

Month

All

Year

Multiple s...



Total Revenue

\$120.2M

Total Profit

\$47.2M

Total Units Sold

2.5M

Average Price per...

\$48.5

Average Profit

39.30%

Region

All

State

All

Retailer

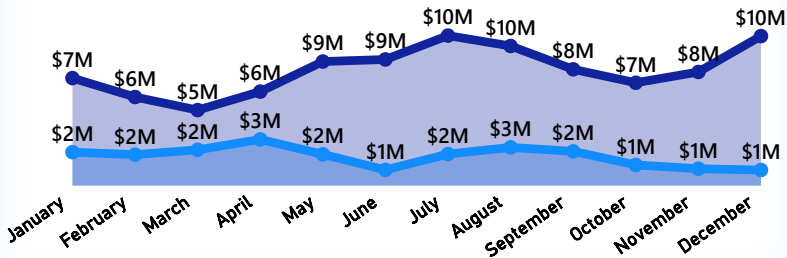
All

Sales Method

All

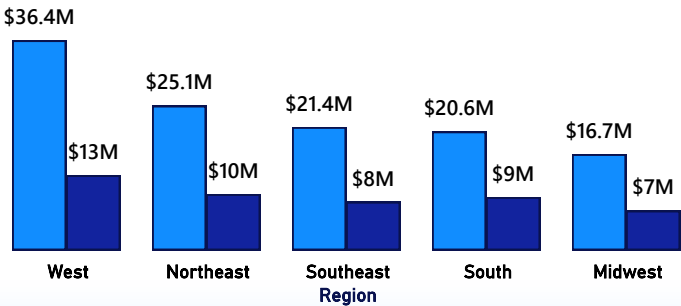
Total Sales by Month

Year ● 2020 ● 2021



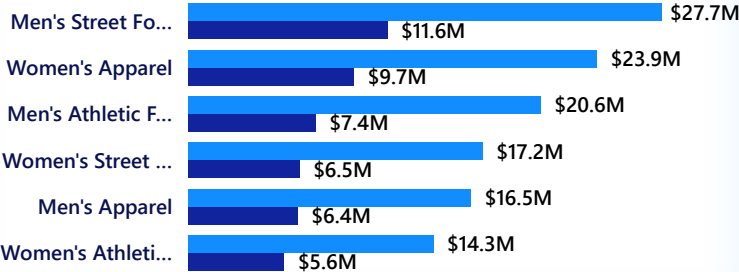
Total Sales and Total Profit by Region

● Sum of Total Sales ● Total Profit



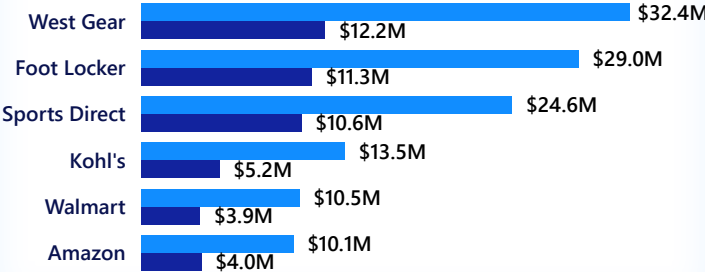
Total Sales and Total Profit by Product

● Total Revenue ● Total Profit



Total Sales and Total Profit by Retailer

● Total Revenue ● Total Profit



Total Sales by Sales Method

