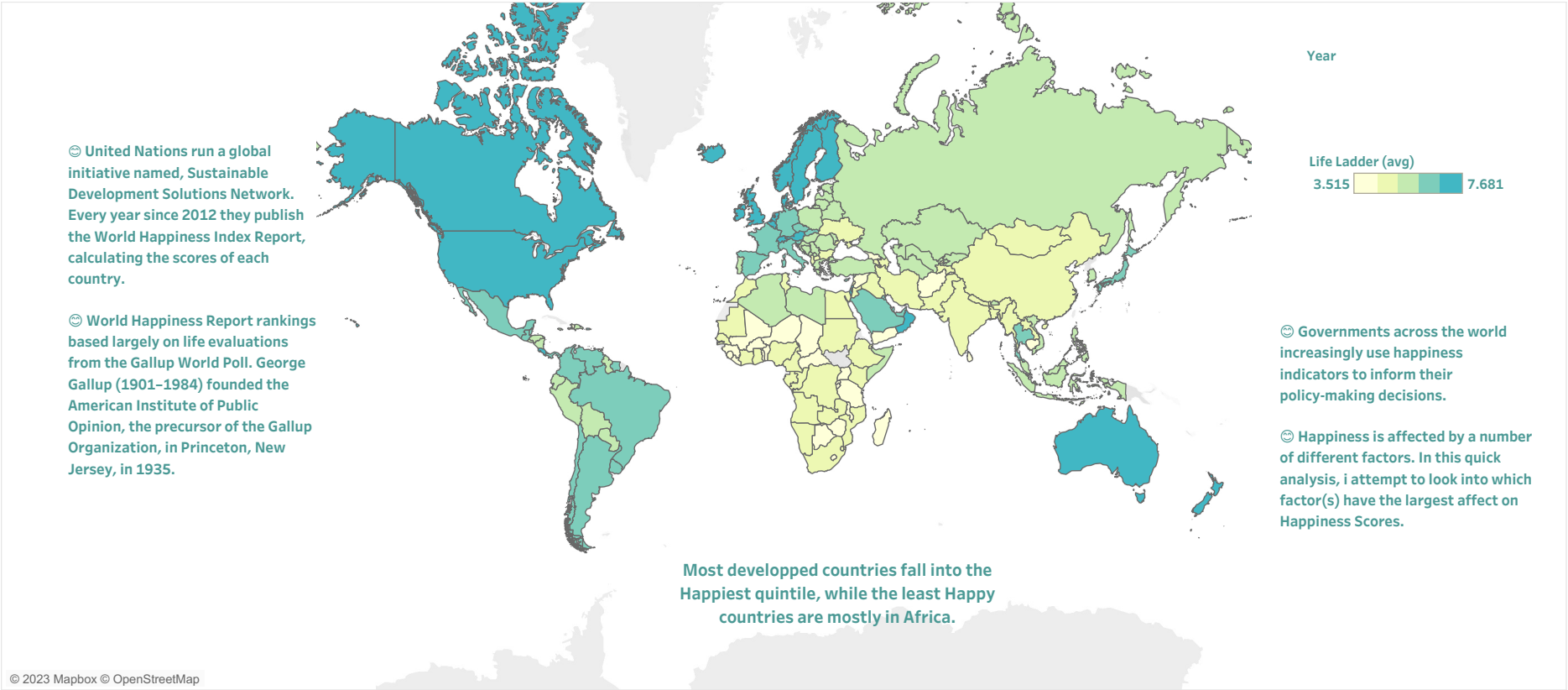


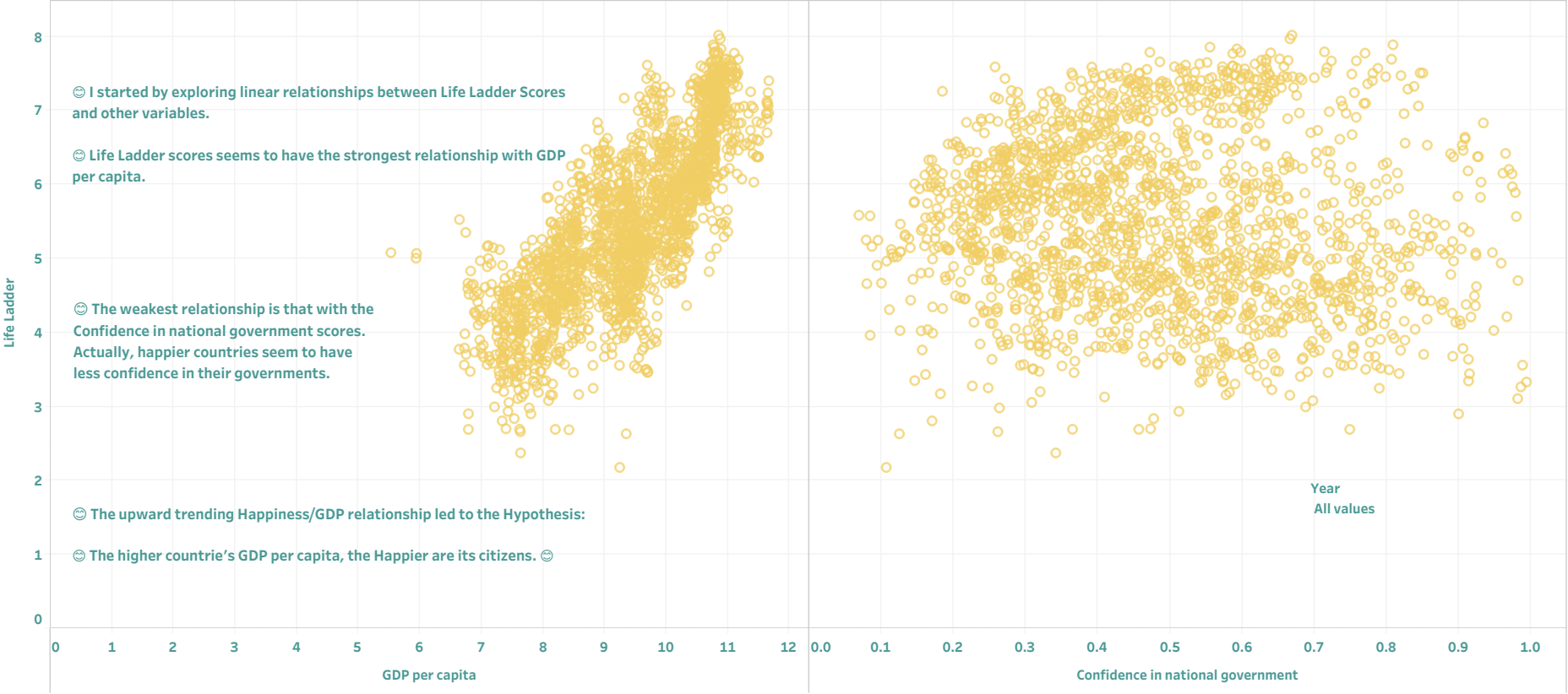
☺ Happiness Project	☺ Where do the Happiest people live?	☺ What Determines Happiness? (explorat..	☺ What Factors best predict Happiness? (li..	☺ (cluster analysis)	☺ Is the world getting Happier?	☺ Individual stories	☺ Conclusions and further Ideas...
---------------------	--------------------------------------	--	--	----------------------	---------------------------------	----------------------	------------------------------------



Life Ladder (☺ Happiness) Scores by Country (average for 2017-2021)



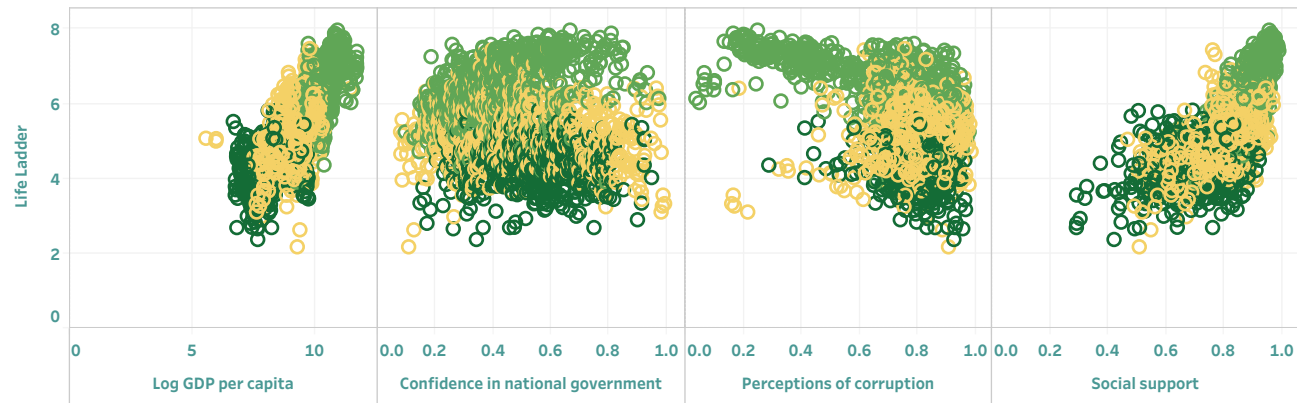
Life Ladder Score Relationship with GDP and Confidence in National Government Score



Life Ladder Score Relationship with GDP and Confidence in National Government Score



☺ Happiness Project	☺ Where do the Happiest people live?	☺ What Determines Happiness? (explorat..	☺ What Factors best predict Happiness? (li..	☺ (cluster analysis)	☺ Is the world getting Happier?	☺ Individual stories	☺ Conclusions and further Ideas...
---------------------	--------------------------------------	--	--	----------------------	---------------------------------	----------------------	------------------------------------



Summary

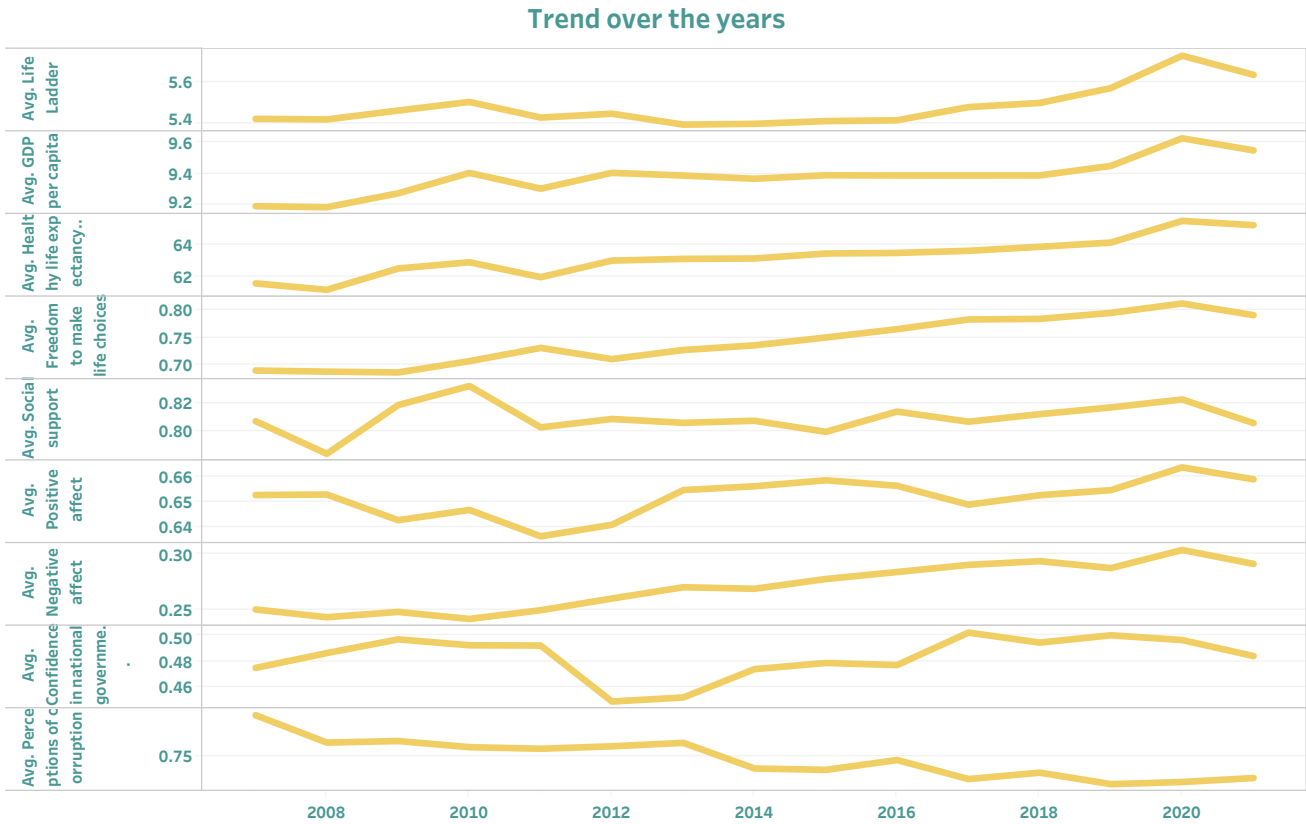


☺ In order to also try non-linear approach, cluster analysis was conducted.

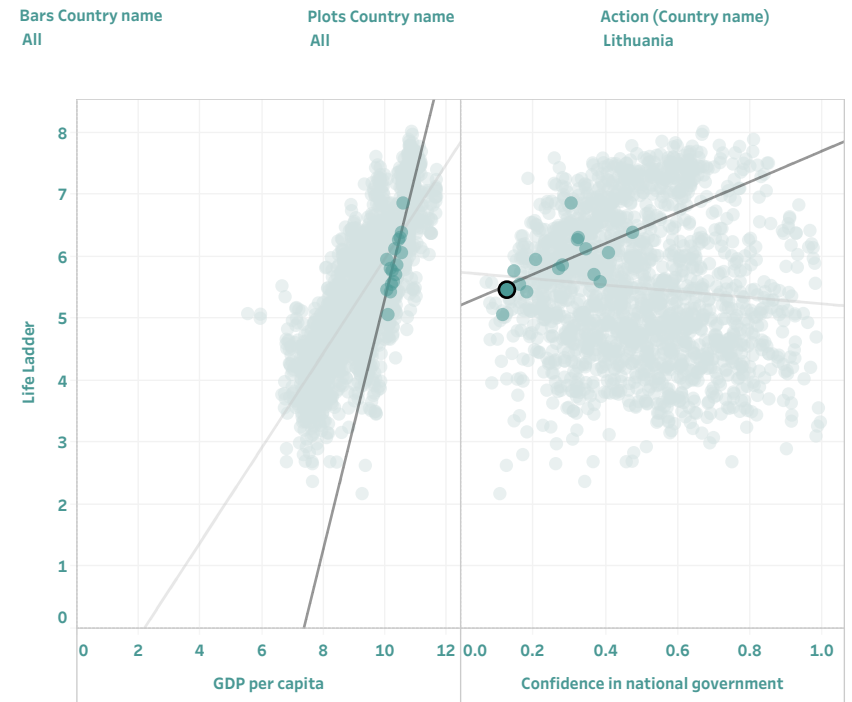
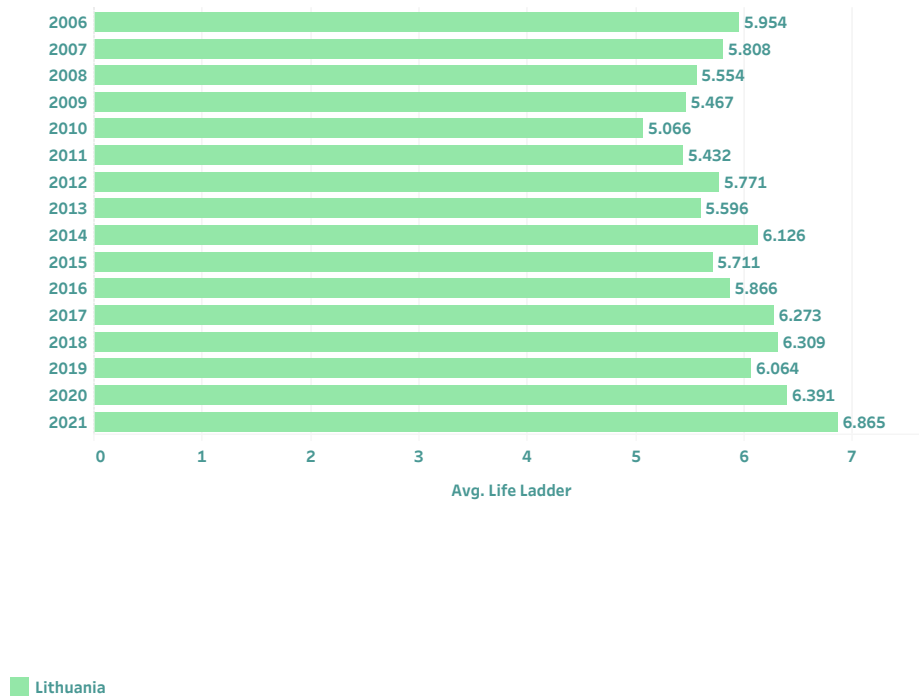
☺ It grouped the data into clusters to help in search for further insights.

☺ Observations that fell into light green cluster seems to be the best: Life Ladder scores are highest, GDP per capita higher, as are social support scores. Having said that, perceptio of corruption and confidence in national government seem to be all over the place for this cluster.

☺ On the opposite side (the worst) is dark green cluster. Life Ladder, GDP and social support scores are lower, perception of



😊 Worldwide, scores for most factors have been trending up over the years (or down, where it is expected, like perception of corruption).



While Happiness score is positively correlated with GDP and Confidence in national government for most countries, some relationships are a mixed bag and requires further digging (see Canada, India, Iran, Mongolia).

Annual numbers by country indicate that more countries around the world see increasing Happiness scores!

Those scores also tell unique stories: Greese's Happiness decline between 2008-2014 reflect sovereign debt crisis they fell into after 2008, Ukraine's scores dipped in 2014 after Russia's invasion of Crimea, Lebanon's crippling crisis drove already low Happiness scores to the ground...

☺ Happiness Project	☺ Where do the Happiest people live?	☺ What Determines Happiness? (explorat..	☺ What Factors best predict Happiness? (li..	☺ (cluster analysis)	☺ Is the world getting Happier?	☺ Individual stories	☺ Conclusions and further Ideas...
---------------------	--------------------------------------	--	--	----------------------	---------------------------------	----------------------	------------------------------------

Life Ladder, GDP and Confidence in National Government Scores Around the World

