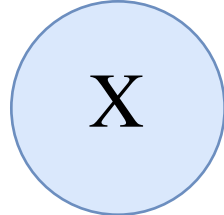
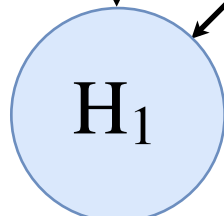


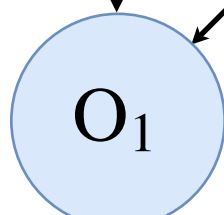
Input Data



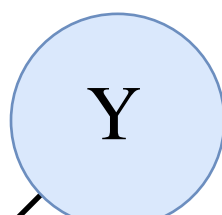
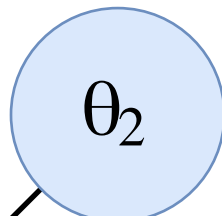
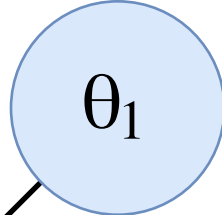
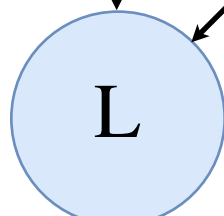
Hidden Layer



Output Layer



Loss Function



Weights

$$\frac{\partial H_1}{\partial \theta_1}$$

$$\frac{\partial O_1}{\partial H_1}$$

$$\frac{\partial L}{\partial O_1}$$

$$\frac{\partial O_1}{\partial \theta_2}$$

Labels

