



Retail Sales

Sales analysis

Age Groups

- ☒ Select all
- ☐ 1. Youth
- ☐ 2. Young Adults
- ☐ 3. Adults

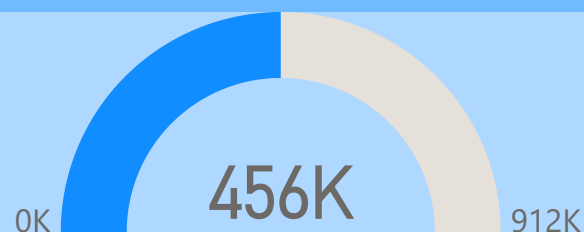
Spending classification

- ☐ 1. Low Spending
- ☐ 2. Medium Spen...
- ☐ 3. High Spending

Product Category

- ☐ Beauty
- ☐ Clothing
- ☐ Electronics

Revenue



Customers

1000

Date

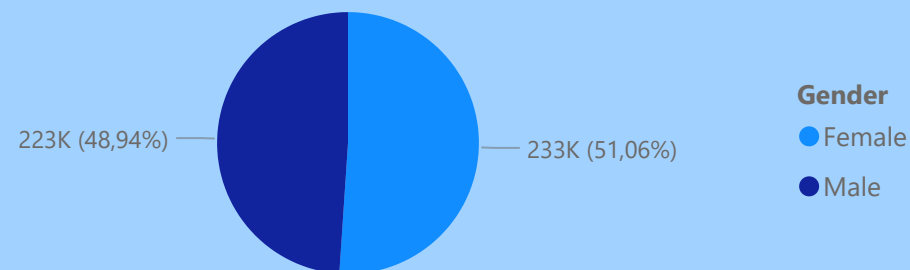
2023/01/01

2024/01/01

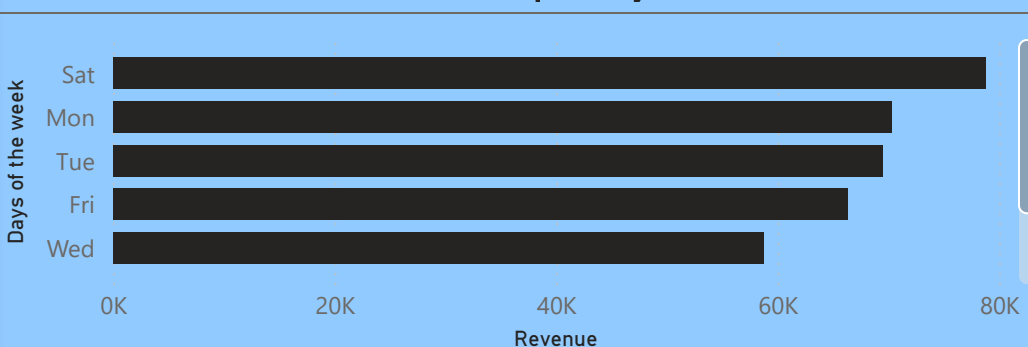
Revenue per Month



Revenue per Gender



Revenue per Day



Revenue by Gender and Age Groups

