

WEB TRAFFIC DASHBOARD

Revenue

\$145,350

72.7%

Select date range

Total users

6,242

Sessions

6,221

Engaged sessions

2,180

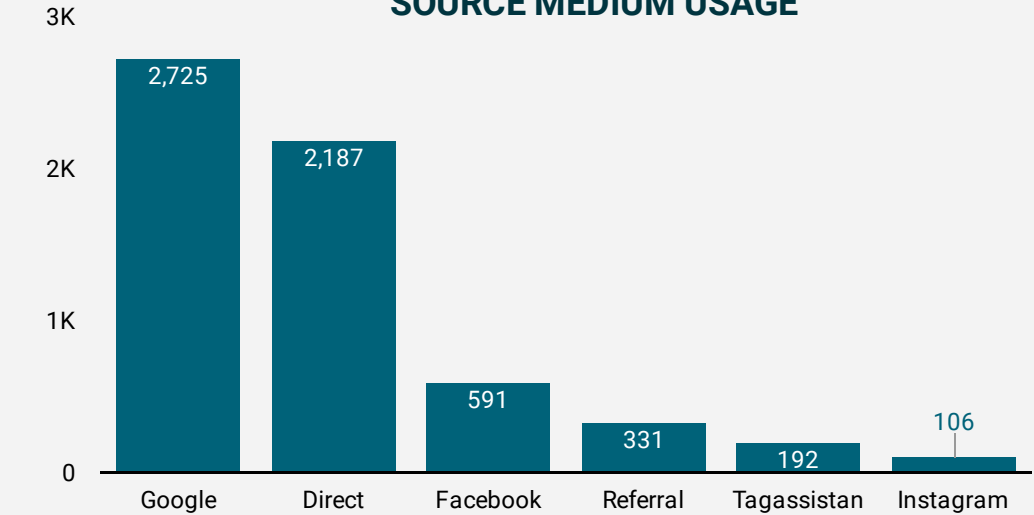
Views

13,444

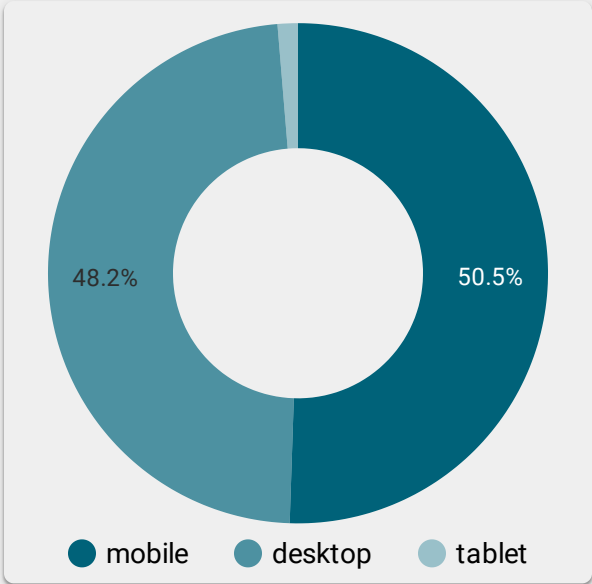


\$200,000.00

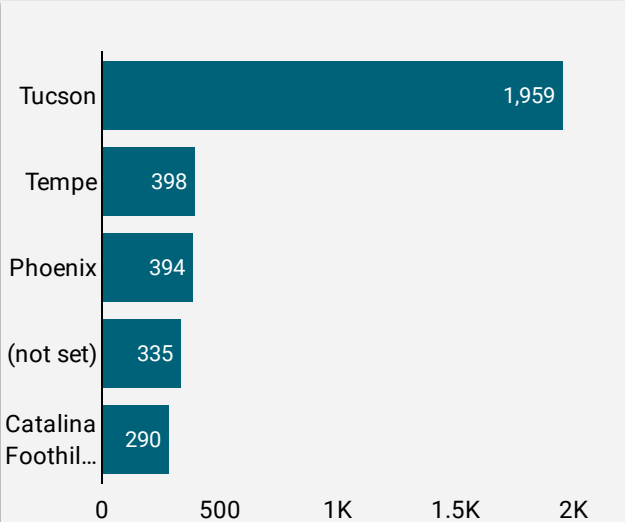
SOURCE MEDIUM USAGE



DEVICE USAGE



TOP 5 CITY PER USERS



Browser	Total users	Sessions	Views	Revenue
Safari	2,701	2,694	6,060	63,575
Chrome	2,648	2,650	5,652	60,900
Safari (in-app)	353	356	602	7,975
Firefox	315	294	675	7,110
Android Webview	118	118	221	2,425
Edge	60	60	138	2,020
Samsung Internet	34	36	64	875
Opera	7	7	12	175
Mozilla Compatible A...	4	4	16	195
YaBrowser	2	2	4	100

MONTHLY USERS

