


# Mantle Network

Brand Guideline

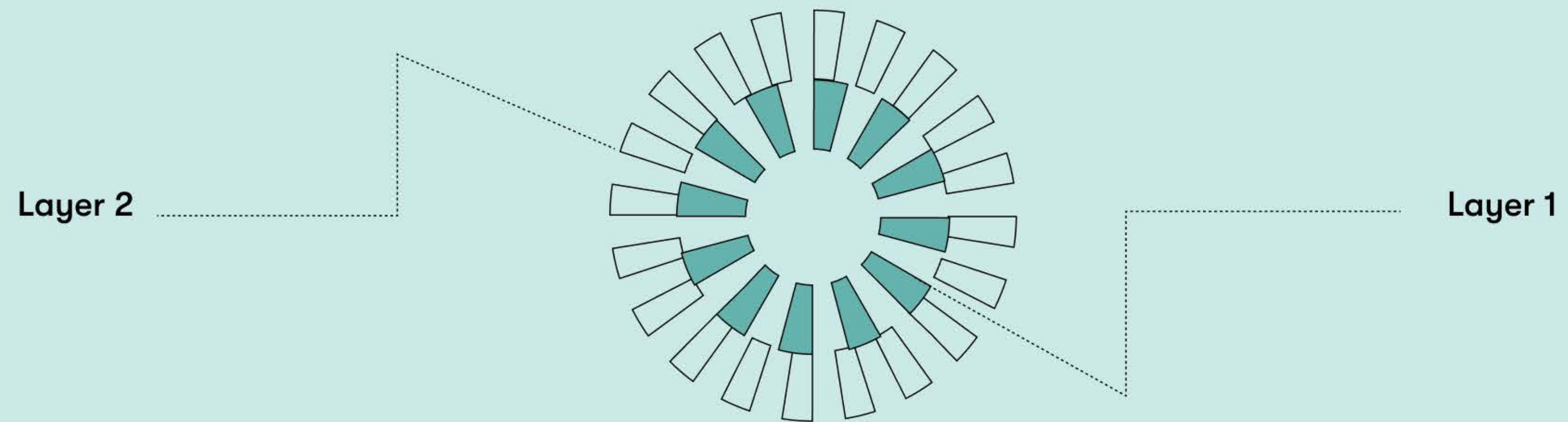




# Mantle Network is a Layer 2



A high-performance Ethereum layer-2 network  
with modular design, low fees and high security

Mark



Mantle 2022

Mark



Logotype  
Horizontal composition



Logotype

Horizontal composition



Logotype  
Vertical composition



**MANTLE**  
**NETWORK**

Logotype


Vertical composition



**MANTLE**  
**NETWORK**




Token




Token design on light background

Token



256px



128px



64px




32px



30px


Various sizes

Token



Token design on dark background

Token



256px



128px



64px



32px



30px

Various sizes

Color scheme

Core colors


<div>HEX: FFFFFFFF</div> <div>White</div>	<div>HEX: 65B3AE</div> <div>Teal</div>	<div>HEX: 008F6A</div> <div>Pale Teal</div>	<div>HEX: 000000</div> <div>Black</div>
---	--	---	---

Gradient

<div>HEX: 000000</div> <div>Black</div>	<div>HEX: 050D20</div> <div>Dark Blue</div>	<div>HEX: 0E2520</div> <div>Desaturated Green</div>
---	---	---

Color schemes

Logo and background



**MANTLE**  
NETWORK





**MANTLE**  
NETWORK



**MANTLE**  
NETWORK



**MANTLE**  
NETWORK



**MANTLE**  
NETWORK



**MANTLE**  
NETWORK

# GT Walsheim

Regular/Medium/Bold

ABCDEFGHIJ  
KLMNOPQRS  
TUVWXYZ

abcdefghijklmnopqrstuvwxyz  
0123456789!@#\$%^&\*.,?!\()

Font size guidelines – Max to Min.

XL GT Walsheim Regular XL 90px

L GT Walsheim Regular M 60 px

M GT Walsheim Regular S 32 px

L GT Walsheim Regular L 24 px

M GT Walsheim Regular M 16 px

S GT Walsheim Regular S 14 px

XS GT Walsheim Medium XS 12 px

Clear space

Horizontal composition




Clear field around the mark is always equal to 1/2 of the mark height.



Clear space

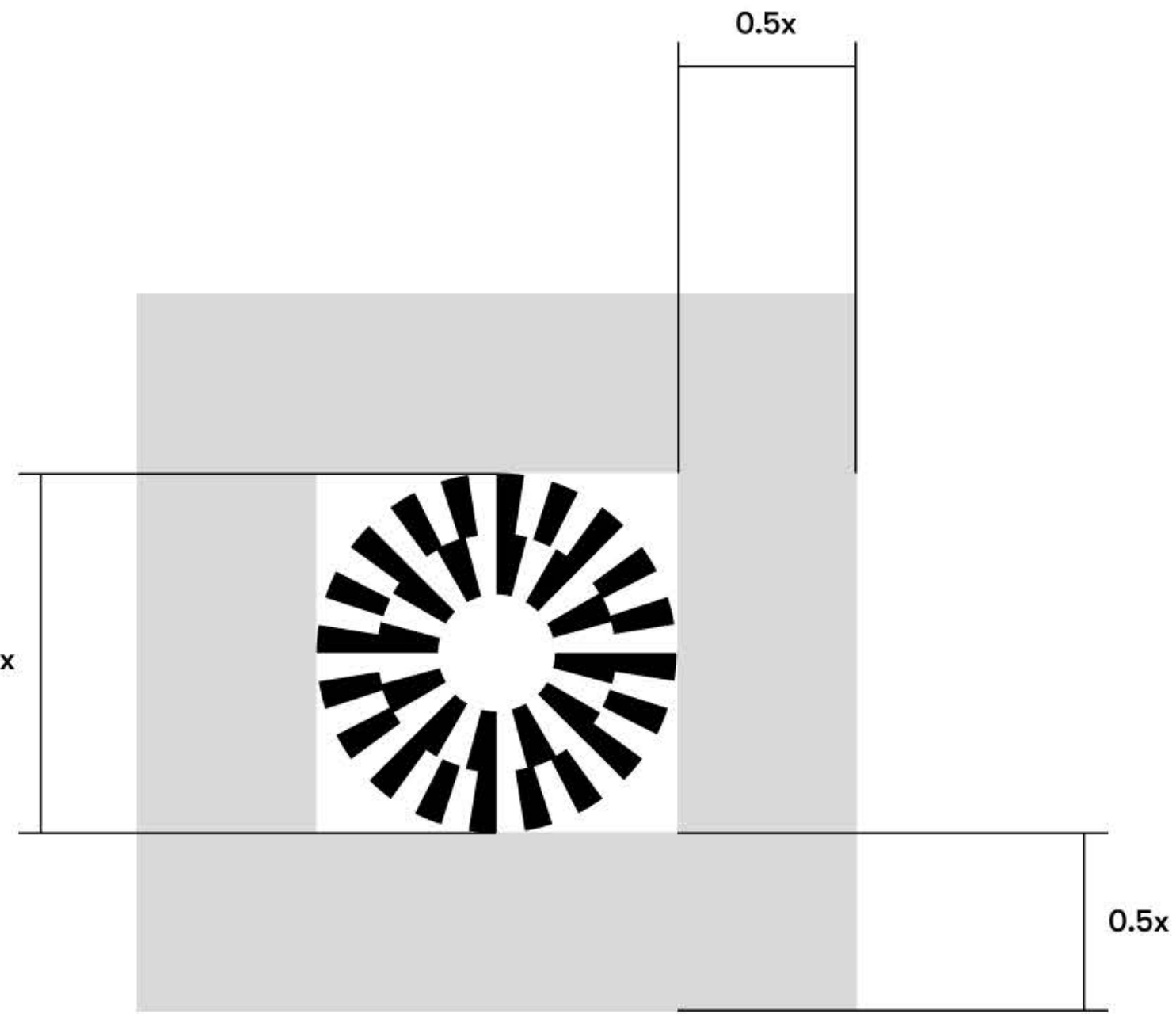
Icon



Clear field around the mark is always equal to 1/2 of the mark height.

Clear space









Vertical composition



Clear field around the mark is always equal to 1/2 of the mark height.

Brand Imagery


Static visuals






Brand Imagery

Blurred Cogs



Brand Imagery

Blurred Infinity Cogs






Brand Imagery

Visual elements







**MANTLE**  
**NETWORK**






**MANTLE**  
**NETWORK**



## Do's and don't's

### Logo usage

1. Don't modify the geometry of the logo. Don't skew, rotate, or extend. Keep the proper ratio.
2. Don't change color of the logo. Keep it white or black (depends on the background).



Brand usage

Examples





Brand usage

Examples





Thank You.

