



HR ANALYTICS DASHBOARD

Total Employees

1480

Attrition

238

Attrition Rate

16.08%

Average Age

36.92

Average Salary

6.50K

Average Tenure

7.01

Age Group

All

Attrition Count by Gender

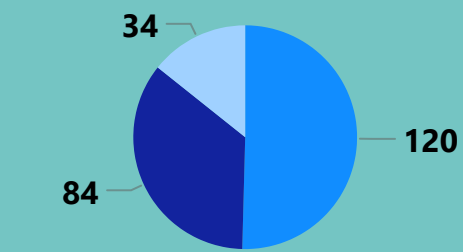
Male

Female

151

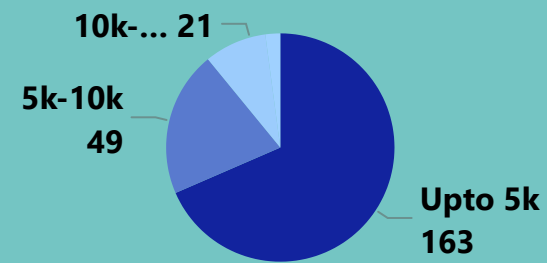
87

Attrition Count by Marital Status



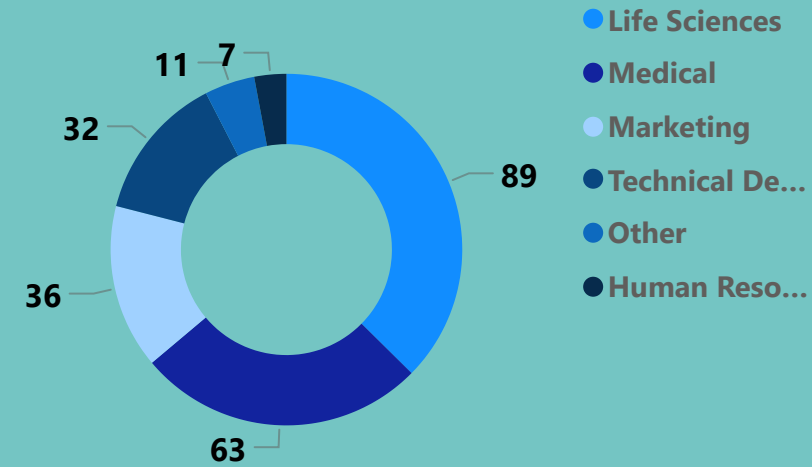
Single Married Divorced

Attrition Count By Age Group and Salary Slab



Upto 5k 5k-10k 10k-15k 15k+

Attrition Count by EducationField



Business Travel

All

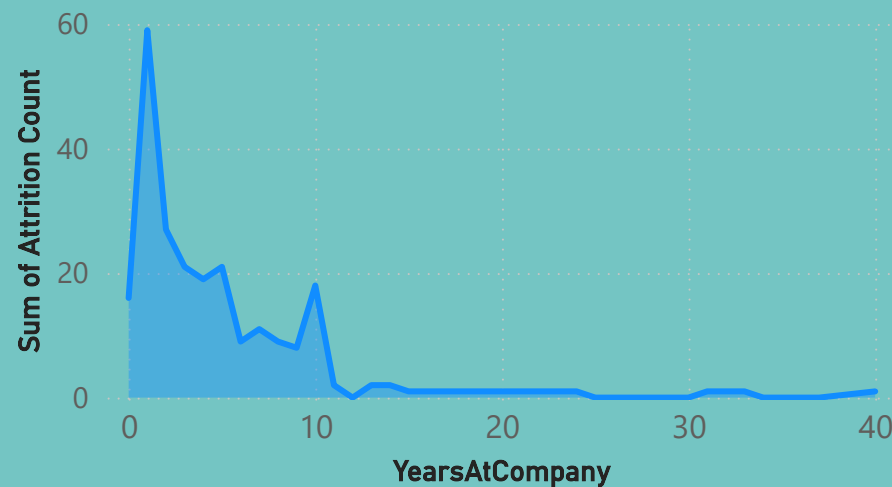
Department

All

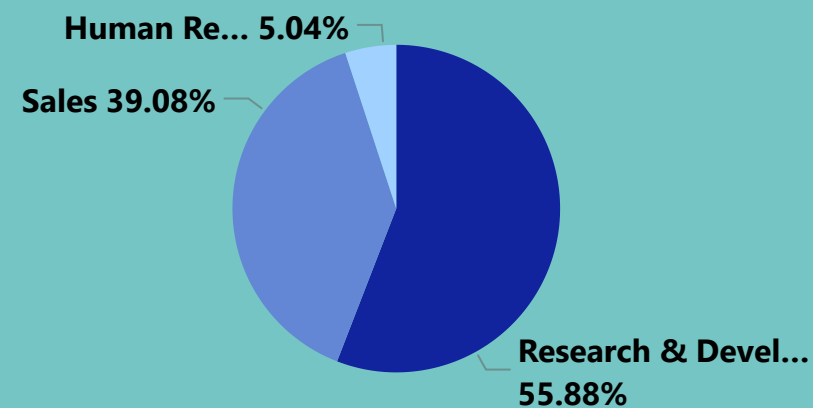
Education Field

All

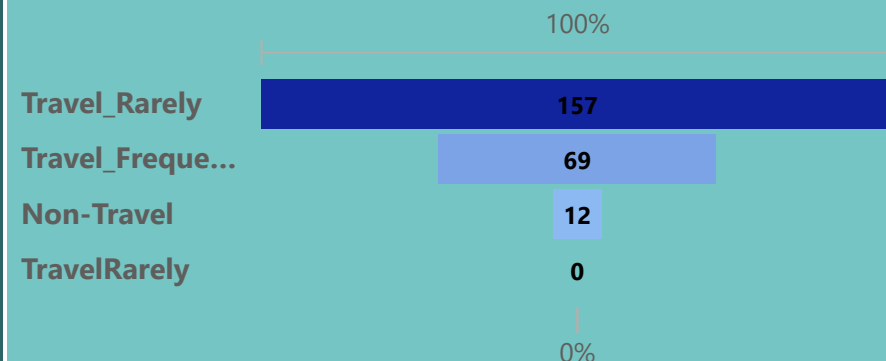
Attrition Count by YearsAtCompany



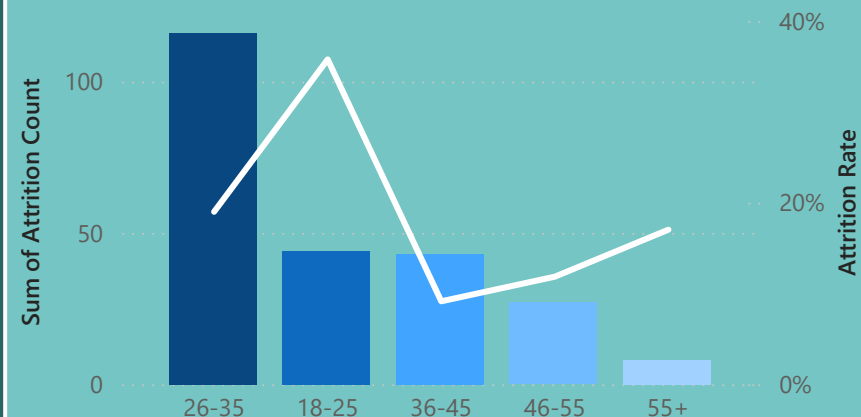
Attrition Count by Department



Attrition Count by BusinessTravel



Attrition Count and Rate by Age Group



JobRole

1

2

3

4

5

Total

Healthcare Representative

3

5

1

9

Human Resources

10

0

2

12

Laboratory Technician

56

5

1

62

Manager

2

0

3

5

Manufacturing Director

5

5

0

10

Research Director

0

0

2

2

Research Scientist

45

2

0

47

Sales Executive

36

18

4

58

Sales Representative

32

1

33

Total

143

52

33

5

5

238