



Consumer Goods Adhoc Insights

List of markets of “Atliq Exclusive”

Question 1

List of markets in which customer "Atliq Exclusive" operates its business in the APAC region

Output

	row_num	market
►	1	India
	2	Indonesia
	3	Japan
	4	Philippines
	5	South Korea
	6	Australia
	7	Newzealand
	8	Bangladesh
	9	India

Percentage change of Unique Products

Question 2

What is the percentage of unique product increase in 2021 vs. 2020? The final output contains the fields -

- unique_products_2020
- unique_products_2021
- percentage_chg

Output

	pdt20	pdt21	pct_change
▶	245	334	36.33

Unique Products in each Segment

Question 3

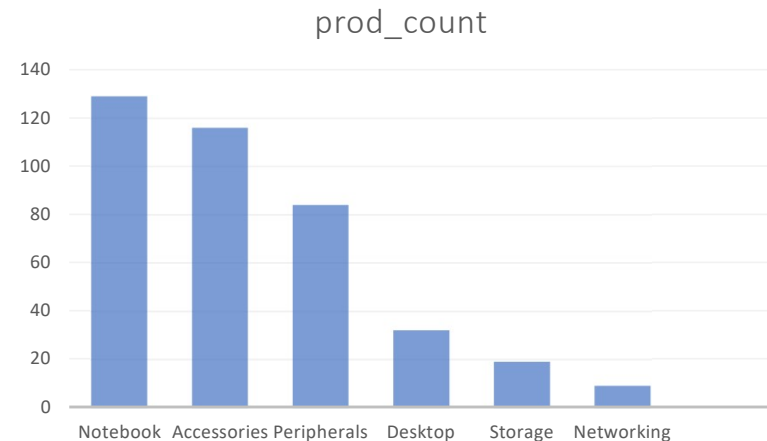
Provide a report with all the unique product counts for each segment and sort them in descending order of product counts. The final output contains the fields

segment

product_count

Output

	segment	prod_count
►	Notebook	129
	Accessories	116
	Peripherals	84
	Desktop	32
	Storage	19
	Networking	9



Increase in Unique Products

Question 4

Follow-up: Which segment had the most increase in unique products in 2021 vs 2020? The final output contains these fields,

segment
product_count_2020
product_count_2021
difference

Output

	segment	prod_count_2020	prod_count_2021	difference
►	Accessories	69	103	34
	Notebook	92	108	16
	Peripherals	59	75	16
	Desktop	7	22	15
	Storage	12	17	5
	Networking	6	9	3

Products with Maximum & Minimum Manufacturing Cost

Question 5

Get the products that have the highest and lowest manufacturing costs. The final output should contain the fields -

- product_code
- product
- manufacturing_cost

Output

product_code	product	manufacturing_cost
A6121110208	AQ HOME Allin1 Gen 2	263.4207
A2118150101	AQ Master wired x1 Ms	0.8654

Customers with High Pre Invoice Discount

Question 6

Generate a report which contains the top 5 customers who received an average high pre_invoice_discount_pct for the fiscal year 2021 and in the Indian market. The final output contains the fields -

customer_code

customer

average_discount_percentage

Output

	customer_code	customer	avg_pre_discount
►	80006155	Amazon	0.31
	80006155	Electricalslytical	0.31
	80006155	Propel	0.31
	80006155	Expression	0.31
	80006155	Electricalsociety	0.31

Gross Sales of “Atliq Exclusive”

Question 7

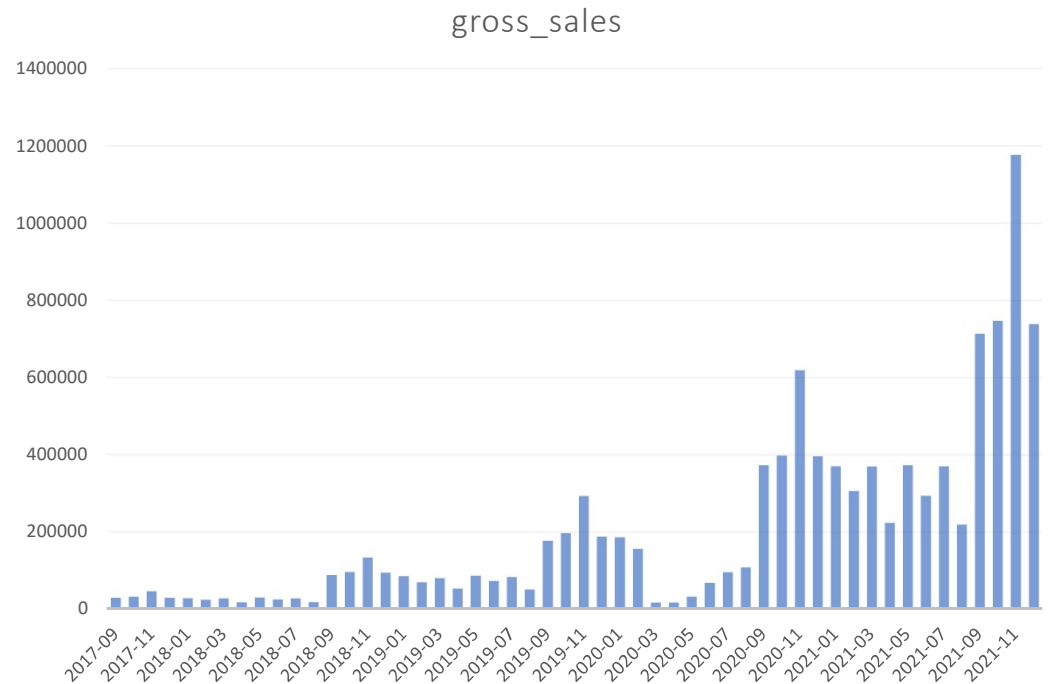
Get the complete report of the Gross sales amount for the customer “**Atliq Exclusive**” for each month. This analysis helps to get an idea of low and high-performing months and take strategic decisions. The final report contains these columns:

Month

Year

Gross sales Amount

Output



Sales by Quarter

Question 8

In which quarter of 2020, got the maximum total_sold_quantity? The final output contains these fields sorted by the total_sold_quantity

Quarter

total_sold_quantity

Output

	QTR	total_quantity
►	Q4	17447125
	Q3	7137551
	Q1	3704398
	Q2	3395899

Gross Sales by Channel

Question 9

Which channel helped to bring more gross sales in the fiscal year 2021 and the percentage of contribution? The final output contains these fields,

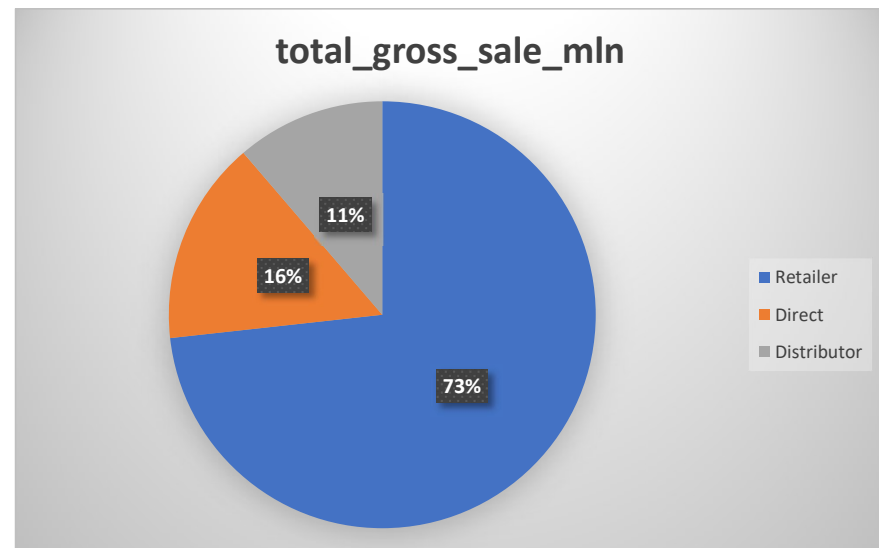
channel

gross_sales_mln

percentage

Output

	channel	total_gross_sale_mln	pct
►	Retailer	1219.08	73.23
	Direct	257.53	15.47
	Distributor	188.03	11.30



Top 3 Products in each Division

Question 10

Get the Top 3 products in each division that have a high total_sold_quantity in the fiscal_year 2021? The final output contains the fields -

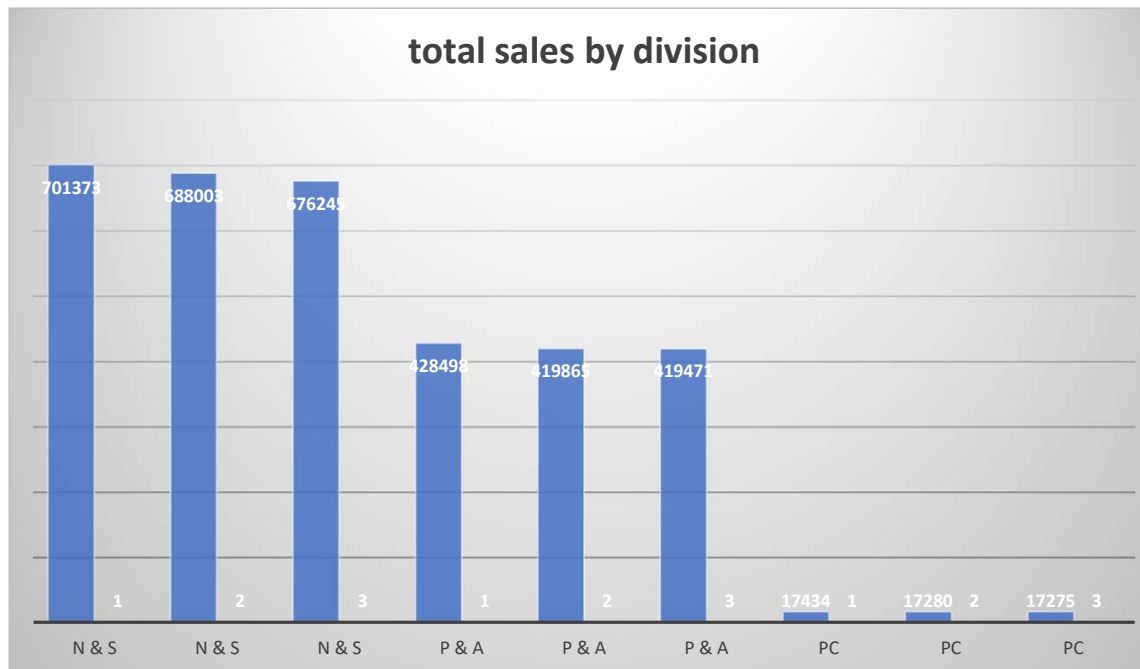
division

product_code

Output

	division	product_code	product	total_sold_qty	rnk
▶	N & S	A6720160103	AQ Pen Drive 2 IN 1	701373	1
	N & S	A6818160202	AQ Pen Drive DRC	688003	2
	N & S	A6819160203	AQ Pen Drive DRC	676245	3
	P & A	A2319150302	AQ Gamers Ms	428498	1
	P & A	A2520150501	AQ Maxima Ms	419865	2
	P & A	A2520150504	AQ Maxima Ms	419471	3
	PC	A4218110202	AQ Digit	17434	1
	PC	A4319110306	AQ Velocity	17280	2
	PC	A4218110208	AQ Digit	17275	3

Insights



- N&S division has highest sales.
- P&A comes second.
- Sales of PC, is the last in the division.
- More demand for N&S and P&A than PC.

List of tables in the database:

- Dim_customer
- Dim_date
- Dim_product
- Fact_act_est
- Fact_forecast_monthly
- Fact_freight_cost
- Fact_gross_price
- Fact_manufacturing_cost
- Fact_post_invoice_deductions
- Fact_pre_invoice_deductions
- Fact_sales_monthly

Thank You!...