

Credit card Transaction Report

Revenue

57M

Sum of
Transaction
Amount

46M

Total Interest

8M

Total
Transaction
count

667K

Card_Category	Sum of Revenue	Sum of Total_Trans_Amt	Sum of Interest_Earned
---------------	----------------	------------------------	------------------------

Blue	47188612	37840749	6614173
------	----------	----------	---------

Gold	2533682	2091362	384755
------	---------	---------	--------

Platinum	1135608	953314	161629
----------	---------	--------	--------

Silver	5659109	4647596	821923
--------	---------	---------	--------

Total	56517011	45533021	7982480
--------------	-----------------	-----------------	----------------

Q4

Q2

Q3

Q1

Week_Start_Date

Sunday, January 01, 2023

Tuesday, January 10, 2023

Sunday, January 15, 2023

Sunday, January 22, 2023

Sunday, January 29, 2023

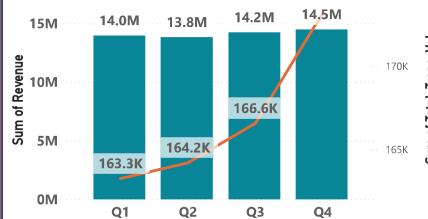
Saturday, February 04, 2023

Tuesday, February 07, 2023

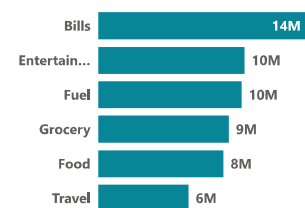
Sunday, February 19, 2023

Sunday, February 26, 2023

QTR Revenue and total trans count



Revenue by Expenditure



F

M

Gold

Blue

Silver

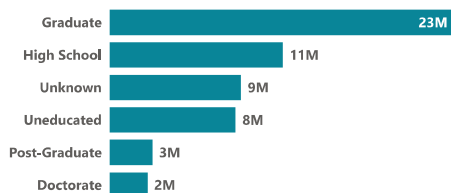
Platinum

Low Income

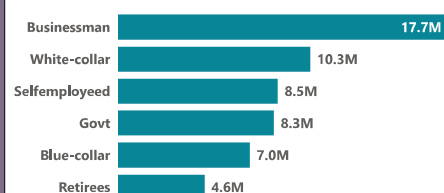
Middle Inco...

High Income


Revenue by Education



Revenue by Job



Revenue by Card Category



Revenue by Card Category

