

RentMySkill

The easiest way for students to
trade skills, from tutoring to
tech help.



*Rent Skills. Earn Rewards.
Grow Together.*



PROBLEM STATEMENT





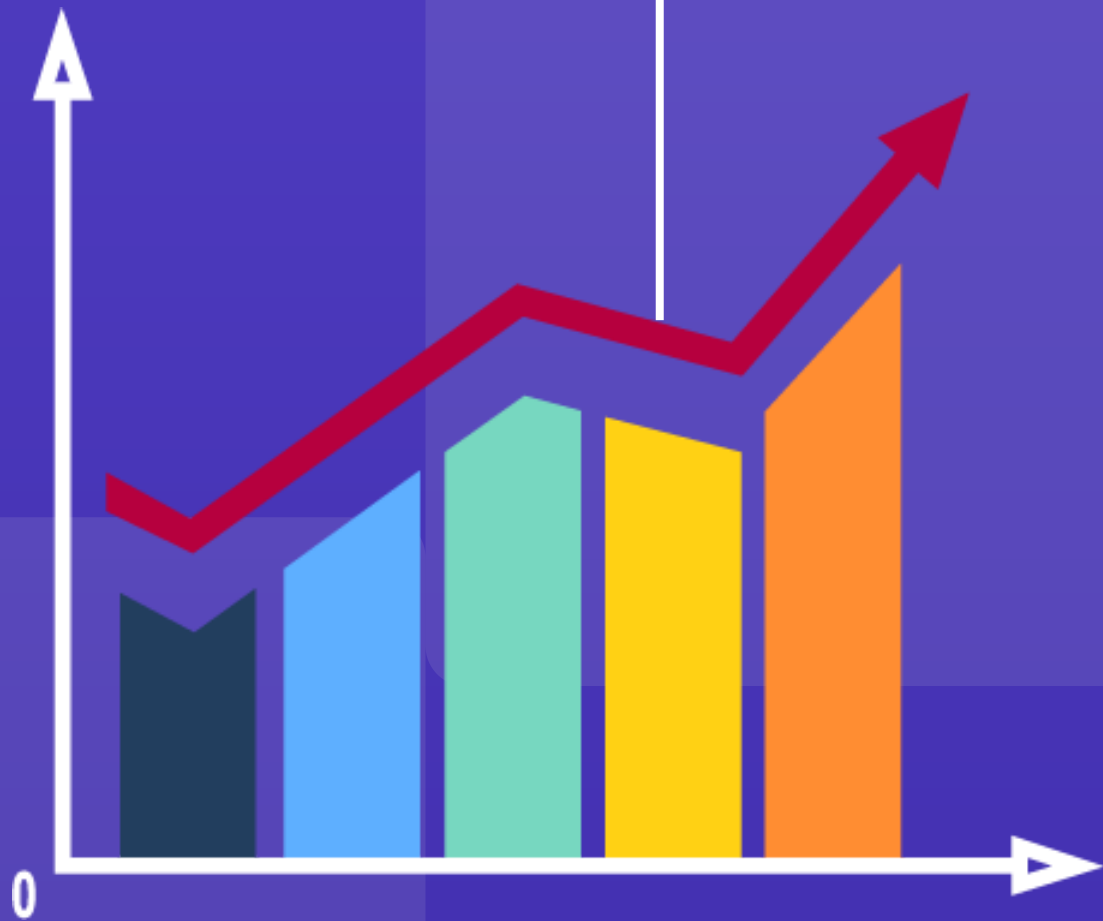
SOLUTION



MARKET OPPORTUNITY



BUSINESS MODEL



FINANCIALS

REVENUE PROJECTIONS (YEAR 1 ESTIMATE)

Month	Active Users	Subscribers (30%)	Revenue (₱20 each)	Ambassador Commission (30%)	Net Revenue
1	500	150	₱3,000	₱900	₱2,100
2	1,000	300	₱6,000	₱1,800	₱4,200
3	2,000	600	₱12,000	₱3,600	₱8,400
4	4,000	1,200	₱24,000	₱7,200	₱16,800
5	8,000	2,400	₱48,000	₱14,400	₱33,600
6	16,000	4,800	₱96,000	₱28,800	₱67,200
7	32,000	9,600	₱192,000	₱57,600	₱134,400
8	64,000	19,200	₱384,000	₱115,200	₱268,800
9	128,000	38,400	₱768,000	₱230,400	₱537,600
10	256,000	76,800	₱1,536,000	₱460,800	₱1,075,200
11	512,000	153,600	₱3,072,000	₱921,600	₱2,150,400
12	1,024,000	307,200	₱6,144,000	₱1,843,200	₱4,300,800
Total	2,048,000	614,400	₱12,288,000	₱3,686,400	₱8,601,600

FINANCIAL BREAKDOWN

ONE TIME COST (DEVELOPMENT)

- App Development - **₱100,000**
- UI/UX Design - **₱30,000**
- Initial Branding/Marketing Assets - **₱10,000**

- Server/Hosting & Maintenance: **₱300,000**
- Customer Support: **₱5,000**
- Admin/Moderation: **₱5,000**
- Marketing Budget: **₱10,000**

Total Monthly: **₱23,000**
12 Months: **₱276,000**

FIXED MONTHLY COSTS



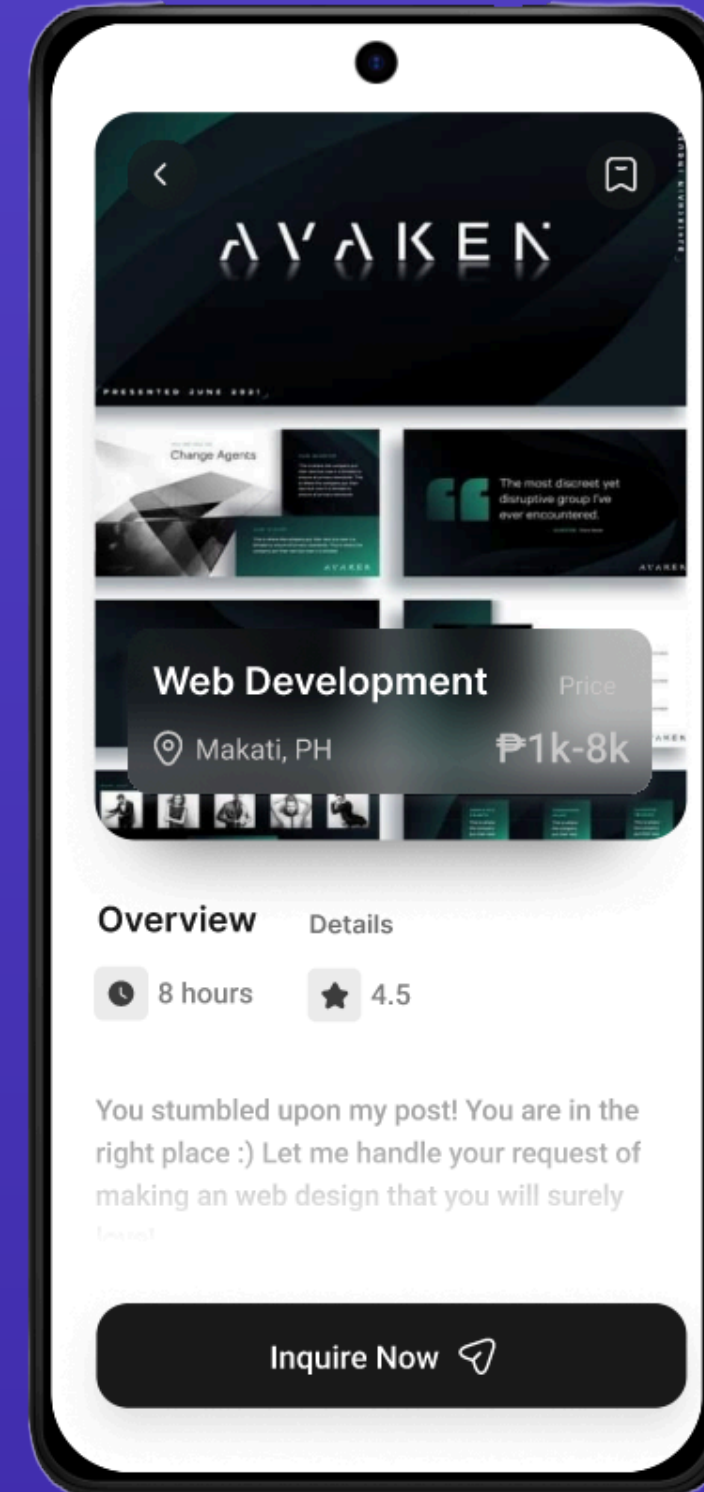
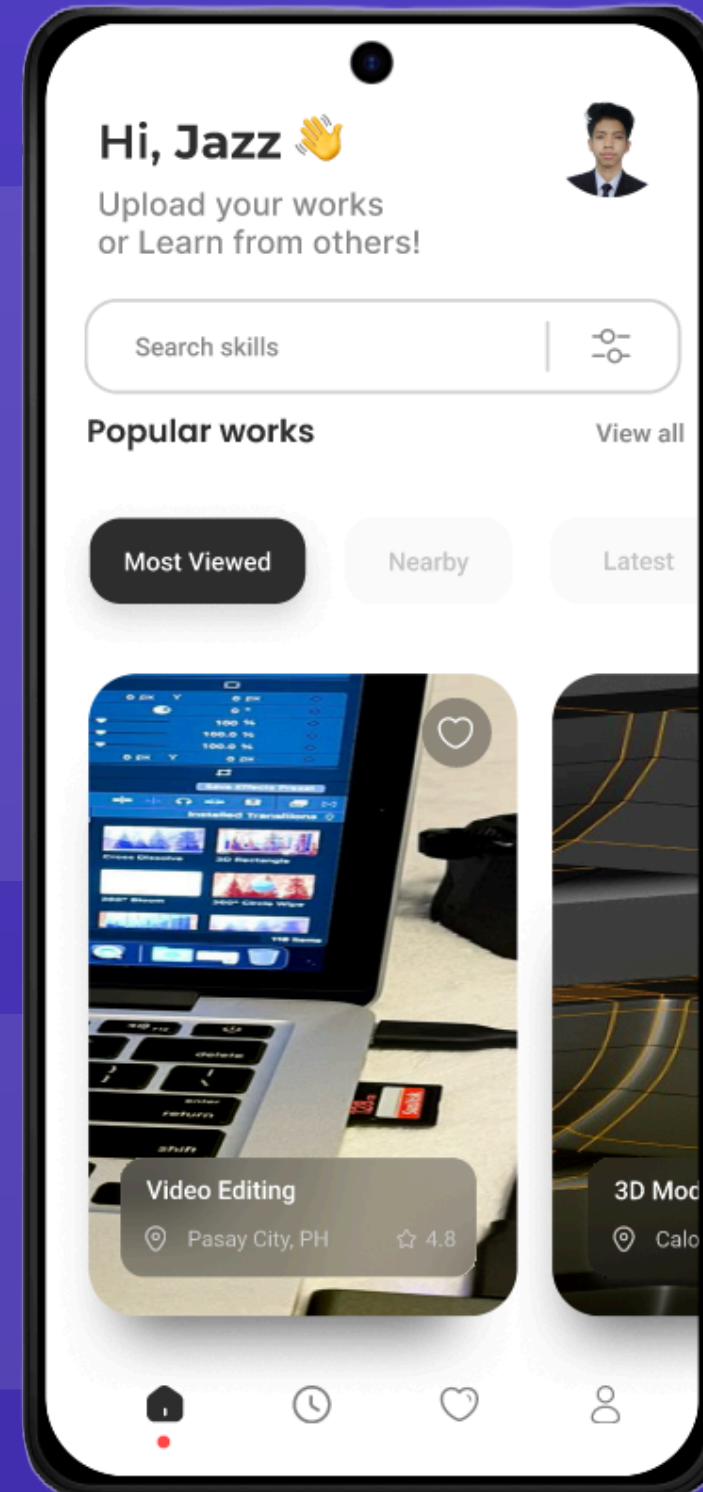
Break-even
expected in **Month 9**,
recovering **₱446,000**
with cumulative net
revenue of **₱447,500**.

VARIABLE COSTS

- Campus Ambassador Commissions (included in table earlier)
- Transaction Fees (~2% of withdrawals): Estimate **₱20,000** for the year

RentMySkill

UI FRAMEWORK



THANK YOU!