

2.30M

Total Sales

286.40K

Total Profit

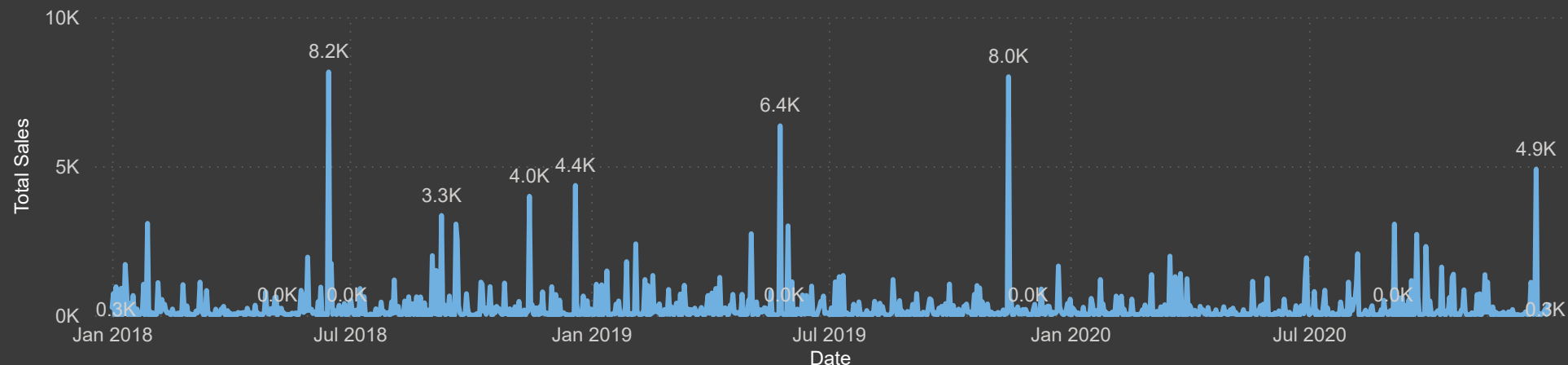
0.12

Profit Margin %

11.32

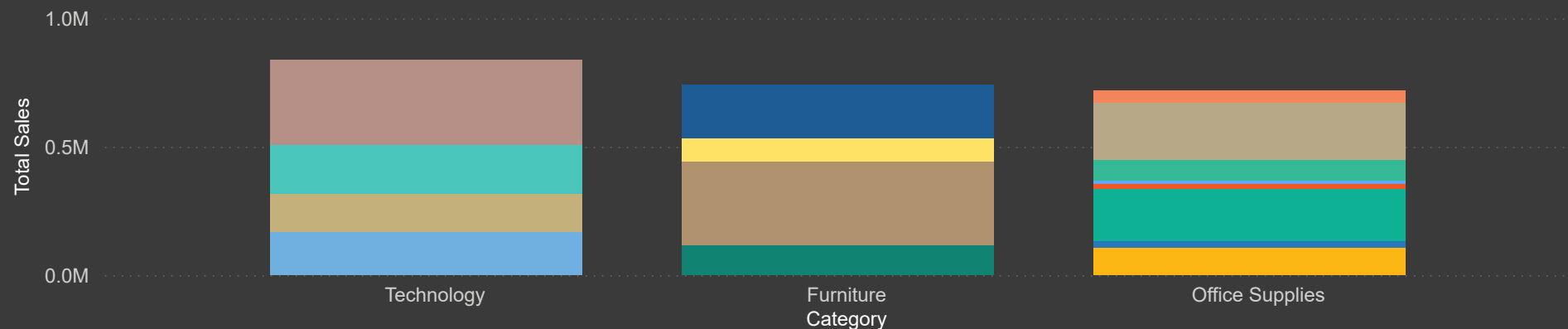
YoY Sales %

### Total Sales by Date



### Total Sales by Category and Sub-Category

Sub-Category Accessories Appliances Art Binders Bookcases Chairs Copiers Envelopes Fasteners Furnishings Labels Machines Paper ▶



### Category

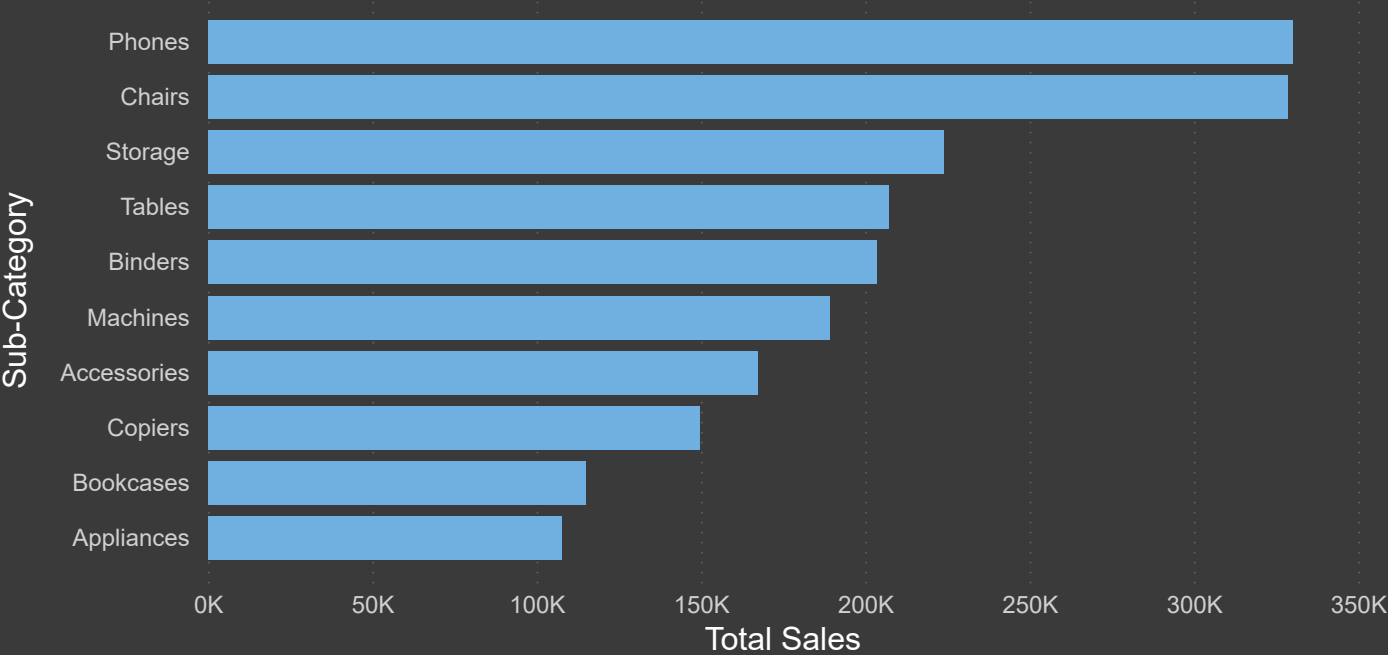
- ☐ --
- ☐ Furniture
- ☐ Office Supplies
- ☐ Technology

### Sub-Category

- ☐ --
- ☐ Accessories
- ☐ Appliances
- ☐ Art
- ☐ Binders
- ☐ Bookcases
- ☐ Chairs
- ☐ Copiers

Category	Total Sales	Total Profit	Profit Margin %	Total Quantity
[-] Furniture	741,999.80	18,451.27	0.02	8028
Bookcases	114,880.00	-3,472.56	-0.03	868
Chairs	328,449.10	26,590.17	0.08	2356
Furnishings	91,705.16	13,059.14	0.14	3563
Tables	206,965.53	-17,725.48	-0.09	1241
[-] Office Supplies	719,047.03	122,490.80	0.17	22906
Appliances	107,532.16	18,138.01	0.17	1729
Art	27,118.79	6,527.79	0.24	3000
Binders	203,412.73	30,221.76	0.15	5974
Envelopes	16,476.40	6,964.18	0.42	906
Fasteners	3,024.28	949.52	0.31	914
Labels	12,486.31	5,546.25	0.44	1400
Paper	78,479.21	34,053.57	0.43	5178
Storage	223,843.61	21,278.83	0.10	3158
Supplies	46,673.54	-1,189.10	-0.03	647
[-] Technology	836,154.03	145,454.95	0.17	6939
Accessories	167,380.32	41,936.64	0.25	2976
Copiers	149,528.03	55,617.82	0.37	234
Machines	189,238.63	3,384.76	0.02	440
Phones	330,007.05	44,515.73	0.13	3289
Total	2,297,200.86	286,397.02	0.12	37873

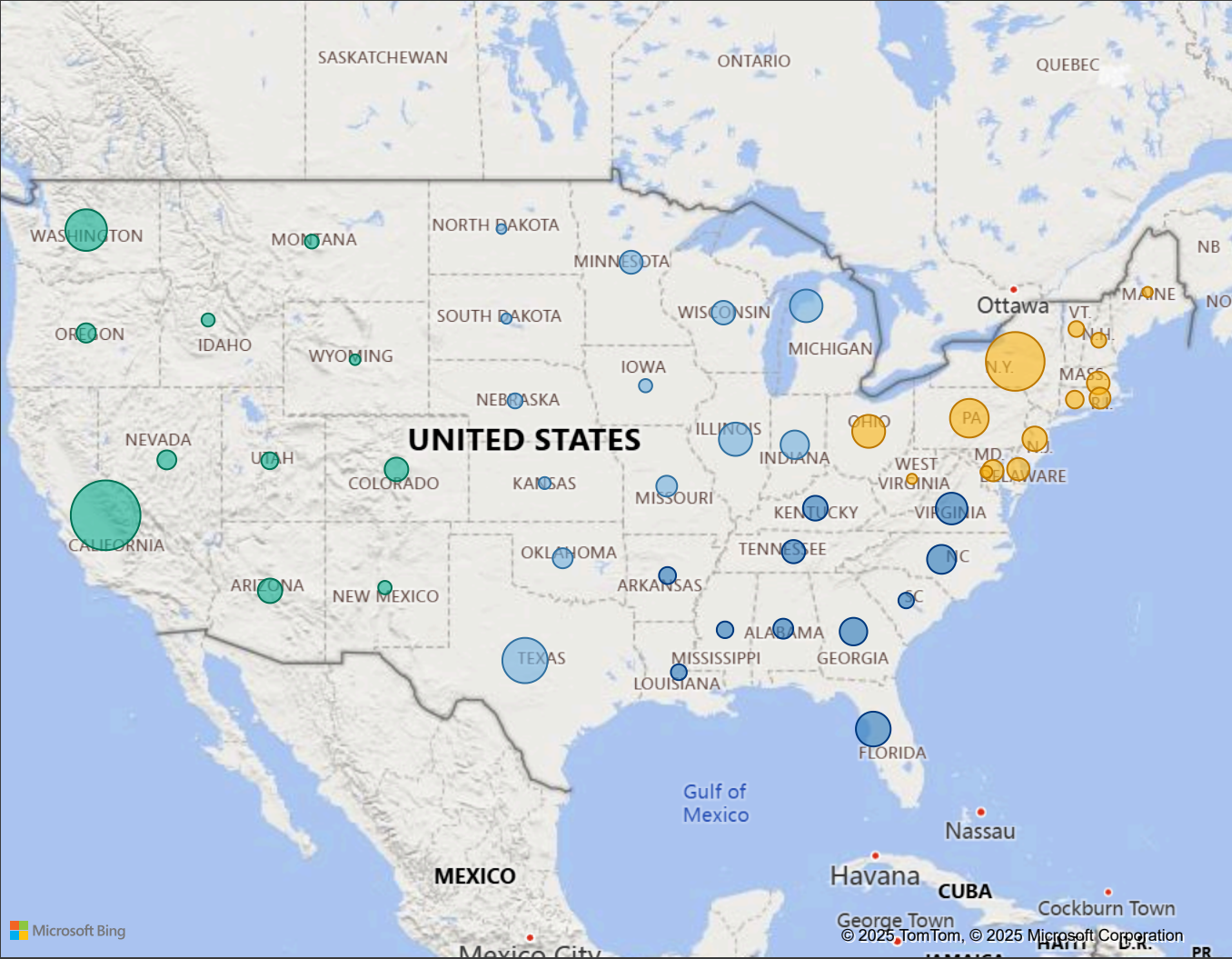
Total Sales by Sub-Category



⚠ This visual type is being retired soon. Contact your admin to upgrade.

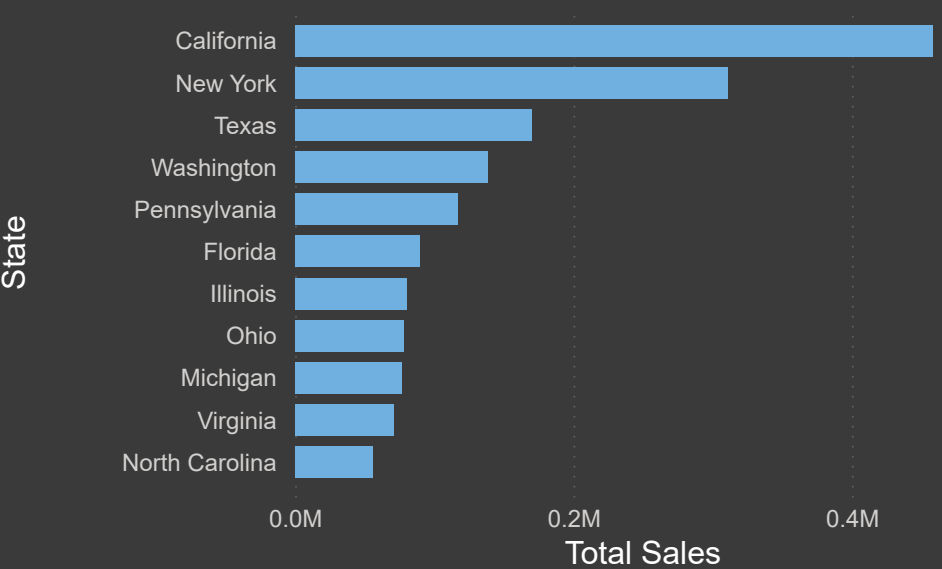
## Total Sales by State and Region

Region ● Central ● East ● South ● West



State	Furniture	Office Supplies	Technology	Total
Alabama	6,332.48	4,209.08	8,969.08	19,510.64
Arizona	13,525.29	10,005.83	11,750.89	35,282.00
Arkansas	3,187.55	4,565.33	3,925.25	11,678.13
California	156,064.60	142,351.95	159,271.08	457,687.63
Colorado	13,243.04	7,898.75	10,966.33	32,108.12
Connecticut	5,174.99	5,418.34	2,791.03	13,384.36
Delaware	4,759.32	8,129.53	14,562.22	27,451.07
District of Columbia	1,346.58	138.52	1,379.92	2,865.02
Florida	22,987.04	19,518.63	46,968.04	89,473.71
Georgia	8,321.48	26,715.81	14,058.55	49,095.84
Idaho	2,595.48	949.51	837.50	4,382.49
Illinois	28,274.52	19,907.91	31,983.67	80,166.10
Indiana	11,496.71	15,735.40	26,323.25	53,555.36
Iowa	2,642.31	783.15	1,154.30	4,579.76
Total	741,999.80	719,047.03	836,154.03	2,297,200.86

## Total Sales by State





Order Date	Category	Sub-Category	Sum of Sales	Sum of Profit	Sum of Discount
Tuesday, January 02, 2018	Furniture	Chairs	731.94	219.58	0.00
Wednesday, January 24, 2018	Furniture	Chairs	71.37	-1.02	0.30
Friday, February 09, 2018	Furniture	Chairs	212.06	-15.15	0.30
Thursday, February 22, 2018	Furniture	Chairs	89.99	17.10	0.00
Tuesday, February 27, 2018	Furniture	Chairs	319.41	7.10	0.10
Thursday, March 08, 2018	Furniture	Chairs	213.12	-15.22	0.30
Wednesday, March 14, 2018	Furniture	Chairs	831.94	-114.39	0.20
Tuesday, March 27, 2018	Furniture	Chairs	301.96	33.22	0.00
Saturday, May 05, 2018	Furniture	Chairs	600.56	-8.58	0.30
Wednesday, May 09, 2018	Furniture	Chairs	81.42	-9.16	0.20
Wednesday, May 30, 2018	Furniture	Chairs	1,951.84	585.55	0.00
Thursday, June 07, 2018	Furniture	Chairs	457.57	51.48	0.20
Sunday, June 17, 2018	Furniture	Chairs	1,740.06	-24.86	0.30
Saturday, June 23, 2018	Furniture	Chairs	340.14	21.26	0.20
Wednesday, June 27, 2018	Furniture	Chairs	396.80	-11.34	0.30
Friday, August 17, 2018	Furniture	Chairs	161.57	-28.27	0.20
Saturday, August 18, 2018	Furniture	Chairs	389.70	43.84	0.20
Sunday, September 02, 2018	Furniture	Chairs	2,001.86	580.54	0.00
Friday, September 07, 2018	Furniture	Chairs	321.57	28.14	0.20
Monday, October 22, 2018	Furniture	Chairs	230.35	20.16	0.20
Wednesday, November 07, 2018	Furniture	Chairs	466.77	52.51	0.20
Wednesday, November 14, 2018	Furniture	Chairs	135.88	24.16	0.10
Sunday, November 25, 2018	Furniture	Chairs	786.74	-258.50	0.30
Saturday, December 29, 2018	Furniture	Chairs	488.65	86.87	0.10
Monday, February 18, 2019	Furniture	Chairs	113.57	-18.45	0.20
Wednesday, February 20, 2019	Furniture	Chairs	307.14	26.87	0.20
Friday, February 22, 2019	Furniture	Chairs	383.80	38.38	0.20
Friday, March 01, 2019	Furniture	Chairs	866.40	225.26	0.00
Saturday, March 16, 2019	Furniture	Chairs	207.85	2.31	0.10
Thursday, March 21, 2019	Furniture	Chairs	242.94	29.15	0.00
Tuesday, April 02, 2019	Furniture	Chairs	129.57	-24.29	0.20
Wednesday, April 03, 2019	Furniture	Chairs	747.56	-96.11	0.30
Tuesday, May 14, 2019	Furniture	Chairs	241.57	18.12	0.20
Saturday, May 18, 2019	Furniture	Chairs	801.57	50.10	0.20
Tuesday, June 11, 2019	Furniture	Chairs	683.95	42.75	0.20
Sunday, June 16, 2019	Furniture	Chairs	190.72	11.92	0.20
Monday, June 24, 2019	Furniture	Chairs	283.92	70.98	0.00
Total			328,449.10	26,590.17	105.00