



# BANK LOAN INSIGHTS | SUMMARY

Total Loan Applications

38.6K

MTD

4.3K

MoM

6.9%

Total Funded Amount

\$435.8M

MTD

\$54.0M

MoM

13.0%

Total Amount Received

\$473.1M

MTD

\$58.1M

MoM

15.8%

Avg Interest Rate

12.0%

MTD

12.4%

MoM

3.5%

Avg DTI

13.3%

MTD

13.7%

MoM

2.7%

Summary

Overview

Details

STATE

All

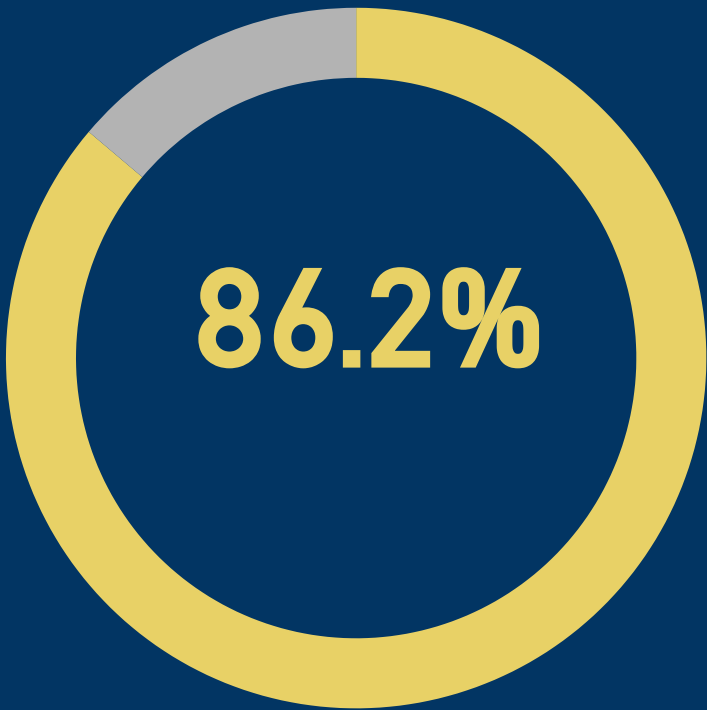
GRADE

All

PURPOSE

All

GOOD LOAN ISSUED



Good Loan Applications

33.2K

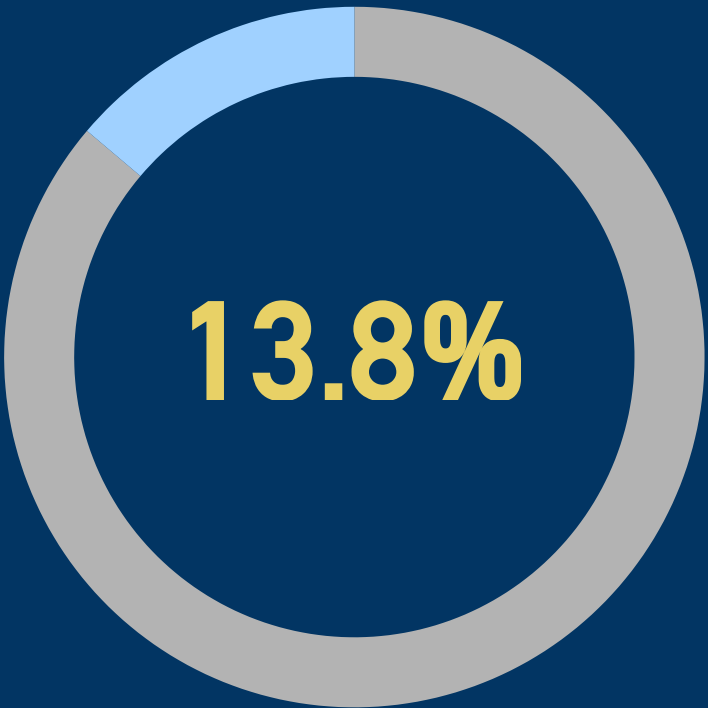
Good Loan Funded Amount

\$370.2M

Good Loan Total Amount...

\$435.8M

BAD LOAN ISSUED



Bad Loan Applications

5.3K

Bad Loan Funded Amount

\$65.5M

Bad Loan Total Amount Received

\$37.3M

LOAN STATUS

Loan Status	Total Loan Applications	Total Funded Amount	Total Amount Received	MTD Funded Amount	MTD Total Amount Received	Avg Interest Rate	Avg DTI
Charged Off	5333	\$65,532,225	\$37,284,763	\$8,732,775	\$5,324,211	13.88%	14.00%
Current	1098	\$18,866,500	\$24,199,914	\$3,946,625	\$4,934,318	15.10%	14.72%
Fully Paid	32145	\$351,358,350	\$411,586,256	\$41,302,025	\$47,815,851	11.64%	13.17%
Grand Total	38576	\$435,757,075	\$473,070,933	\$53,981,425	\$58,074,380	12.05%	13.33%



# BANK LOAN REPORT | OVERVIEW

Summary

Overview

Details

SELECT MEASURE

Total Amount Recei... ▾

STATE

All ▾

GRADE

All ▾

GOOD V BAD LOAN

All ▾

Total Loan Applications

38.6K

MTD

4.3K

MoM

6.9%

Total Funded Amount

\$435.8M

MTD

\$54.0M

MoM

13.0%

Total Amount Received

\$473.1M

MTD

\$58.1M

MoM

15.8%

Avg Interest Rate

12.0%

MTD

12.4%

MoM

3.5%

Avg DTI

13.3%

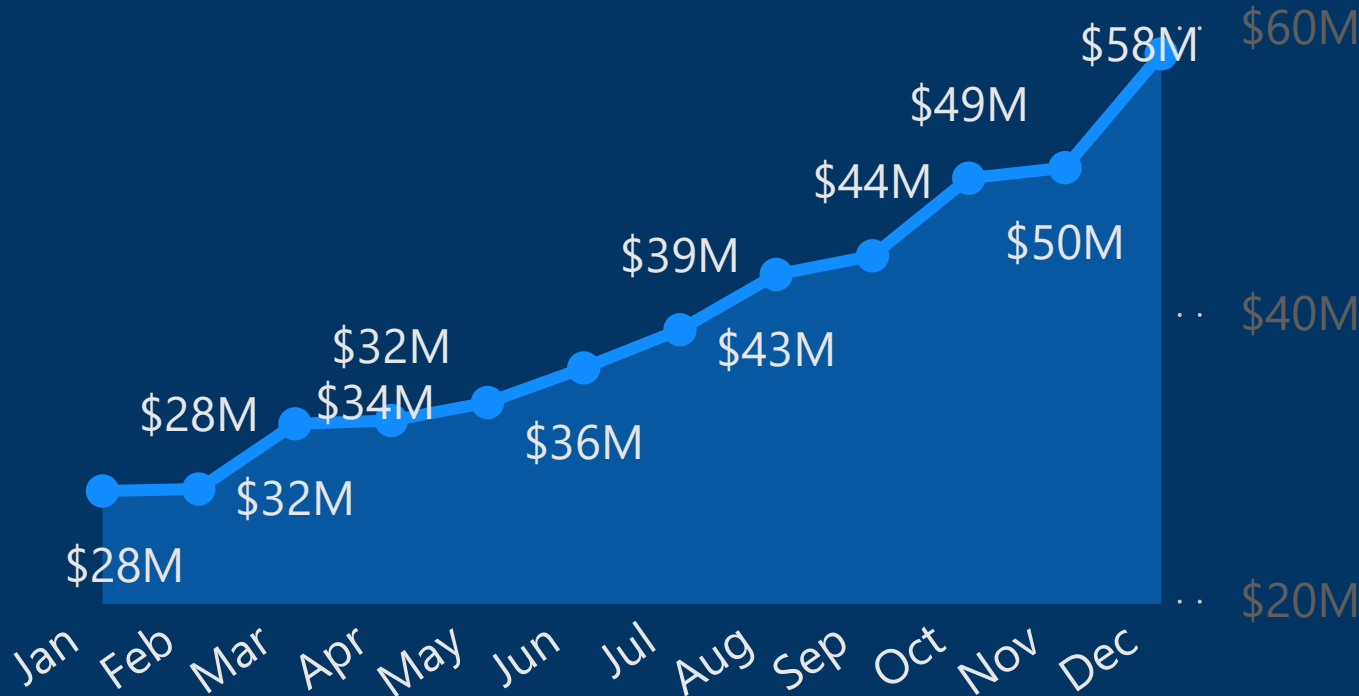
MTD

13.7%

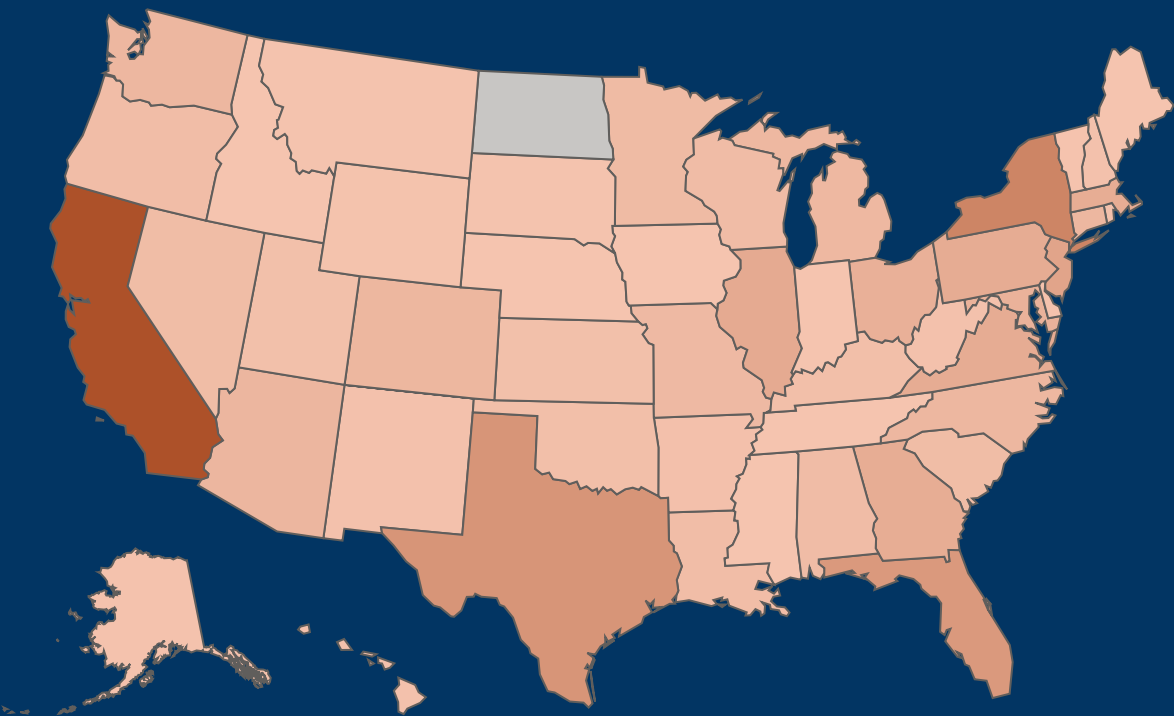
MoM

2.7%

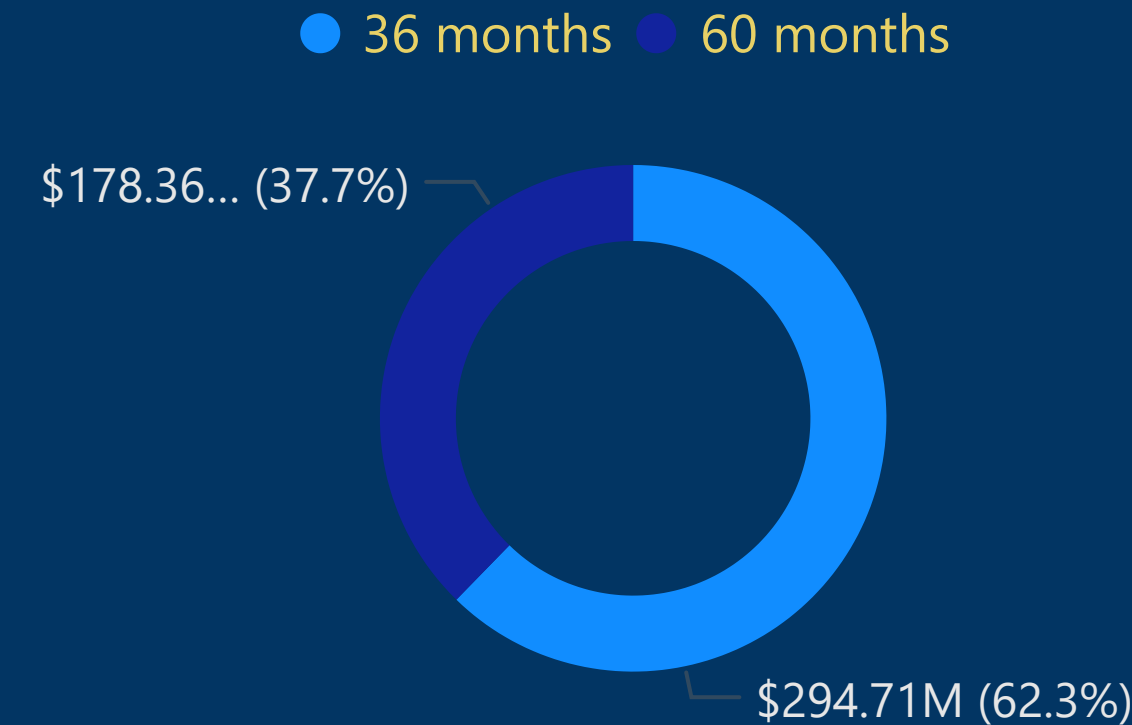
## Total Amount Received by Month



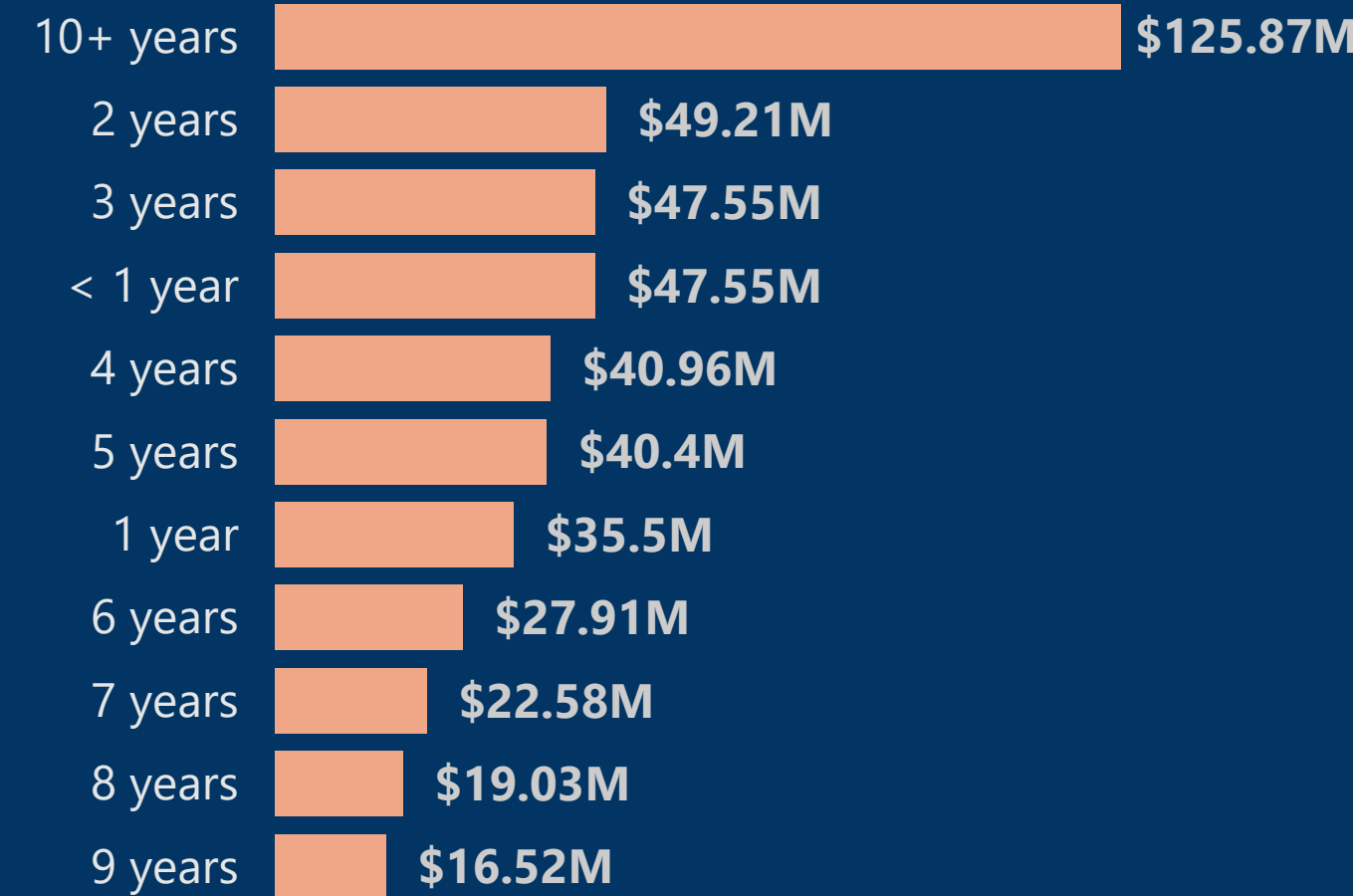
## Total Amount Received by State



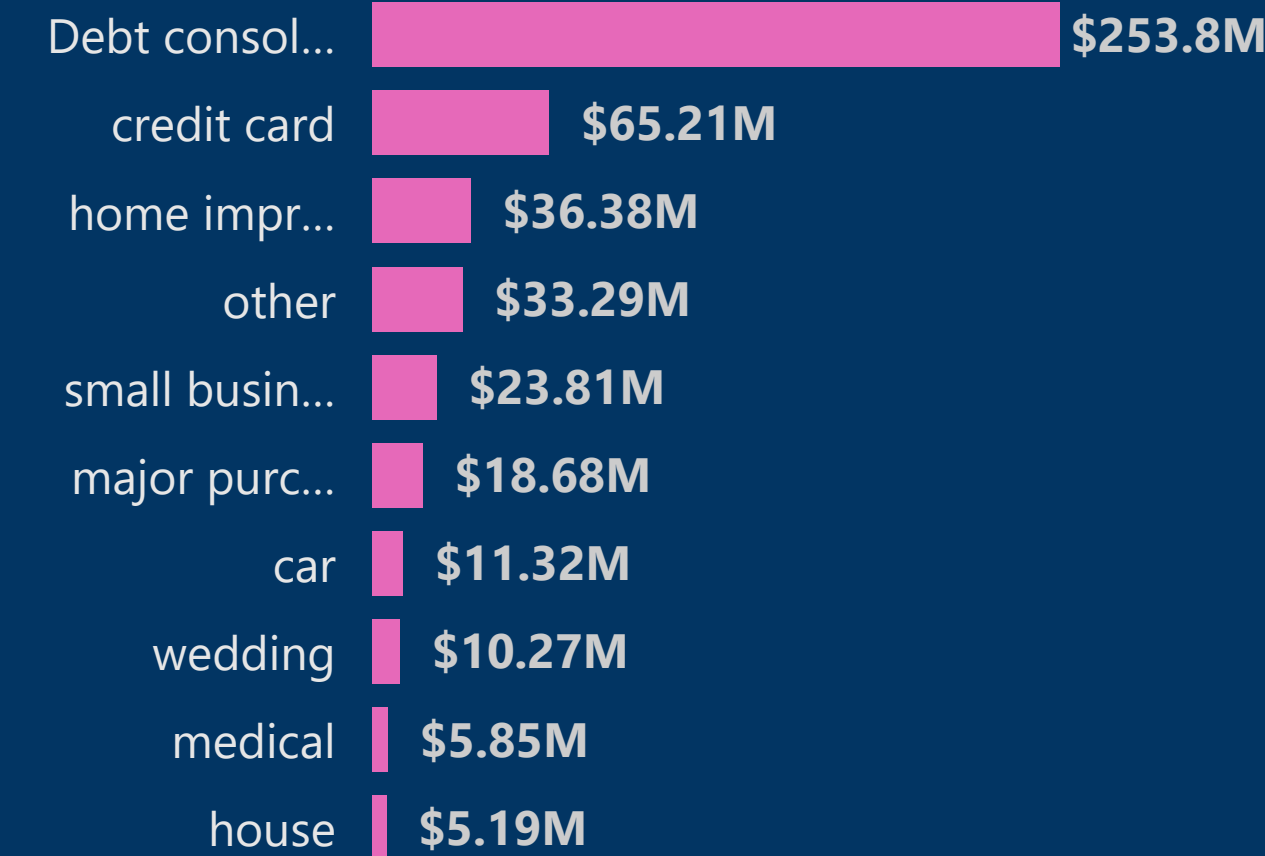
## Total Amount Received by term




## Total Amount Received by Employee Length



## Total Amount Received by Purpose



## Total Amount Received by Home Ownership





# BANK LOAN REPORT | DETAILS

Summary

Overview

Details

SELECT MEASURE

Total Amount Recei... ▾

STATE

All ▾

GRADE

All ▾

GOOD V BAD LOAN

All ▾

Total Loan Applications

38.6K

MTD

4.3K

MoM

6.9%

Total Funded Amount

\$435.8M

MTD

\$54.0M

MoM

13.0%

Total Amount Received

\$473.1M

MTD

\$58.1M

MoM

15.8%

Avg Interest Rate

12.0%

MTD

12.4%

MoM

3.5%

Avg DTI

13.3%

MTD

13.7%

MoM

2.7%

id	Home Ownership	Grade	Sub Grade	Issue Date	Funded Amount	Int Rate	Installment	Amount Received
54734	RENT	B	B4	09 August 2021	\$25,000	0.12	829.10	\$29,330
55742	RENT	B	B5	08 May 2021	\$7,000	0.11	228.22	\$8,216
57245	OWN	C	C2	10 March 2021	\$1,200	0.13	40.50	\$1,458
57416	RENT	C	C3	09 November 2021	\$10,800	0.14	366.86	\$13,208
58915	RENT	B	B3	08 April 2021	\$7,500	0.10	162.34	\$5,844
59006	MORTGAGE	C	C5	09 September 2021	\$3,000	0.14	102.92	\$3,705
61390	MORTGAGE	A	A5	10 February 2021	\$4,000	0.08	125.13	\$4,452
61419	RENT	D	D2	10 February 2021	\$5,600	0.15	194.02	\$6,475
62102	RENT	B	B1	10 April 2021	\$3,200	0.10	103.08	\$3,414
65426	MORTGAGE	B	B1	09 August 2021	\$4,000	0.11	131.22	\$2,755
65640	MORTGAGE	C	C2	08 May 2021	\$5,000	0.11	87.19	\$3,154
66431	RENT	B	B5	09 February 2021	\$2,525	0.12	84.12	\$3,028
66749	MORTGAGE	C	C4	08 December 2021	\$10,625	0.13	360.43	\$12,975
66943	RENT	B	B4	10 August 2021	\$2,800	0.11	61.57	\$3,144
66964	MORTGAGE	D	D3	08 June 2021	\$7,500	0.13	253.58	\$9,129
67503	MORTGAGE	A	A4	09 October 2021	\$10,000	0.09	316.11	\$11,280
68163	MORTGAGE	A	A3	10 February 2021	\$3,000	0.07	92.82	\$3,342
68381	RENT	A	A5	08 March 2021	\$6,625	0.09	209.54	\$7,542