



Data Analytics Social Buzz

Today's agenda

Project recap

Problem

The Analytics team

Process

Insights

Summary

Project Recap

Social Buzz is a fast growing technology
need to adapt quickly to it's global scale
has begun a 3 month POC focusing on
An audit of Social Buzz's big data p

Recommendations for a success
Analysis to find Social Buzz's top 5 m
categories of content

Problem

Over 100000 posts per day
500,000 pieces of content per
year!
How to capitalize on it when
there is so much?
Analysis to find Social Buzz's top 5
popular categories of content

Reduce

Reuse

Recycle

The Analytics team



Chief



Ma
S



Data Understanding

Pr

2

Data Cleaning

3

Data Modelling

4

Data Analysis

5

Uncover Ins

ts

6


1897

JANUA

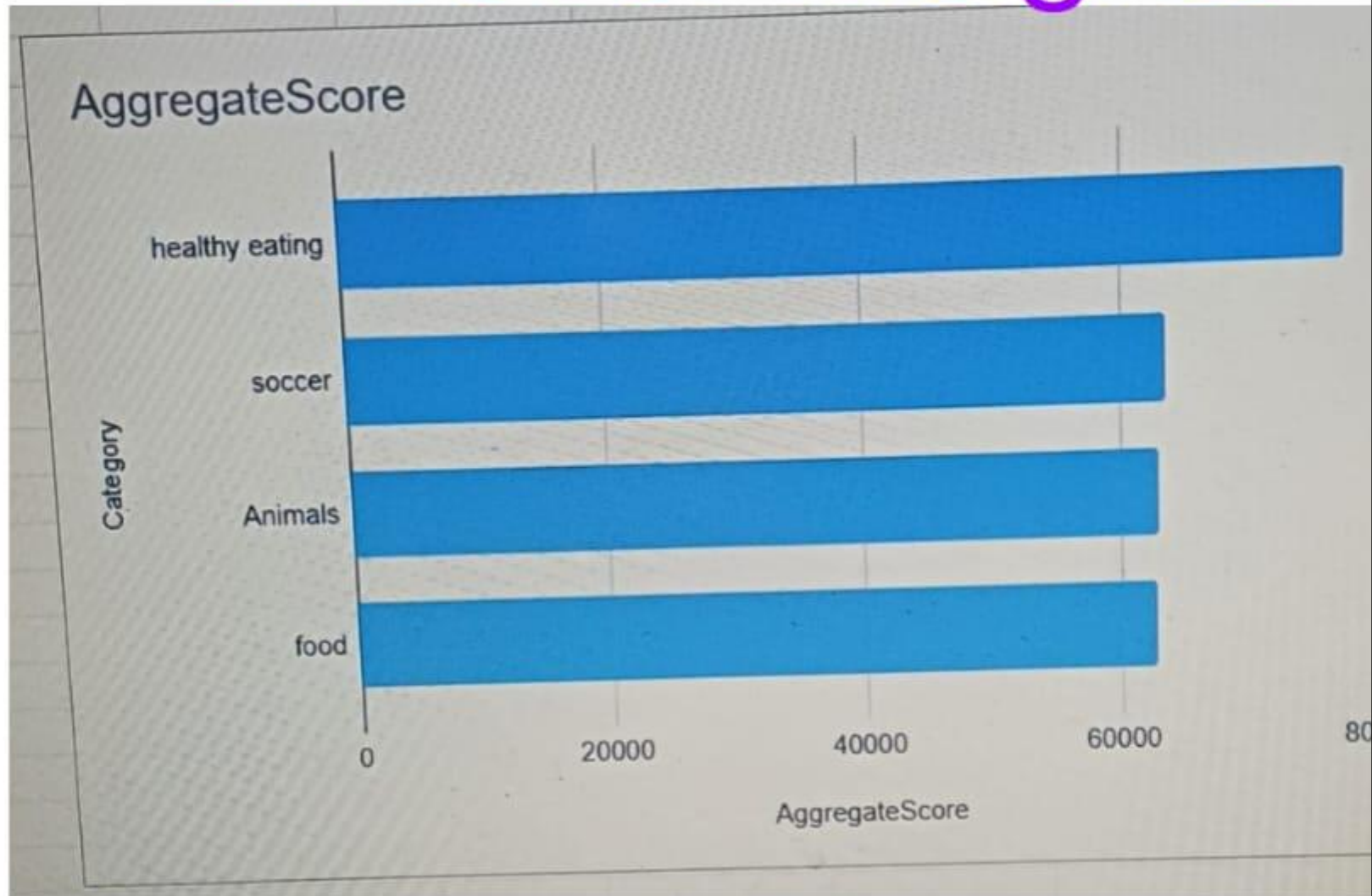
UE
ORIES

REACTIONS TO "ANIMAL"
POSTS

MONTH WITH
MOST POSTS



Uncover Insights

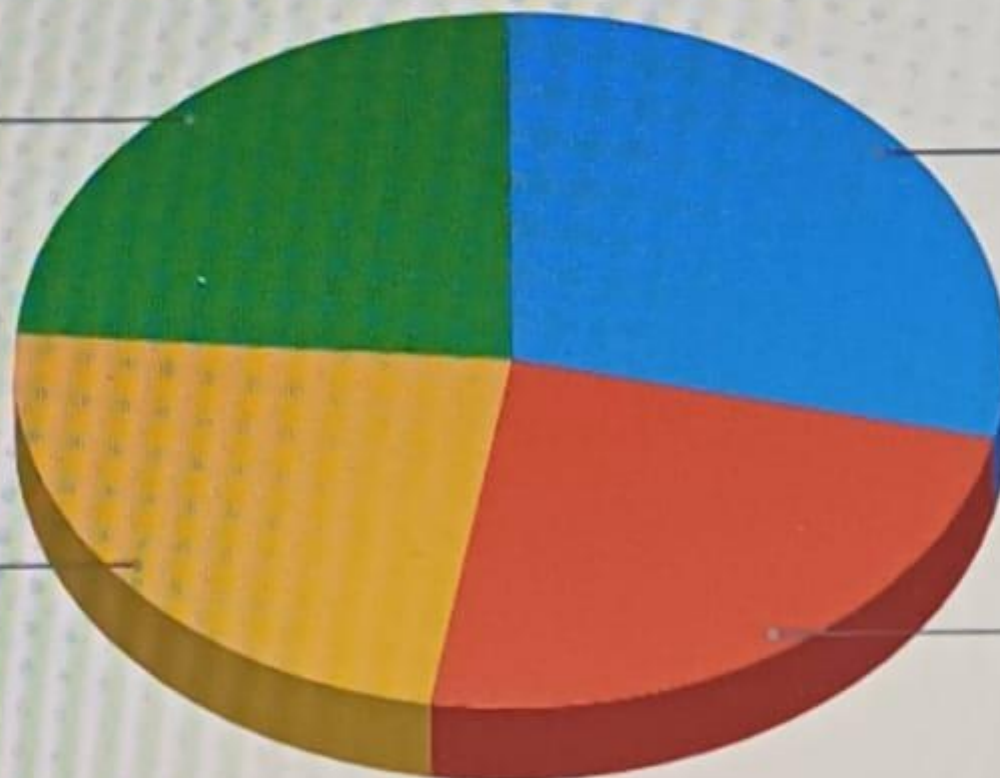


AggregateScore

food
23.6%

healthy e
2

Animals
23.7%



ary



ANALY

Animale and science p
content, showing that pe

"Mactual conte

INSIG

Food is a com Theme 5 c

Esting ranking the high
indication to the audience
could use this insight to

work with healthy ca

engage

NEXT S

This ad-hoc analysis is in
take this analysis into larg
real-time understanding

We how to



Thank you!

ANY QUESTIONS?