

Customer Sale Report

286.40K

Sales.Profit

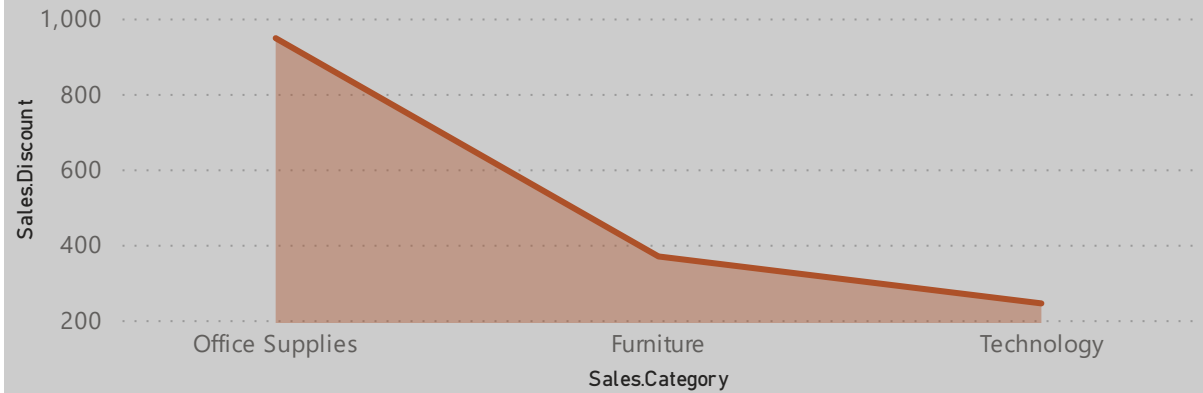
1.56K

Sales.Discount

38K

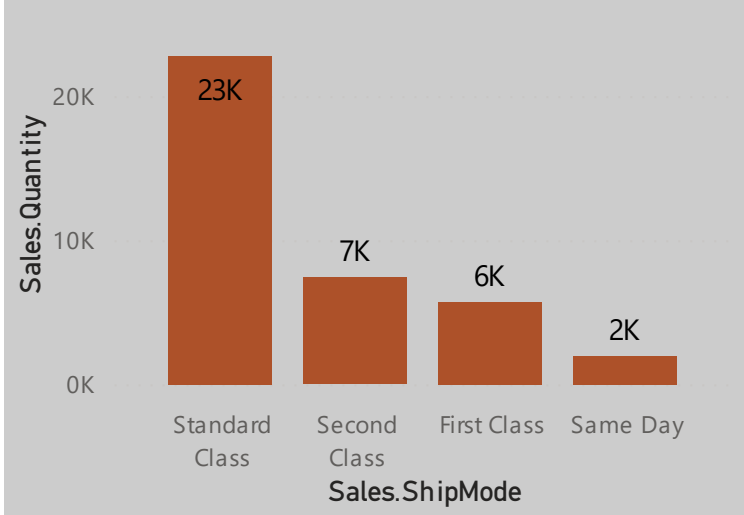
Sales.Quantity

Sales.Discount by Sales.Category

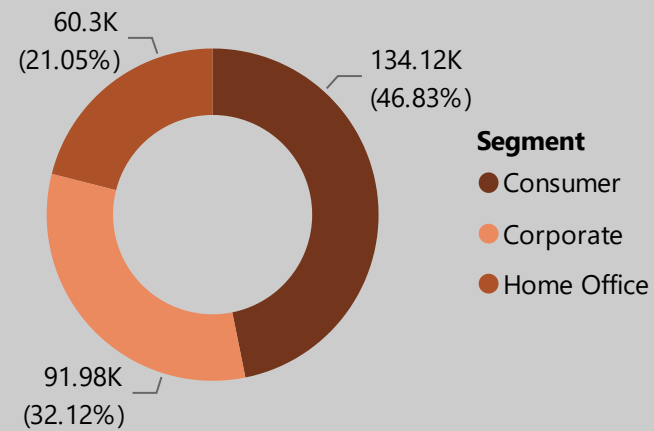


Sales.Category	Central	East	South	West	Total
Furniture	4,026.14	2,285.64	4,805.66	7,333.81	18,451.25
Office Supplies	29,018.12	33,731.96	14,414.80	45,326.00	1,22,490.88
Technology	30,565.40	58,586.63	10,955.07	45,348.56	1,45,455.66
Total	63,609.66	94,604.23	30,175.53	98,008.37	2,86,397.79

Sales.Quantity by Sales.ShipMode



Sales.Profit by Segment



City

- ☐ Select all
- ☐ Akron
- ☐ Albuquerque
- ☐ Allen
- ☐ Amarillo
- ☐ Apple Valley
- ☐ Arlington
- ☐ Arlington Heights
- ☐ Arvada
- ☐ Asheville
- ☐ Atlanta
- ☐ Auburn
- ☐ Aurora
- ☐ Austin
- ☐ Baltimore
- ☐ Belleville