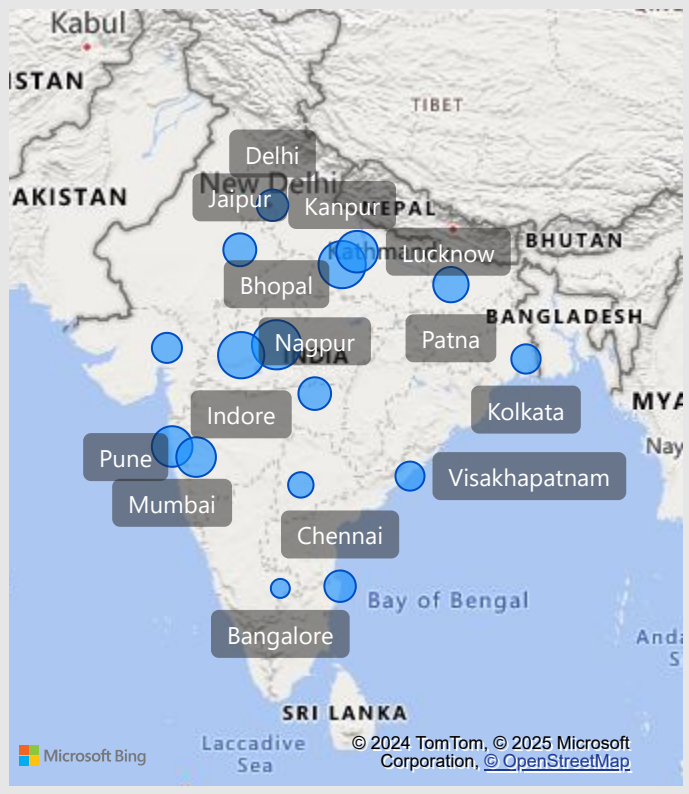


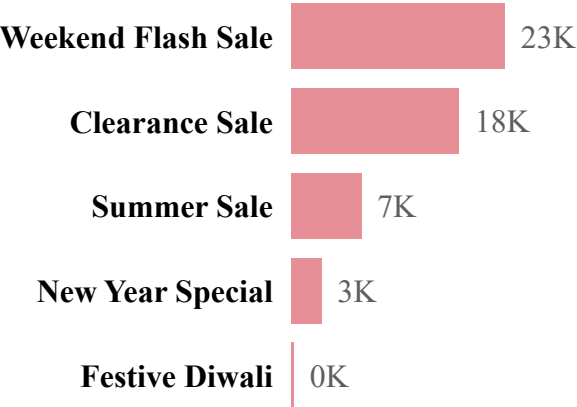
Sales by City



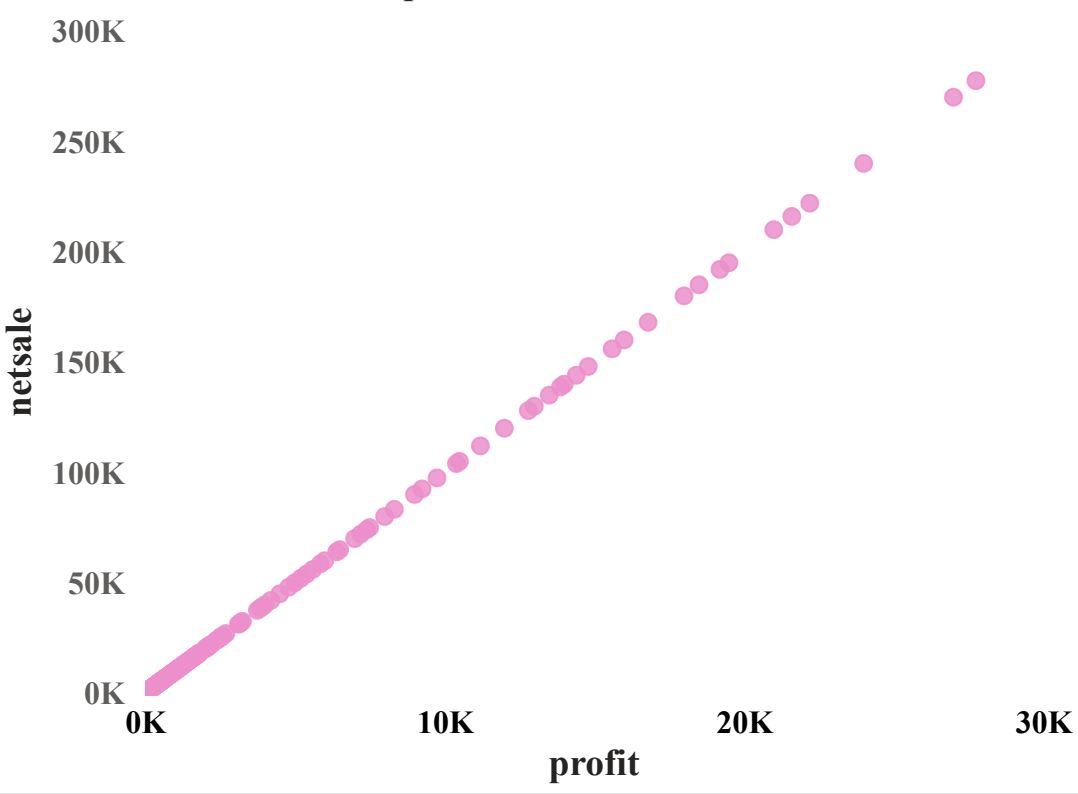
3510

Number of Orders

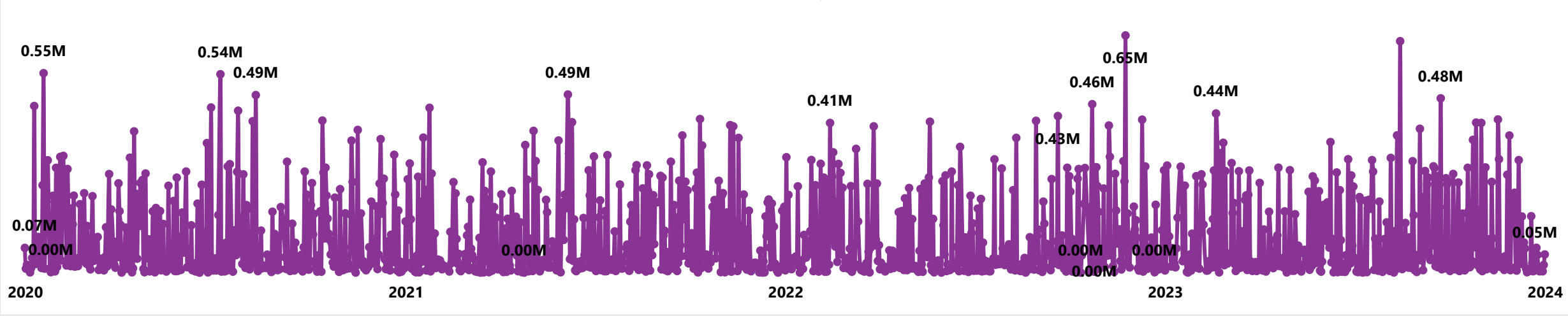
Average discount by Promotion Categories



profit V/s netsale



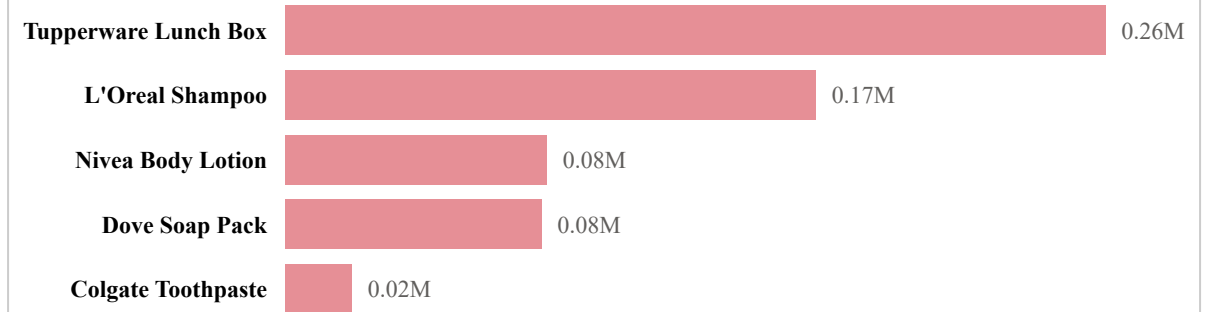
Sales Trends By Period



Top five Products of Sales



Bottom five Products of Sales



Top five Products of Quantity



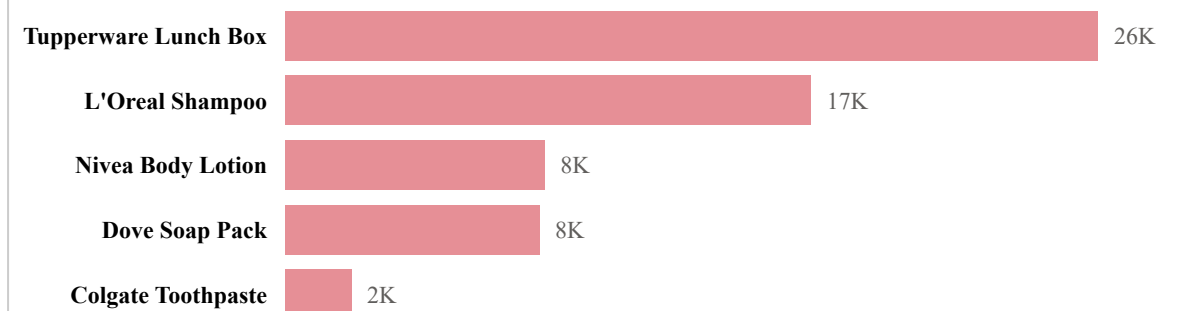
Bottom five Products of Quantity

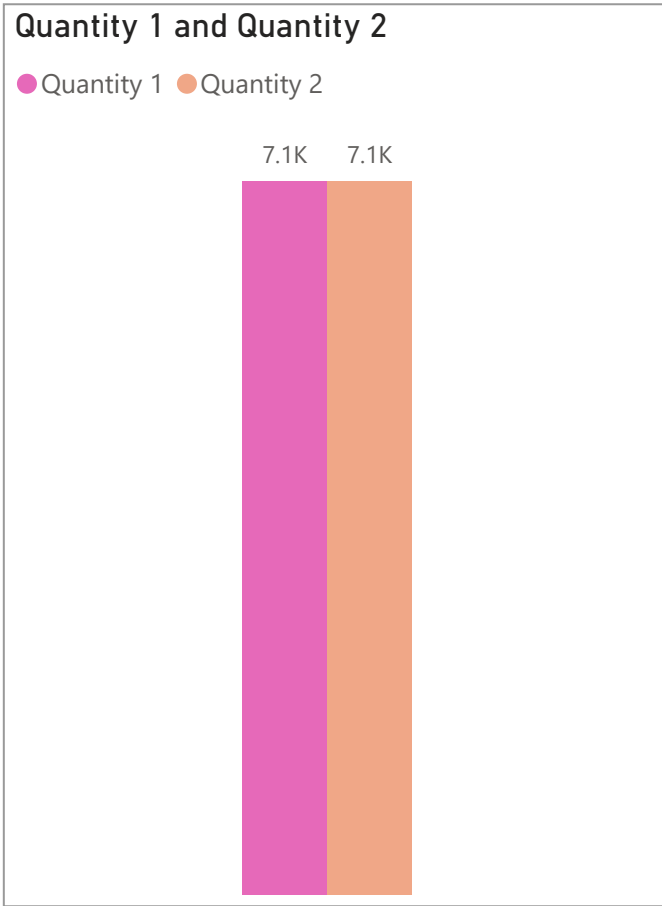
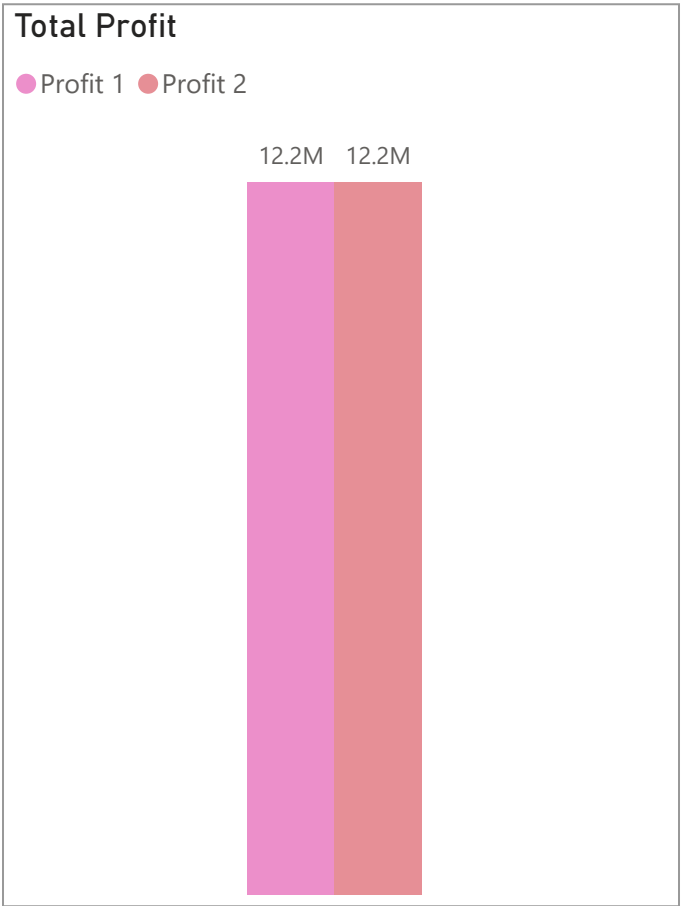
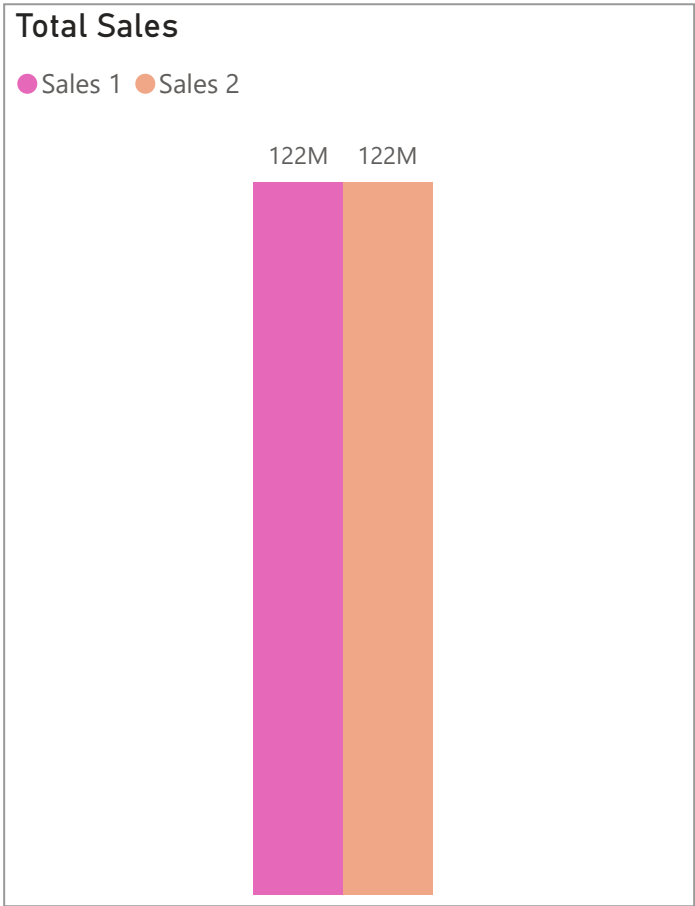
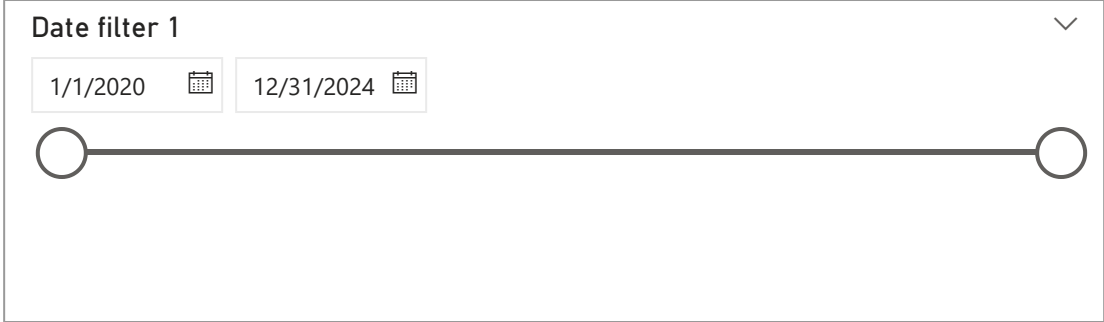


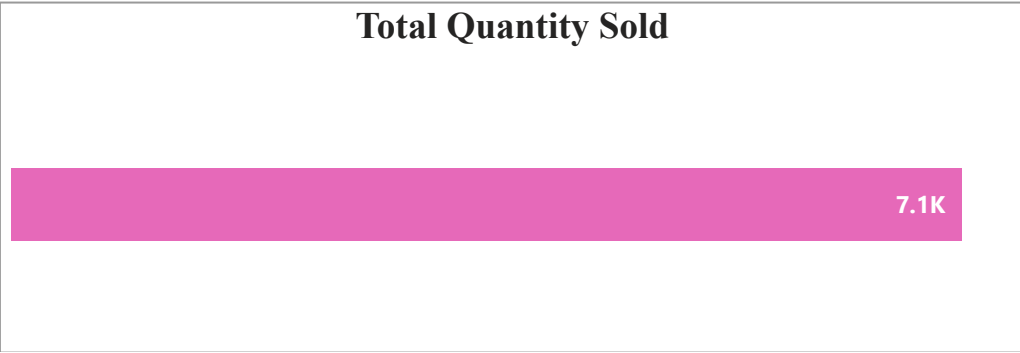

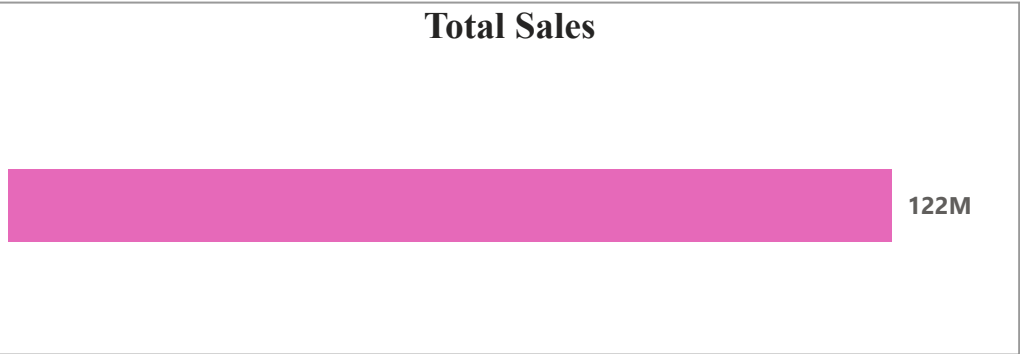



Top five Products of Profit



Bottom five Products of Profit







Date

1/1/20201/1/2024

Customer Name

☐ Aarav Singh☐ Aditi Patel☐ Aman Verma☐ Ananya Mehta☐ Aniket Sharma☐ Anjali Rao

Product Name

☐ Adidas Sneakers☐ American Tourister Suitcase☐ Apple iPhone 14☐ Apple MacBook Air☐ Bajaj Mixer Grinder☐ Borosil Glass Set

Promotion Name

☐ (Blank)☐ Clearance Sale☐ Festive Diwali☐ New Year Special☐ Summer Sale☐ Weekend Flash Sale

CustomerID	Order ID	Date (dd/mm/yyyy)	Discount	Discount percentage	netsale	Sum of Price per Unit	Product ID	profit	PromotionID	Total sales	Units Sold
1	29	Thursday, January 30, 2020	0.00	0	2,299.00	2299	P018	229.90	0	2299	1
1	59	Tuesday, February 11, 2020	0.00	0	4,497.00	1499	P011	449.70	0	4497	3
1	87	Friday, February 28, 2020	0.00	0	4,398.00	2199	P010	439.80	0	4398	2
1	160	Saturday, March 07, 2020	0.00	0	20,998.00	10499	P017	2,099.80	0	20998	2
1	207	Tuesday, March 17, 2020	0.00	0	5,998.00	2999	P012	599.80	0	5998	2
1	222	Monday, April 20, 2020	13,999.80	20	55,999.20	69999	P002	5,599.92	PR001	69999	1
1	268	Thursday, April 30, 2020	879.60	20	3,518.40	2199	P010	351.84	PR001	4398	2
1	310	Saturday, May 02, 2020	5,199.60	20	20,798.40	12999	P020	2,079.84	PR001	25998	2
1	424	Friday, May 22, 2020	2,599.80	20	10,399.20	12999	P020	1,039.92	PR001	12999	1
1	435	Monday, June 01, 2020	0.00	0	89,999.00	89999	P003	8,999.90	0	89999	1
1	496	Tuesday, June 02, 2020	0.00	0	47,997.00	15999	P013	4,799.70	0	47997	3
1	506	Monday, June 15, 2020	0.00	0	4,497.00	1499	P011	449.70	0	4497	3
1	553	Wednesday, June 24, 2020	0.00	0	4,497.00	1499	P011	449.70	0	4497	3
1	561	Sunday, June 28, 2020	0.00	0	10,497.00	3499	P009	1,049.70	0	10497	3
1	752	Saturday, July 18, 2020	199.50	50	199.50	399	P030	19.95	PR004	399	1
1	788	Thursday, July 30, 2020	0.00	0	10,998.00	5499	P008	1,099.80	0	10998	2
1	811	Tuesday, September 01, 2020	0.00	0	12,999.00	12999	P020	1,299.90	0	12999	1
1	820	Thursday, October 22, 2020	0.00	0	79,999.00	79999	P001	7,999.90	0	79999	1
1	882	Saturday, November 07, 2020	0.00	0	24,999.00	24999	P016	2,499.90	0	24999	1
1	894	Tuesday, December 08, 2020	0.00	0	89,999.00	89999	P003	8,999.90	0	89999	1
1	925	Wednesday, December 16, 2020	0.00	0	5,997.00	1999	P033	599.70	0	5997	3
Total						61861040					