

HR ANALYTICS DASHBOARD

Education All

Active Employees

517

Attrition Count

89

Attrition Rate

14.69%

Average Age

37

Employee Count

606

Attrition By Gender

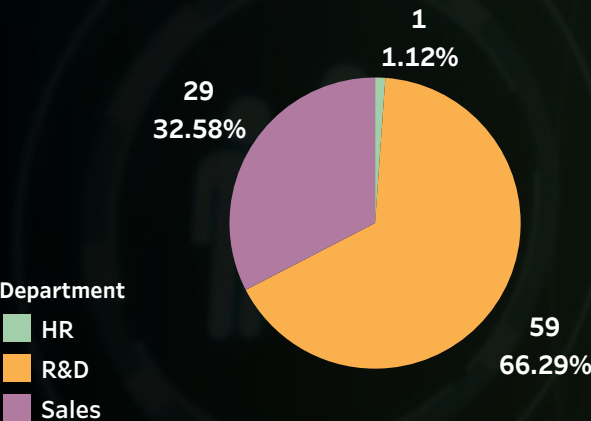
Fema..

38

Male

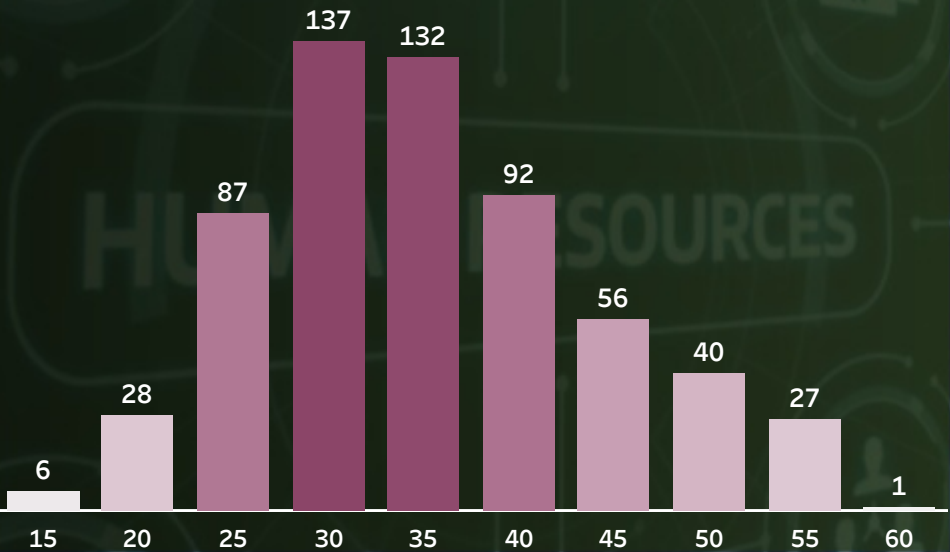
51

Department-wise Attrition



No. of Employees by Age Group

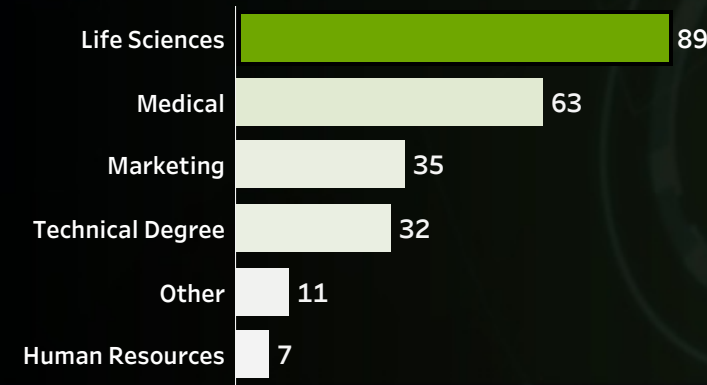
Bin size
5



Job Satisfaction Rating

Job Role	Job Satisfaction				Grand To..
	1	2	3	4	
Healthcare Representati..	10	7	21	22	60
Human Resources	2	1	5	5	13
Laboratory Technician	26	17	35	41	119
Manager	8	11	10	11	40
Manufacturing Director	9	19	24	19	71
Research Director	7	10	8	11	36
Research Scientist	24	20	42	47	133
Sales Executive	21	12	36	38	107
Sales Representative	6	4	7	10	27
Grand Total	113	101	188	204	606

Education Field wise Attrition



Attrition Rate by Gender for different Age Groups

