

224.13K

Total Sales

Region

- ☐ Central
- ☐ East
- ☐ South
- ☐ West

Sum of Sales by Order Date



163.41

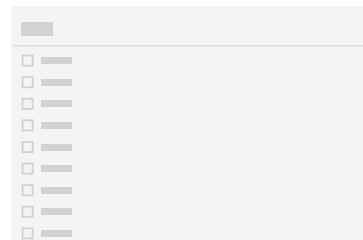
Segment

- ☐ Consumer
- ☐ Corporate
- ☐ Home Office

Category

- ☐ Furniture
- ☒ Office Supplies
- ☐ Technology

Select or drag fields to populate this visual



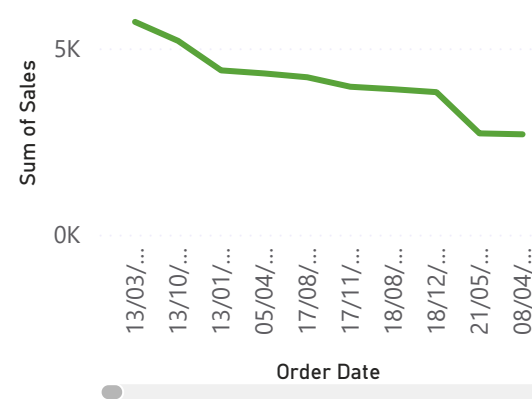
Order Date

- 01/02/2017
- 01/03/2016
- 01/04/2015
- 01/04/2017
- 01/04/2018
- 01/05/2016
- 01/06/2015
- 01/06/2016
- 01/06/2018
- 01/07/2015
- 01/08/2015
- 01/08/2017




Sum of Sales by Order Date and Category

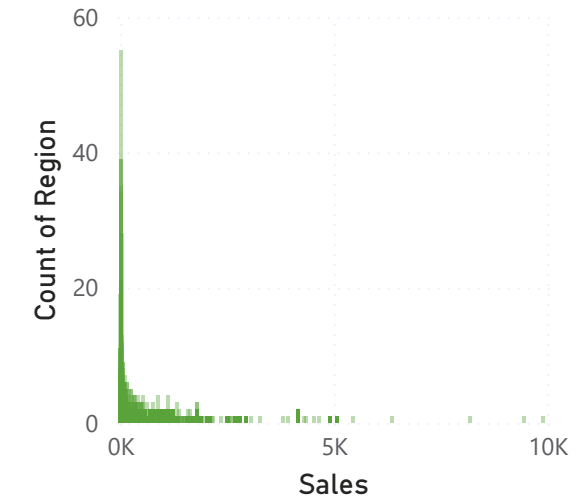
Category ● Office Supplies



Count of Category by Sales



Count of Region by Sales



Count of Category by Segment

