

Super Store Sales Dashboard

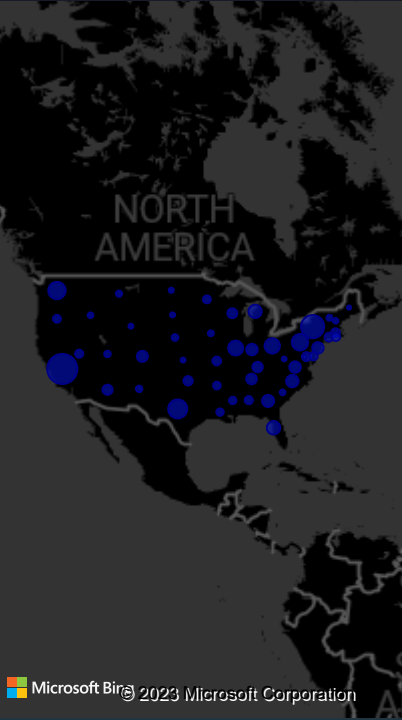
Central

East

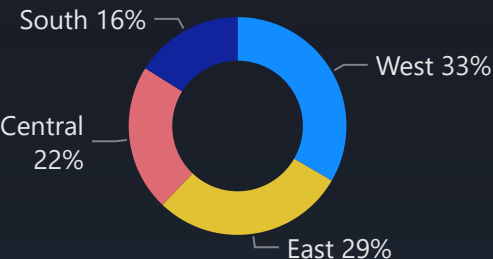
South

West

Sum of Sales and Profit by State



Sum of Sales by Region



Sales

1.6M

Quantity

22K

Profit

175K

AvgDelivery

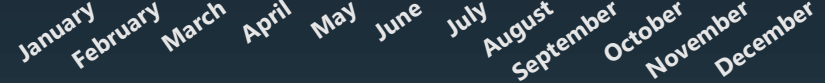
4

Monthly Sales by Year

Year ● 2019 ● 2020

0.2M

0.0M



Sum of Sales by Ship Mode

Standard Class

0.33M

Second Class

0.11M

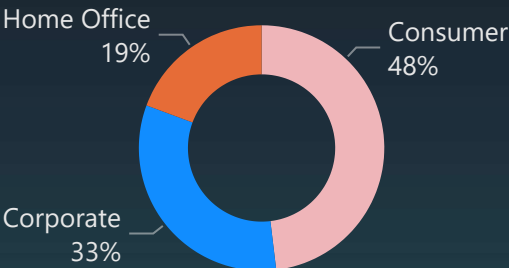
First Class

0.08M

Same Day

0.03M

Sum of Sales by Segment



Monthly Profit by Year

Year ● 2019 ● 2020

20K

0K



Sum of Sales by Sub-Category

Phones

0.20M

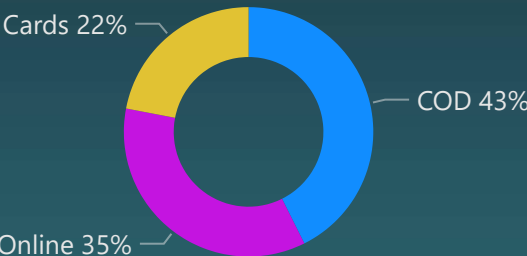
Chairs

0.18M

Binders

0.17M

Sum of Sales by Payment Mode



Sum of Sales by Category

Office Sup...

0.64M

Technology

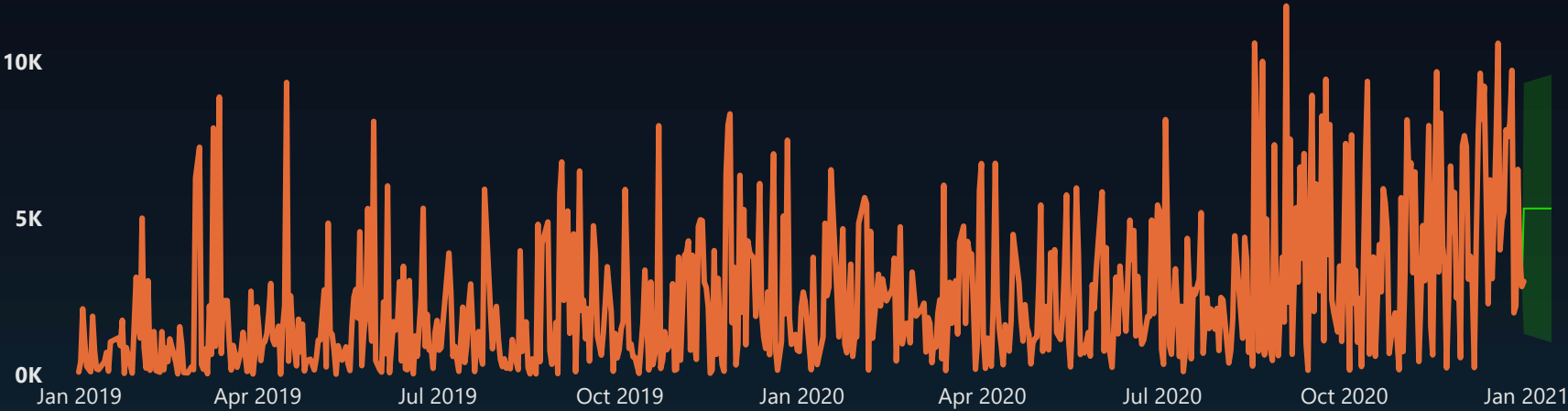
0.47M

Furniture

0.45M

Super Store Sales Forecast - 15 Days Forecast

Sales Forecast - 15 Days



Sales Forecast - 15 Days



Sum of Sales by State

