

Sales Analysis Report

68K

Total Order Quantity

154.57M

Total Revenue

96.78M

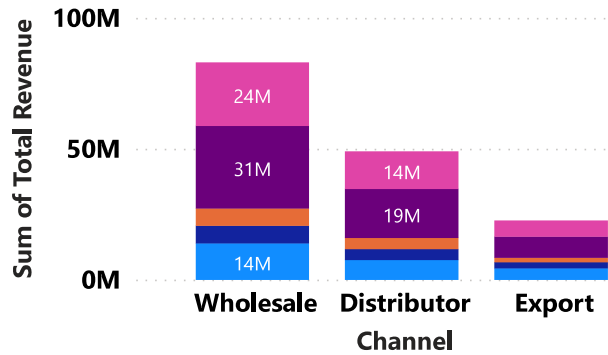
Total Cost

143.13M

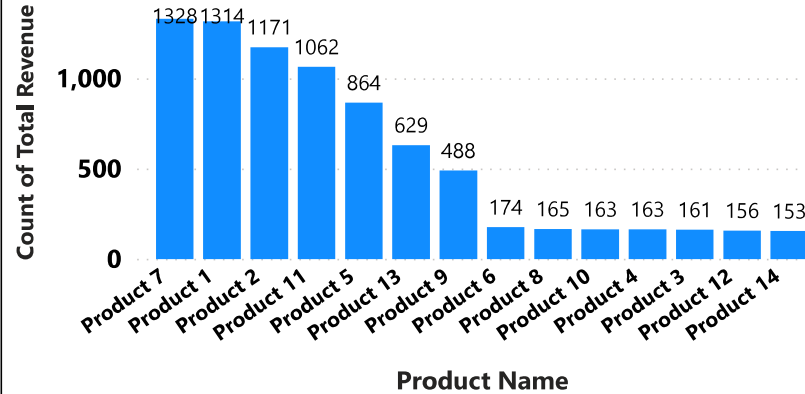
Total Profit

Total Revenue by Channel and Currency Code

Currency Code ● AUD ● EUR ● GBP ● NZD ● USD



Count of Total Revenue by Product Name



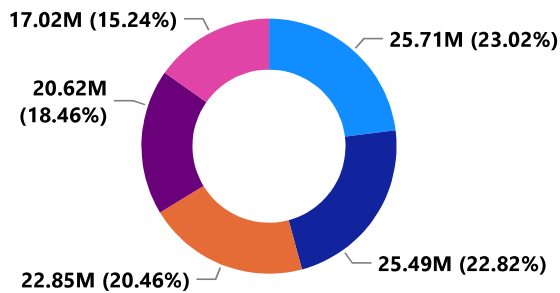
Channel

All

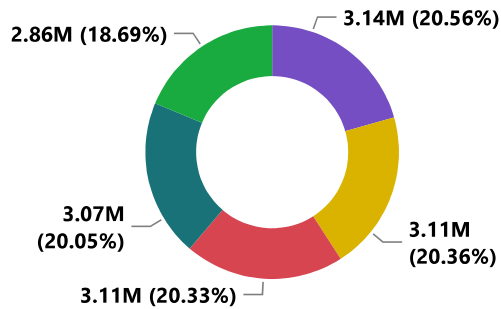
OrderDate

1/1/2017 12/12/2019

Top 5 Product Name



Below Top 5 Product Name



Total Revenue by City

