

Story 1

KPI	Model Specification	Battery Type Distribution	Model-share	Brand Price Comparison	Country wise best selling smartphone	Annual Revenue
-----	---------------------	------------------------------	-------------	---------------------------	---	-------------------



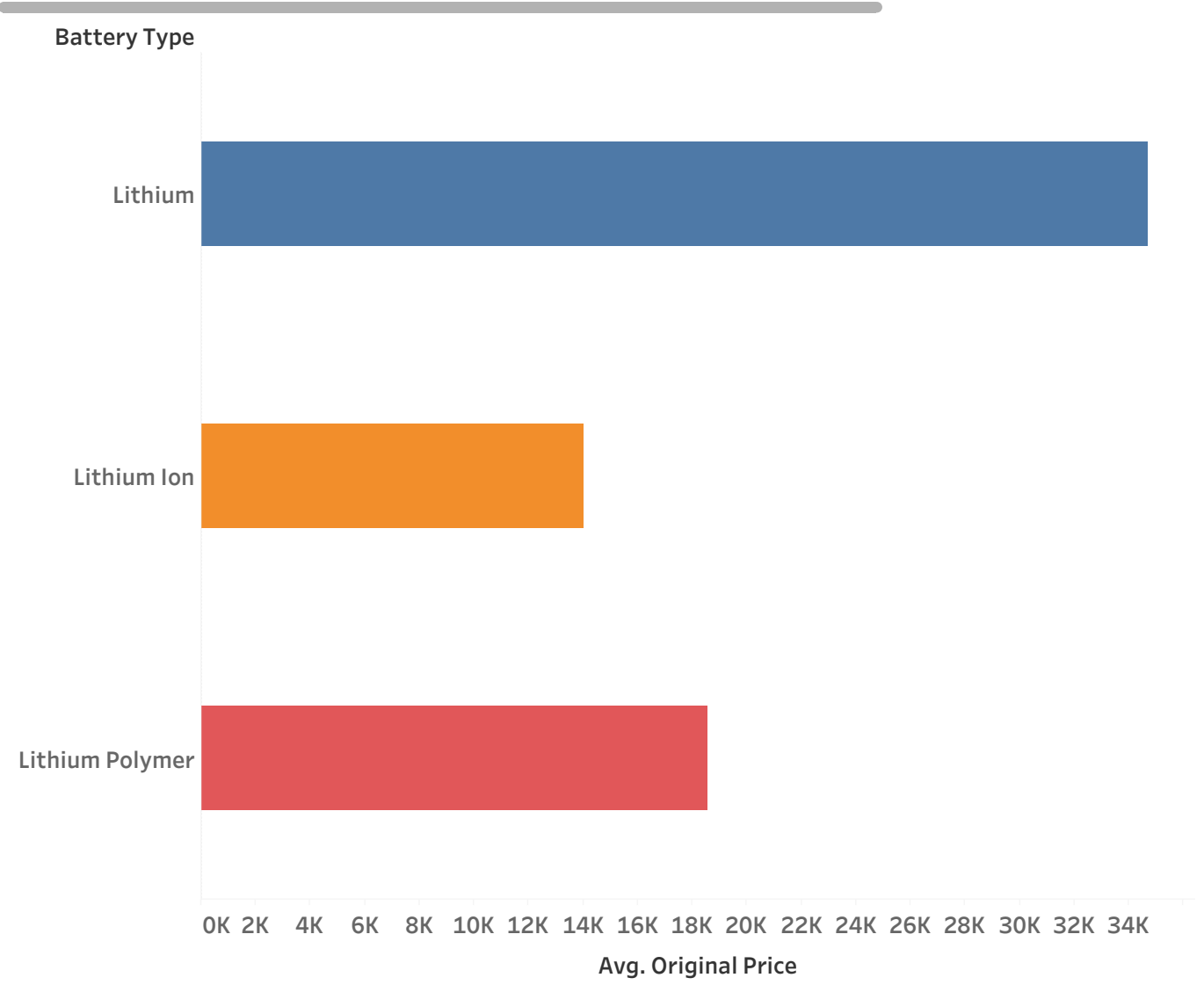
Brand	Discount Percent..	Mrp	Star Rating	Sale Price	Sales dif ference
Apple	0	77,000	5	77,000	0

Story 1

KPI	Model Specification	Battery Type Distribution	Model-share	Brand Price Comparison	Country wise best selling smartphone	Annual Revenue
						<div>Colour Multiple values</div> <div>Brand APPLE</div> <div>Colour Black Blue</div>
APPLE IPHONE 11	A Bionic Chip	12MP	12MP + 12MP	Black	92,800	
APPLE IPHONE 12	A Bionic Chip with Next Generation Neural Engine	12MP	12MP + 12MP	Black	199,700	
				Blue	59,900	
APPLE IPHONE 12 MINI	A Bionic Chip with Next Generation Neural Engine	12MP	12MP + 12MP	Black	74,900	
				Blue	74,900	
APPLE IPHONE 13	A Bionic Chip	12MP	12MP + 12MP	Blue	149,800	
APPLE IPHONE 14	A Bionic Chip, Core	12MP	12MP + 12MP	Blue	189,800	
APPLE IPHONE 14 PLUS	A Bionic Chip, Core	12MP	12MP + 12MP	Blue	99,900	

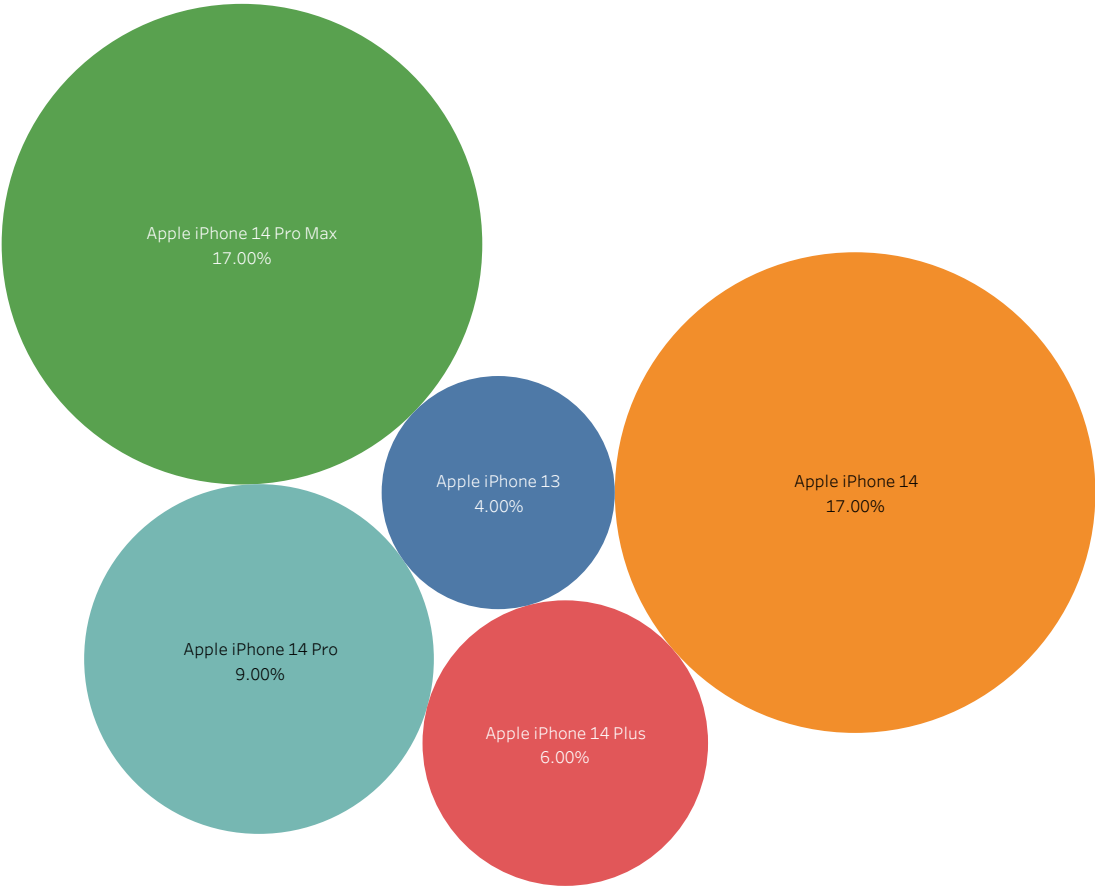
Story 1

KPI	Model Specification	Battery Type Distribution	Model-share	Brand Price Comparison	Country wise best selling smartphone	Annual Revenue
-----	---------------------	---------------------------	-------------	------------------------	--------------------------------------	----------------



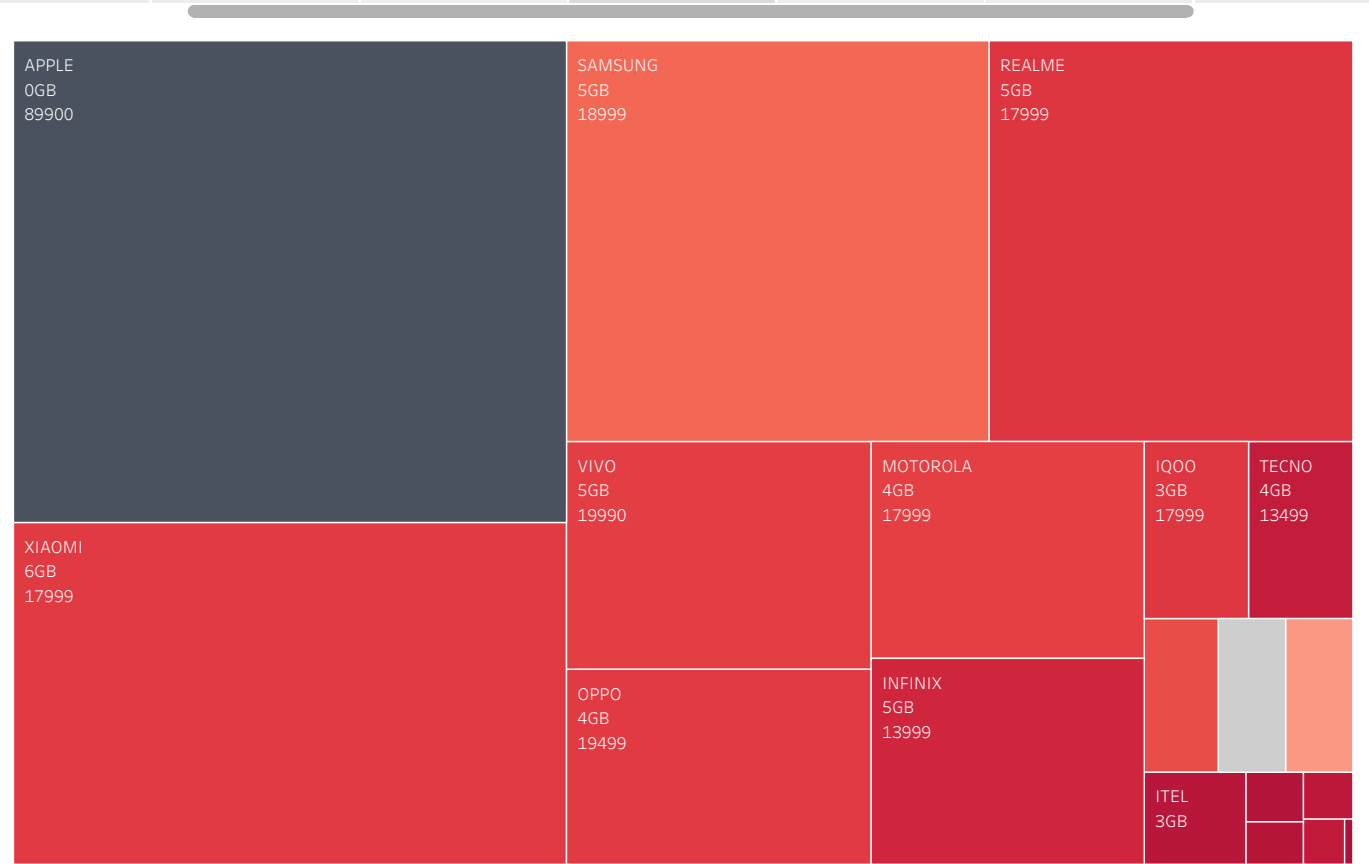
Story 1

KPI	Model Specification	Battery Type Distribution	Model-share	Brand Price Comparison	Country wise best selling smartphone	Annual Revenue
-----	---------------------	---------------------------	-------------	------------------------	--------------------------------------	----------------



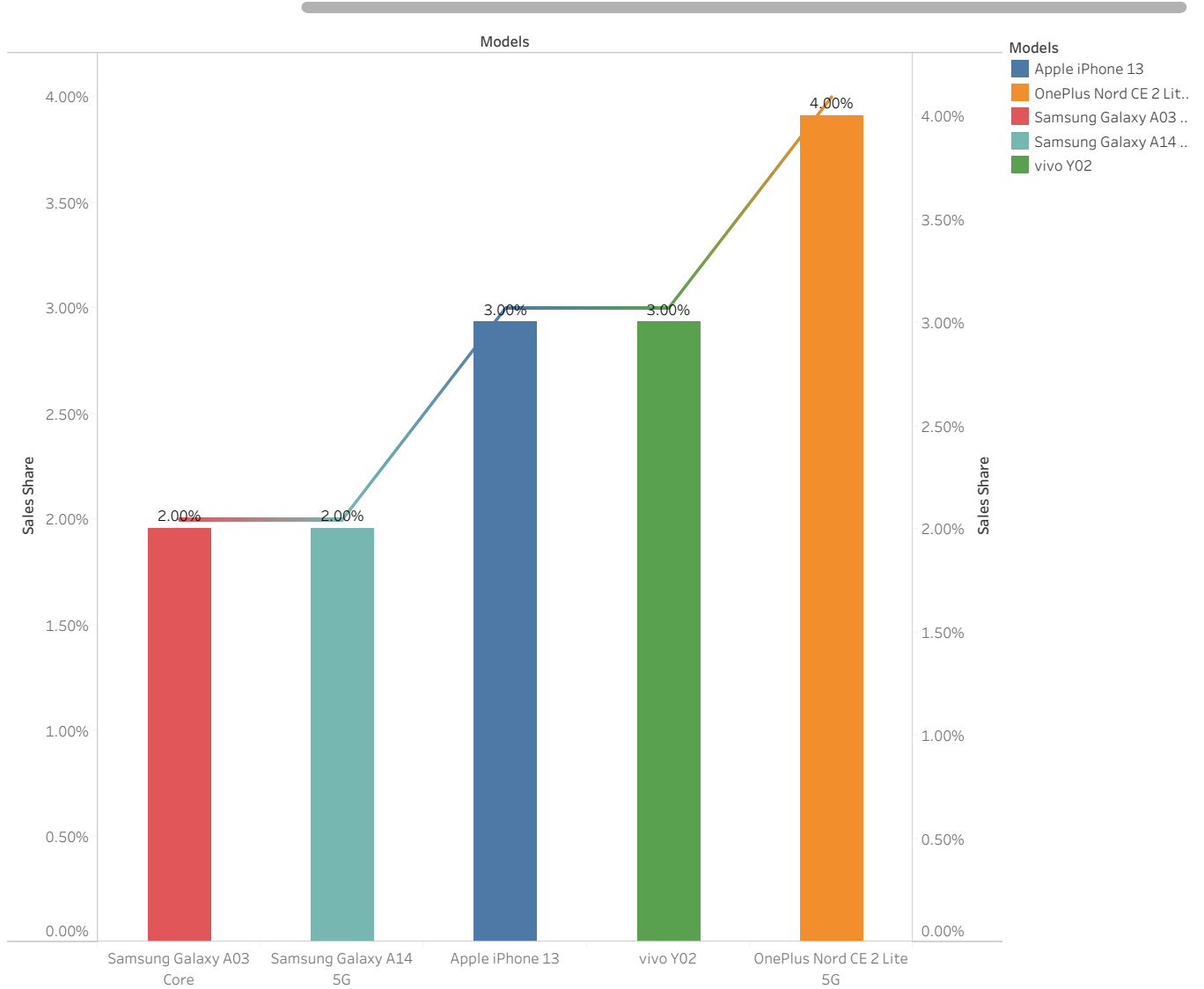
Story 1

Model Specification	Battery Type Distribution	Model-share	Brand Price Comparison	Country wise best selling smartphone	Annual Revenue	Text Table for yearly KPI
---------------------	---------------------------	-------------	------------------------	--------------------------------------	----------------	---------------------------



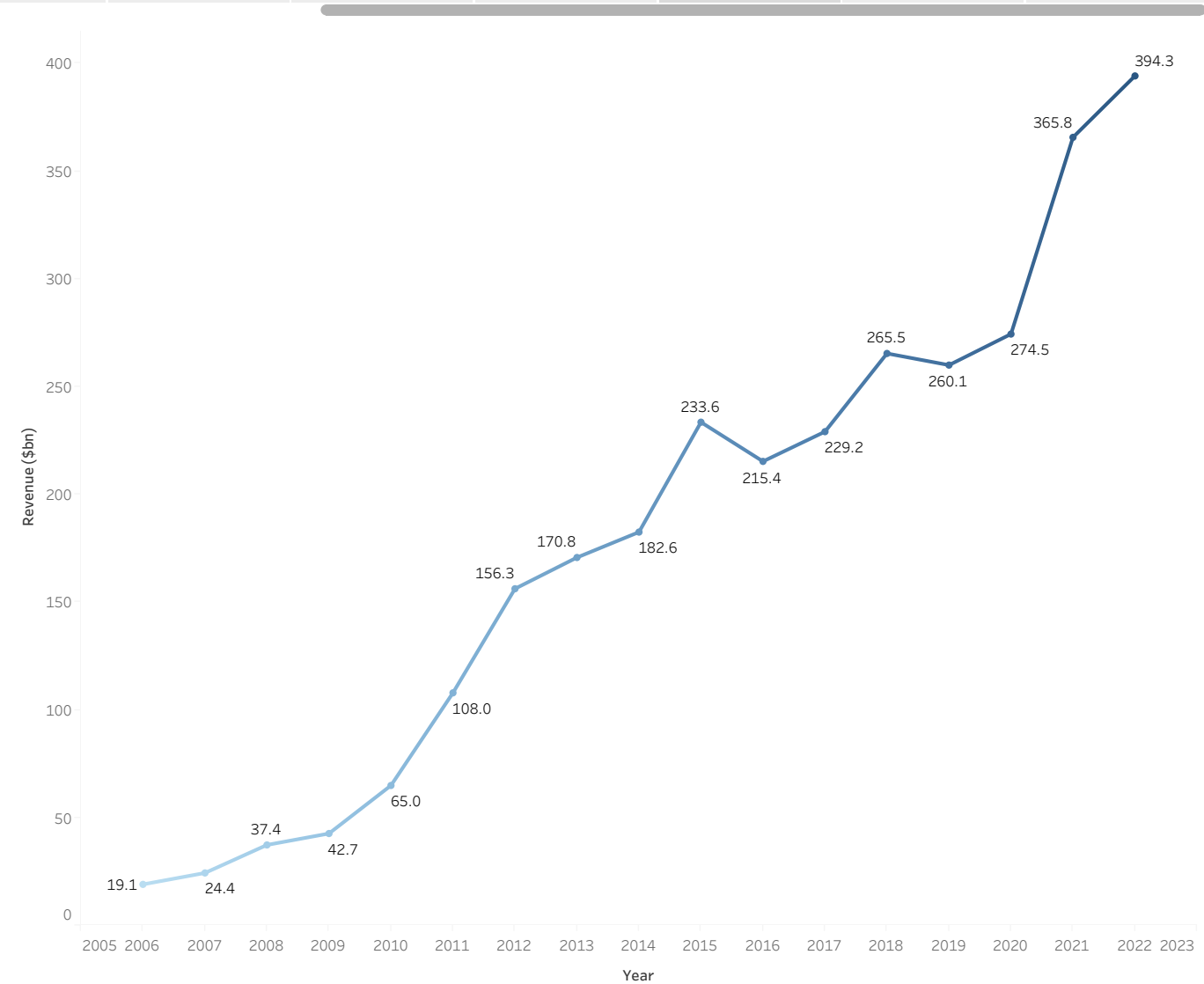
Story 1

Battery Type Distribution	Model-share	Brand Price Comparison	Country wise best selling smartphone	Annual Revenue	Text Table for yearly KPI	Global Market Share
---------------------------	-------------	------------------------	--------------------------------------	----------------	---------------------------	---------------------




Story 1

Battery Type Distribution	Model-share	Brand Price Comparison	Country wise best selling smartphone	Annual Revenue	Text Table for yearly KPI	Global Market Share
---------------------------	-------------	------------------------	--------------------------------------	----------------	---------------------------	---------------------



Story 1

Battery Type Distribution	Model-share	Brand Price Comparison	Country wise best selling smartphone	Annual Revenue	Text Table for yearly KPI	Global Market Share
------------------------------	-------------	---------------------------	---	----------------	------------------------------	---------------------



Story 1

Battery Type Distribution	Model-share	Brand Price Comparison	Country wise best selling smartphone	Annual Revenue	Text Table for yearly KPI	Global Market Share
------------------------------	-------------	---------------------------	---	----------------	------------------------------	---------------------

