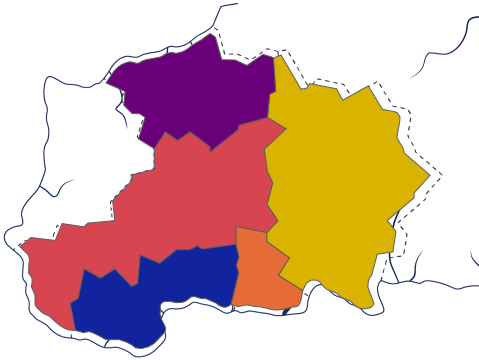


# Maji Ndogo Report

## National Water Survey Results



% Population  
Access to Basic  
water

34%

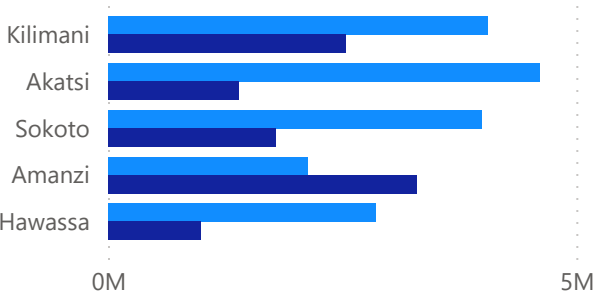
Total Budget (USD):

147M

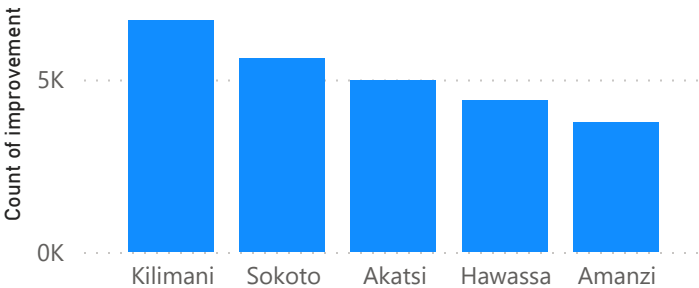
% Improvement

+64%

location\_type ● Rural ● Urban



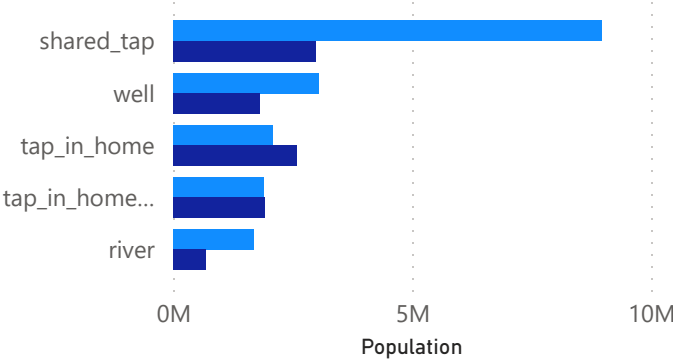
Count of improvement by province\_name



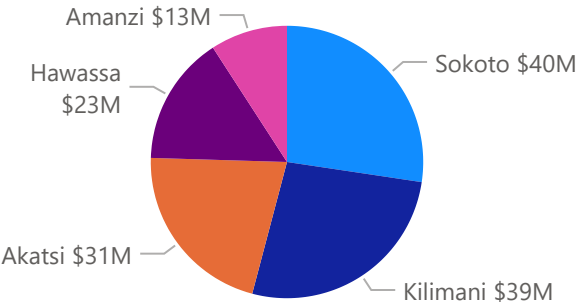
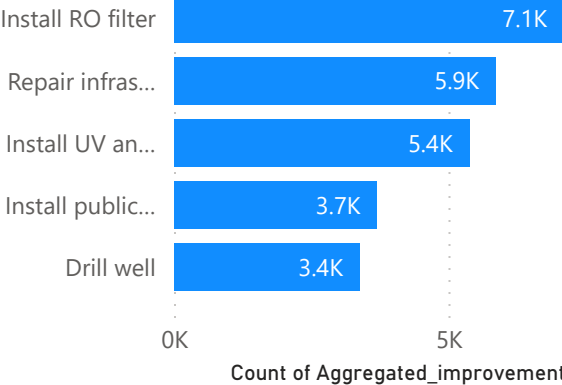
Province Improvement

Province	Population	Qty	Budget
Akatsi	5993306	4963	\$31 355 075
Amanzi	5431826	3748	\$13 428 275
Hawassa	3843810	4384	\$22 553 325
Kilimani	6584764	6700	\$39 249 225
Sokoto	5774434	5603	\$40 151 475
Total	27628140	25398	\$146 737 375

location\_type ● Rural ● Urban

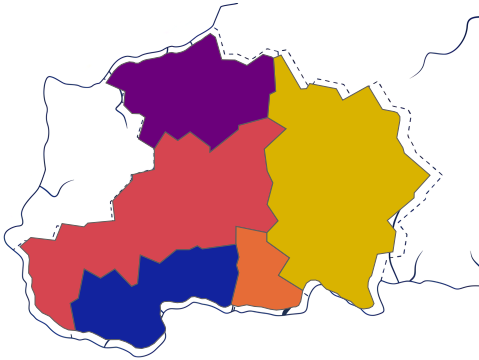


Aggregated\_improvements



# Maji Ndogo Report

## National Water Survey Results



% Population  
Access to Basic  
water

34%

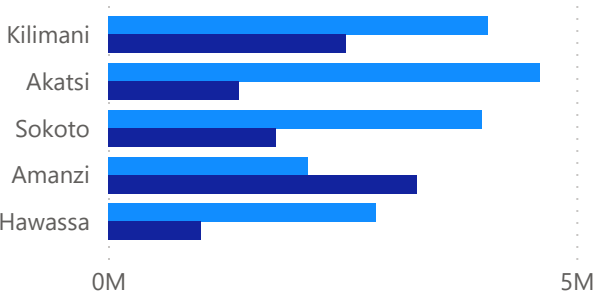
Total Budget (USD):

147M

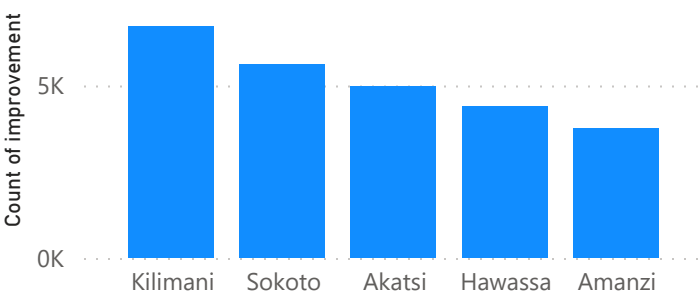
% Improvement

+64%

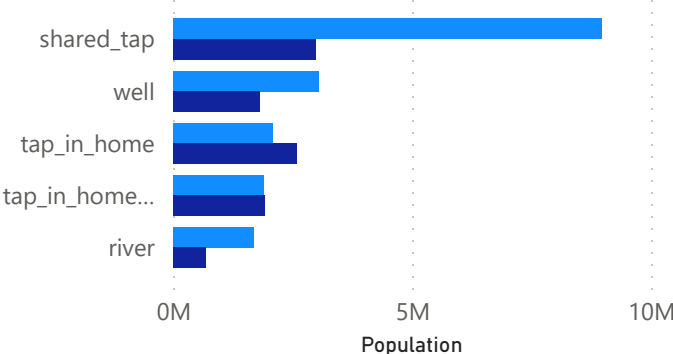
location\_type ● Rural ● Urban



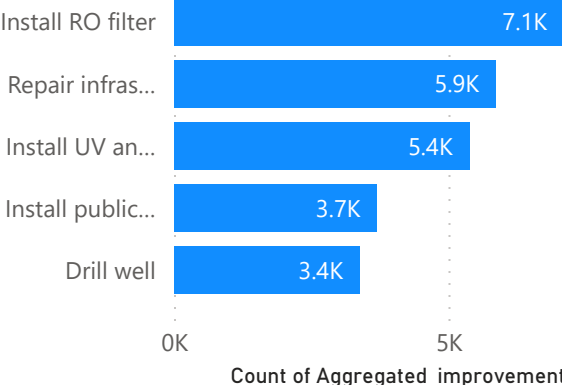
Count of improvement by province\_name



location\_type ● Rural ● Urban



Aggregated\_improvements



Province

Improvement

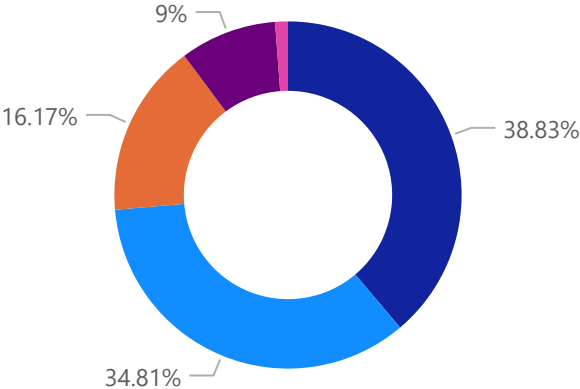
Improvements	Qty	Budget
Diagnose local infrastructure	5856	\$2 554 475
Drill well	3379	\$38 862 000
Install 1 taps nearby	1037	\$2 862 000
Install 2 taps nearby	307	\$1 654 000
Install 3 taps nearby	300	\$2 502 000
Install 4 taps nearby	342	\$3 760 000
Install 5 taps nearby	308	\$4 220 000
Install 6 taps nearby	282	\$4 626 000
Install 7 taps nearby	360	\$6 895 000
Install 8 taps nearby	760	\$16 504 000
Install RO filter	7093	\$39 965 100
Install UV and RO filter	5374	\$22 332 800
Total	25398	\$146 737 375



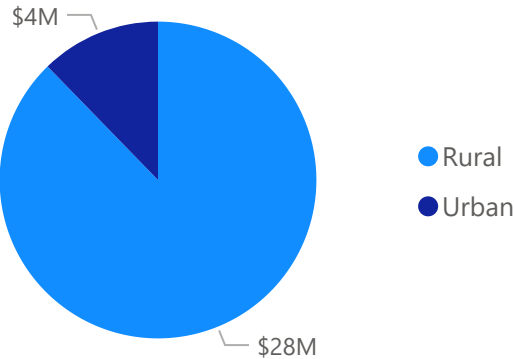
# Maji Ndogo: Akatsi Report

## Provincial Water Survey Results

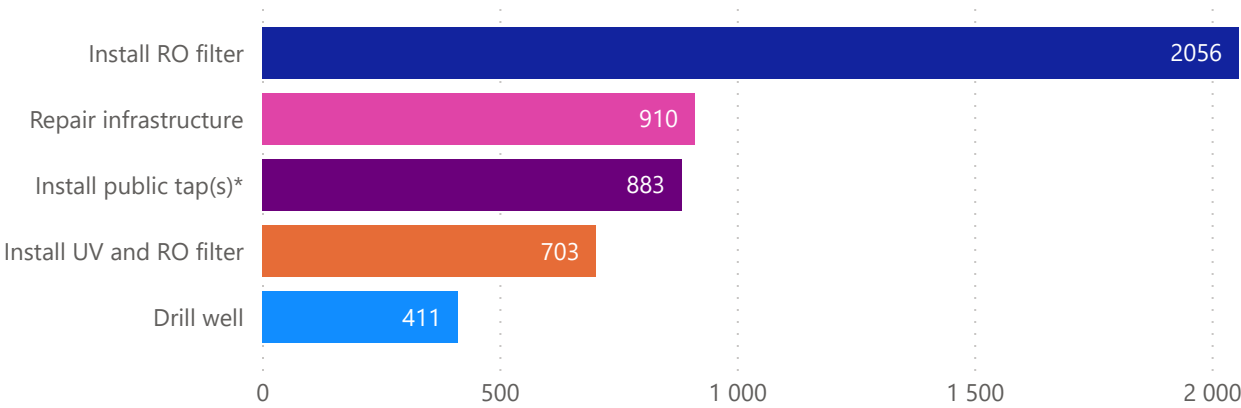
Budget Allocation



Rural/Urban Spending



Improvements



Town Name	Population	Count of Improvement	Budget	Cost/Citizen
Rural	4602096	3545	\$27 504 825	\$5.98
Lusaka	568068	575	\$1 540 250	\$2.71
Harare	419920	422	\$1 121 200	\$2.67
Kintampo	403222	421	\$1 188 800	\$2.95
Total	5993306	4963	\$31 355 075	\$5.23

Aggregated Improvements	Qty	Budget
Drill well	411	\$5 070 250
Install public tap(s)*	883	\$10 916 000
Install RO filter	2056	\$12 173 700
Install UV and RO filter	703	\$2 820 800
Repair infrastructure	910	\$374 325
Total	4963	\$31 355 075

Total Budget (USD):

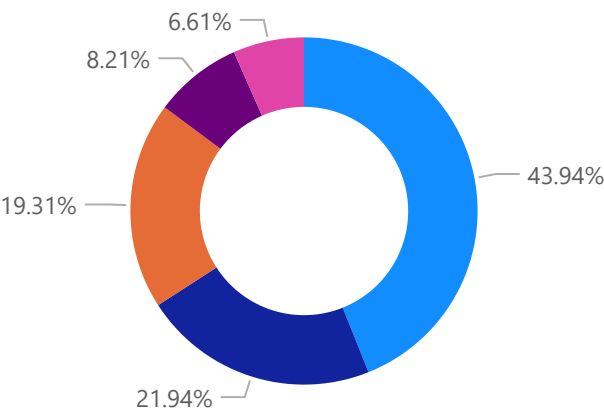
\$31 355 075



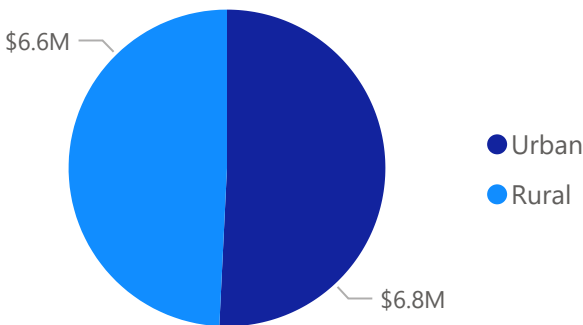
# Maji Ndogo: Amanzi Report

## Provincial Water Survey Results

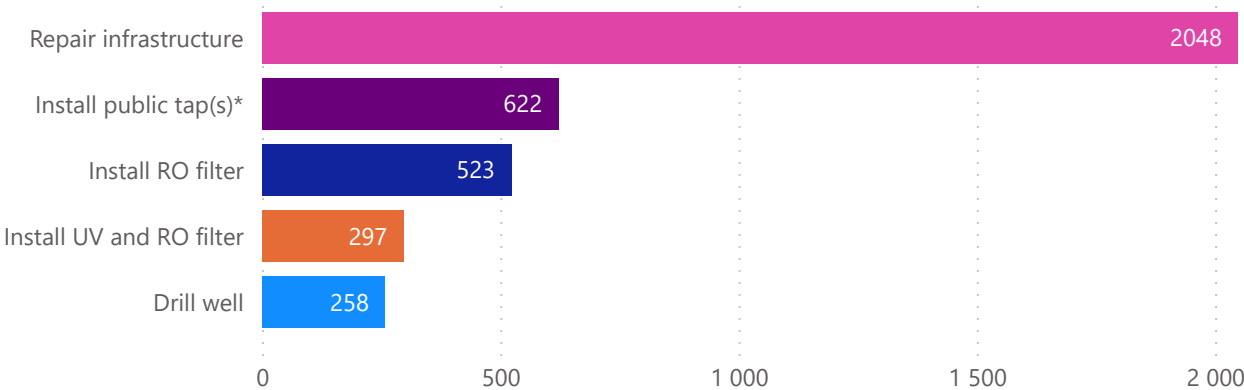
Budget Allocation



Rural/Urban Spending



Improvements



Town Name	Population	Count of Improvement	Budget	Cost/Citizen
Rural	2135046	1702	\$6 610 425	\$3.10
Asmara	834026	503	\$1 722 900	\$2.07
Dahabu	747662	200	\$1 251 750	\$1.67
Pwani	497522	296	\$905 500	\$1.82
Amina	458596	589	\$1 286 100	\$2.80
Bello	385324	246	\$960 300	\$2.49
Abidjan	373650	212	\$691 300	\$1.85
Total	5431826	3748	\$13 428 275	\$2.47

Aggregated Improvements	Qty	Budget
Drill well	258	\$2 592 500
Install public tap(s)*	622	\$5 900 000
Install RO filter	523	\$2 946 300
Install UV and RO filter	297	\$1 102 400
Repair infrastructure	2048	\$887 075
Total	3748	\$13 428 275

Total Budget (USD):

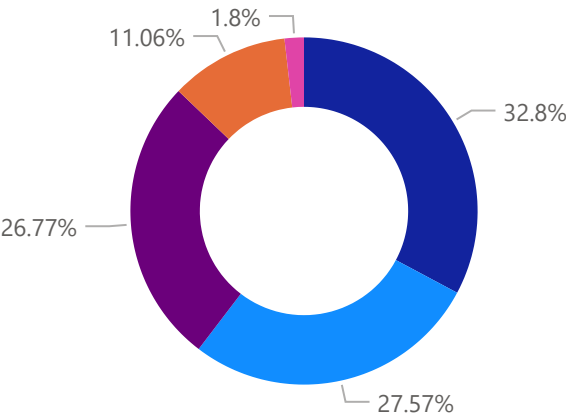
\$13 428 275



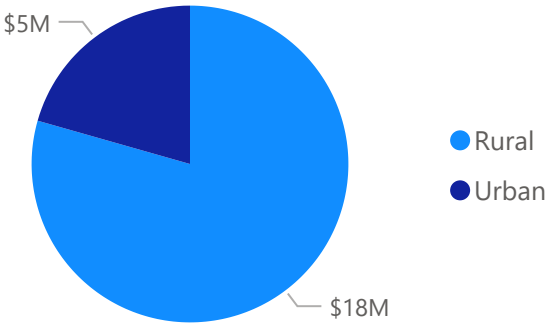
# Maji Ndogo: Hawassa Report

## Provincial Water Survey Results

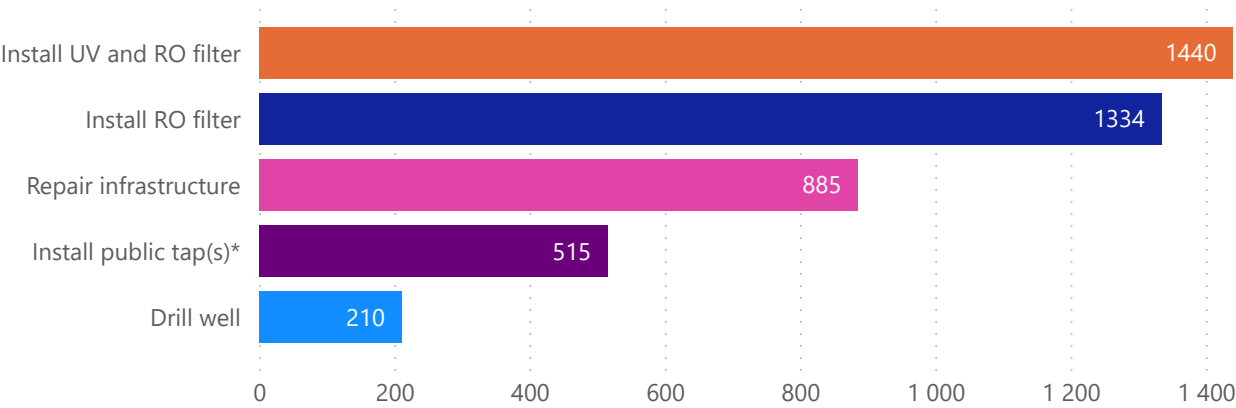
Budget Allocation



Rural/Urban Spending



Improvements



Town Name	Population	Count of Improvement	Budget	Cost/Citizen
Rural	2859154	2928	\$17 909 325	\$6.26
Serowe	235050	129	\$329 350	\$1.40
Amina	179894	342	\$1 100 050	\$6.11
Deka	163128	277	\$827 350	\$5.07
Djenne	145316	256	\$863 200	\$5.94
Zanzibar	137956	235	\$773 700	\$5.61
Yaounde	123312	217	\$750 350	\$6.08
Total	3843810	4384	\$22 553 325	\$5.87

Aggregated Improvements	Qty	Budget
Drill well	210	\$2 494 750
Install public tap(s)*	515	\$6 218 000
Install RO filter	1334	\$7 398 300
Install UV and RO filter	1440	\$6 036 800
Repair infrastructure	885	\$405 475
Total	4384	\$22 553 325

Total Budget (USD):

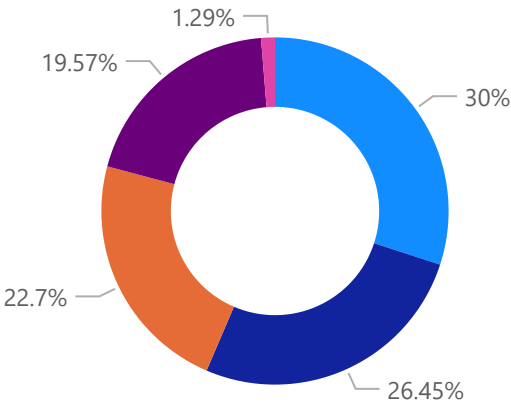
\$22 553 325



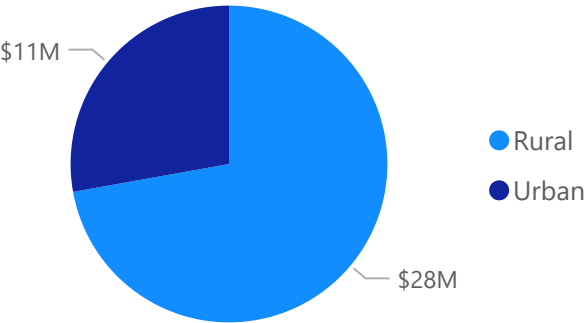
# Maji Ndogo: Kilimani Report

## Provincial Water Survey Results

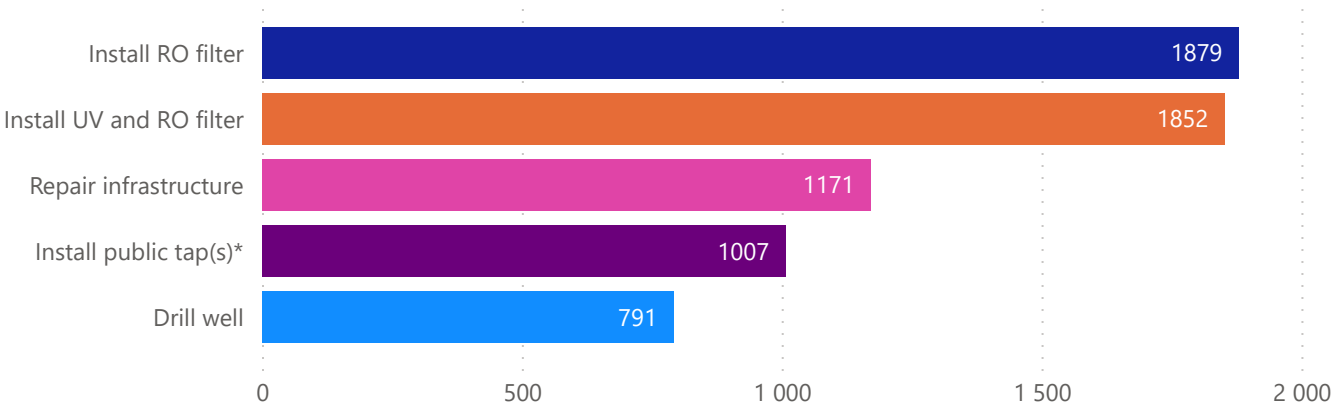
Budget Allocation



Rural/Urban Spending



Improvements



Town Name	Population	Count of Improvement	Budget	Cost/Citizen
Rural	4054284	4033	\$28 331 025	\$6.99
Zuri	857186	540	\$3 357 400	\$3.92
Mrembo	494438	655	\$2 332 650	\$4.72
Harare	416282	533	\$1 834 050	\$4.41
Isiqalo	392316	499	\$1 786 250	\$4.55
Amara	370258	440	\$1 607 850	\$4.34
Total	6584764	6700	\$39 249 225	\$5.96

Aggregated Improvements	Qty	Budget
Drill well	791	\$8 908 000
Install public tap(s)*	1007	\$11 775 000
Install RO filter	1879	\$10 380 300
Install UV and RO filter	1852	\$7 680 000
Repair infrastructure	1171	\$505 925
Total	6700	\$39 249 225

Total Budget (USD):

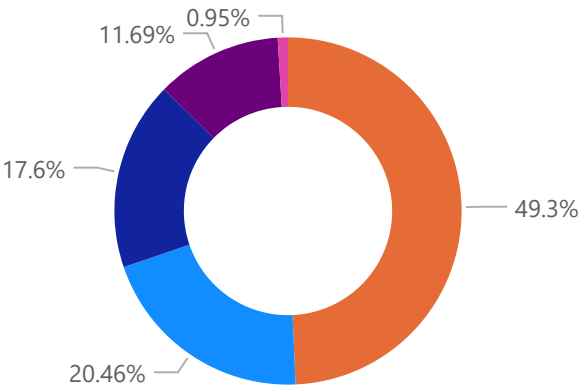
\$39 249 225



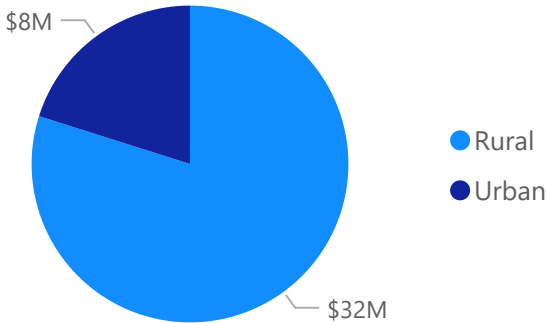
# Maji Ndogo: Sokoto Report

## Provincial Water Survey Results

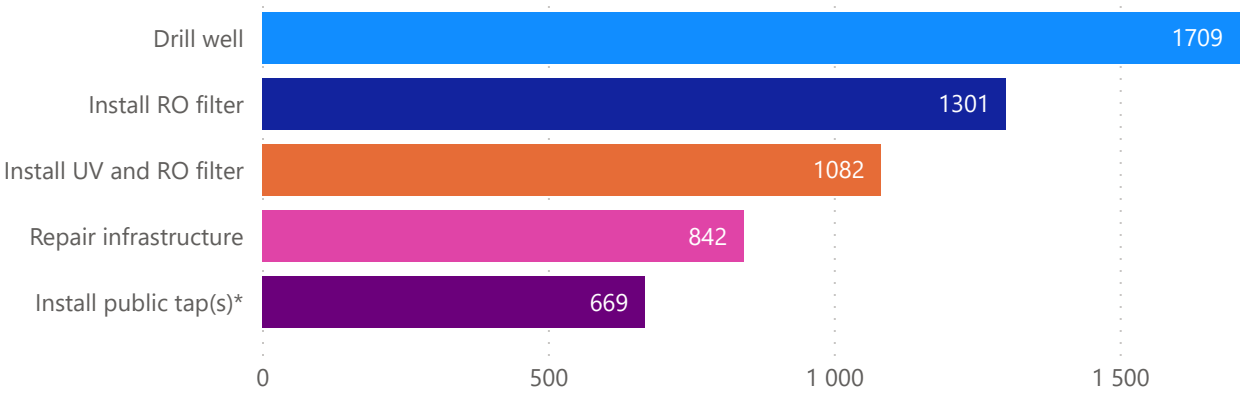
Budget Allocation



Rural/Urban Spending



Improvements



Town Name	Population	Count of Improvement	Budget	Cost/Citizen
Rural	3989718	3852	\$32 075 025	\$8.04
Ilanga	420790	415	\$1 768 950	\$4.20
Majengo	338162	332	\$1 555 550	\$4.60
Kofi	295438	278	\$1 394 350	\$4.72
Bahari	259578	254	\$1 204 700	\$4.64
Marang	256826	265	\$1 183 900	\$4.61
Cheche	213922	207	\$969 000	\$4.53
Total	5774434	5603	\$40 151 475	\$6.95

Aggregated Improvements	Qty	Budget
Drill well	1709	\$19 796 500
Install public tap(s)*	669	\$8 214 000
Install RO filter	1301	\$7 066 500
Install UV and RO filter	1082	\$4 692 800
Repair infrastructure	842	\$381 675
Total	5603	\$40 151 475

Total Budget (USD):

\$40 151 475