

blinkit

India's Last Minute App

Outlet Location Type

All

Outlet Size

All

Item Type

All

\$1.20M

TOTAL SALES



\$141

AVERAGE SALES



8523

NO OF ITEMS



3.9

AVERAGE RATING



Total Sales

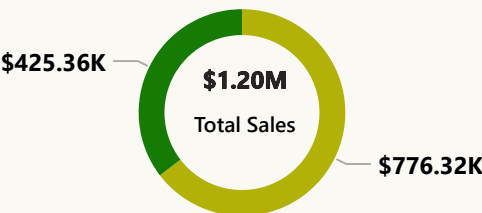
Average Sales

No of Items

Average Rating

Fat Content

Low Fat Regular



Fat Content by Outlet

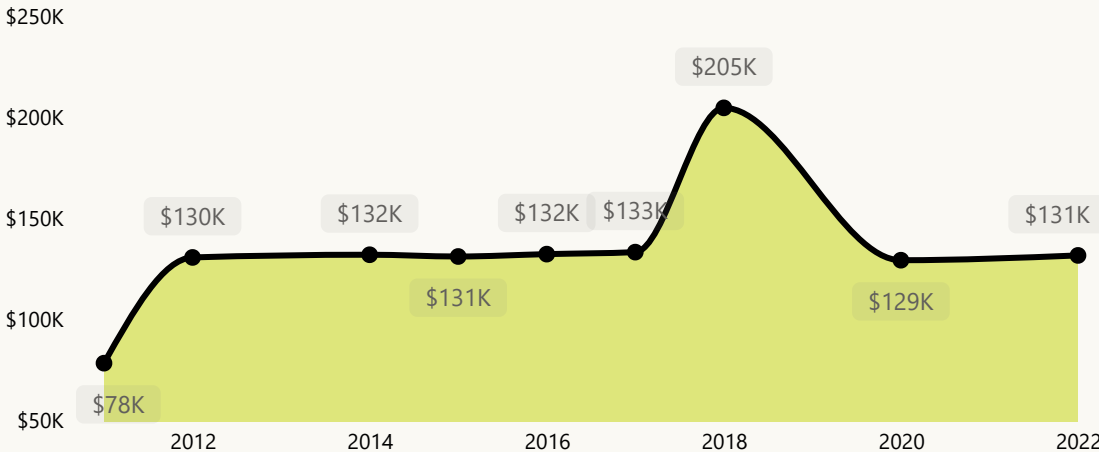
Low Fat Regular



Total Sales by Item Type

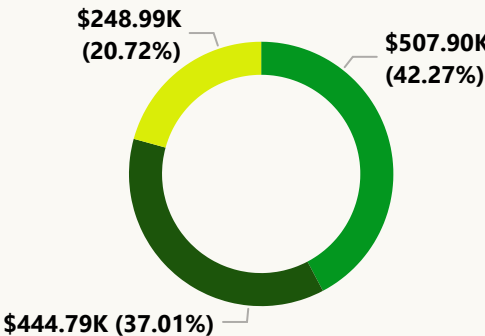


Outlet Establishment

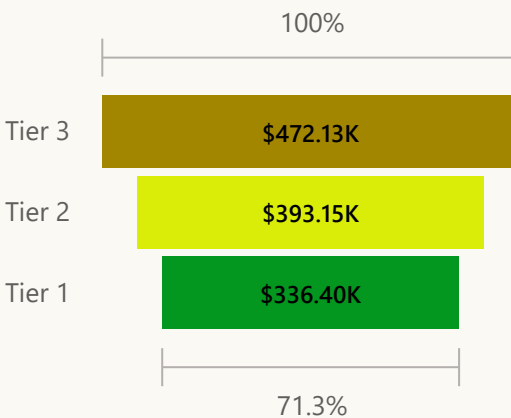


Outlet Size

Medium Small High



Outlet Location



Outlet Type	Total Sales	Avg Sales	No of Items	Avg Rating	Item Visibility
Grocery Store	\$1,51,939.15	\$140	1083	3.9	0.10
Supermarket Type1	\$7,87,549.89	\$141	5577	3.9	0.06
Supermarket Type2	\$1,31,477.78	\$142	928	3.9	0.06
Supermarket Type3	\$1,30,714.67	\$140	935	3.9	0.06