



# MARKSHEET

## *Descriptive Report*

STUDENT PERFORMANCE ANALYSIS  
REPORT FOR PARTICIPANTS OF  
SILVERZONE OLYMPIADS 2016-17



## *Performance Analysis*

THE SILVERZONE'S STUDENT PERFORMANCE ANALYSIS REPORT (SPAR) IS A UNIQUE COMPARATIVE ANALYSIS, CHAPTER WISE/TOPIC WISE, OF THE ANSWERS WRITTEN BY A STUDENT IN THE OLYMPIAD, HIS/HER STATE WISE PERCENTILE, NATIONAL AND INTERNATIONAL STANDING.

A CAREFUL OBSERVATION OF THE SPAR WILL GIVE THE HOLISTIC VIEW OF A STUDENT'S INNER ABILITIES, HIS/HER CORE STRENGTH, HIS/HER TRUE POTENTIAL AND ALSO THE AREAS WHERE HE/SHE NEEDS A LITTLE MORE ATTENTION.



*Prasad*

PRASAD L.P. (CHAIRMAN, CEO)



KNOWLEDGE



ACCOMPLISHMENT



EXCELLENCE

# INTERNATIONAL OLYMPIAD OF MATHEMATICS 2016

REG. SRL NO. : 2731  
SCL CODE: 85885  
PRINT SERIAL : 19-15-124

## PARTICIPANT'S DETAILS


Enrollment Number : M35885009004  
Participant's Name : ABHIGNA KORE  
Participant's Class : 9th  
School Name : BHASHYAM PUBLIC SCHOOL,  
HYDERABAD, TELANGANA, INDIA

## PERFORMANCE SUMMARY

Raw Score : 52.0000  
Weightage\* : 0.0699  
Final Score : 52.0699 Out of 100  
Class Rank : 1st  
State Rank : 42  
Olympiad Rank : 1631  
Percentile Score : 92.58


## COMPARATIVE PERFORMANCE ANALYSIS

	%AGE
A ABHIGNA KORE'S Percentage	52.07
B Average %age of Class 9th of Your School	33.92
C Average %age of Class 9th From TELANGANA, INDIA	31.64
D Average %age of all Class 9th Students	32.90



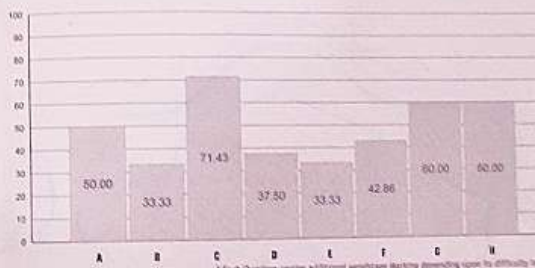
## COMPARATIVE PERCENTILE ANALYSIS OF ABHIGNA KORE

A International Percentile	92.58
B State Percentile	95.02
C Class Percentile	87.50



## TOPIC WISE PERFORMANCE ANALYSIS

TOPIC	Total Quest.	Total Marks	Correct Answer	Marks Percent	Grade
A NUMBER SYSTEM	2	4.00	1	2.00	50.00 C2
B ALGEBRA	3	6.00	1	2.00	33.33 D
C GEOMETRY & CO-ORDINATE GEOMETRY	7	14.00	5	10.00	71.43 B1
D TRIGONOMETRY & MEASUREMENT	8	16.00	3	6.00	37.50 D
E STATISTICS & PROBABILITY	3	6.00	1	2.00	33.33 D
F APPLIED MATHEMATICS	7	14.00	3	6.00	42.86 C2
G MENTAL ABILITY & REASONING	10	10.00	6	6.00	60.00 C1
H SCHOLAR ZONE	10	30.00	6	18.00	60.00 C1
Total	50	100.00	26	52.00	



\* Each Question carries additional weightage Marking depending upon its difficulty level.



# MARKSHEET

## *Descriptive Report*

STUDENT PERFORMANCE ANALYSIS  
REPORT FOR PARTICIPANTS OF  
SILVERZONE OLYMPIADS 2016-17



---



# *Performance Analysis*

---



THE SILVERZONE'S STUDENT PERFORMANCE ANALYSIS REPORT (SPAR) IS A UNIQUE COMPARATIVE ANALYSIS, CHAPTER WISE/TOPIC WISE, OF THE ANSWERS WRITTEN BY A STUDENT IN THE OLYMPIAD, HIS/HER STATE WISE PERCENTILE, NATIONAL AND INTERNATIONAL STANDING.

A CAREFUL OBSERVATION OF THE SPAR WILL GIVE THE HOLISTIC VIEW OF A STUDENT'S INNER ABILITIES, HIS/HER CORE STRENGTH, HIS/HER TRUE POTENTIAL AND ALSO THE AREAS WHERE HE/SHE NEEDS A LITTLE MORE ATTENTION.



PRASAD L.P. (CHAIRMAN, CEO)



KNOWLEDGE



ACCOUNTABILITY



INCLUSION