

Comparison of Region Based on Sales

Download PDF

Primary Region
Central

First Order Date:- 3 January 2014

Total Sales:- 501,240

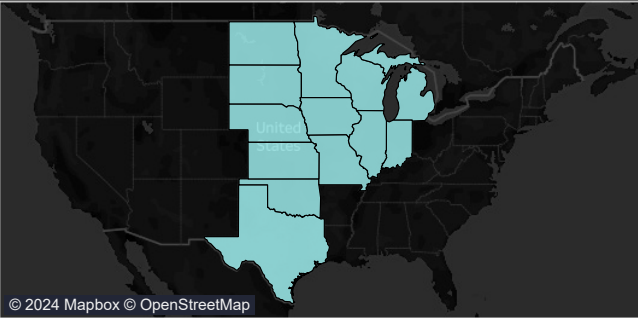
Average Sales Per order:- 212.2

No. of customer:- 629

No. of Order:- 1,175

No. of Product in Sales:- 1,310

Primary Region



© 2024 Mapbox © OpenStreetMap

Secondary Region
West

First Order Date:- 6 January 2014

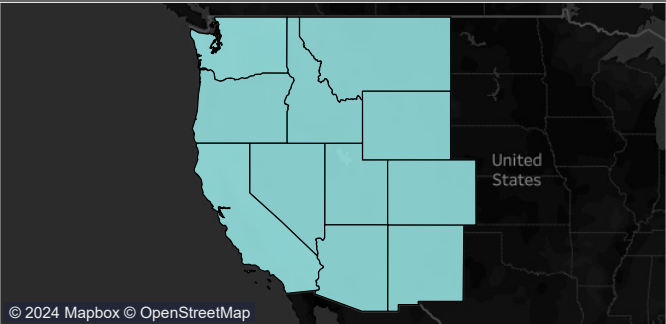
Total Sales:- 725,458

Average Sales Per order:- 218.7

No. of customer:- 686

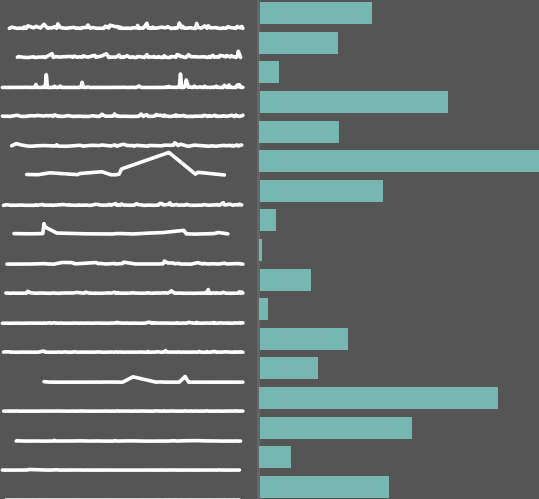
No. of Order:- 1,611

Secondary Region



© 2024 Mapbox © OpenStreetMap

Sub-Categ..	Sales	Min. Sales	Max. Sal..
Accessori..	\$33,956	\$2	\$1,929
Appliances	\$23,582	\$0	\$2,405
Art	\$5,765	\$1	\$210
Binders	\$56,923	\$1	\$9,893
Bookcases	\$24,157	\$68	\$2,396
Chairs	\$85,231	\$27	\$3,505
Copiers	\$37,260	\$320	\$17,500
Envelopes	\$4,637	\$2	\$605
Fasteners	\$778	\$2	\$58
Furnishings	\$15,254	\$2	\$1,336
Labels	\$2,451	\$2	\$492
Machines	\$26,797	\$84	\$8,160
Paper	\$17,492	\$4	\$629
Phones	\$72,403	\$6	\$2,736
Storage	\$45,930	\$9	\$1,555
Supplies	\$9,467	\$2	\$4,164
Tables	\$39,155	\$67	\$2,679



Sub-Cat..	Sales	Min. Sales	Max. Sales
Accesso..	\$61,114	\$1	\$3,347
Applianc..	\$30,236	\$3	\$2,518
Art	\$9,212	\$1	\$1,113
Binders	\$55,961	\$1	\$5,084
Bookcas..	\$36,004	\$49	\$3,407
Chairs	\$101,781	\$41	\$2,804
Copiers	\$49,749	\$300	\$14,000
Envelop..	\$4,118	\$4	\$420
Fastene..	\$923	\$2	\$93
Furnishi..	\$30,073	\$3	\$1,049
Labels	\$5,079	\$3	\$786
Machines	\$42,444	\$12	\$4,800
Paper	\$26,664	\$4	\$734
Phones	\$98,684	\$6	\$4,159
Storage	\$70,533	\$6	\$1,856
Supplies	\$18,127	\$6	\$8,188
Tables	\$84,755	\$24	\$3,611

