

Credit Card Transaction Report

Revenue

57M

Total_Interest

7.98M

Total_Trans_Amt

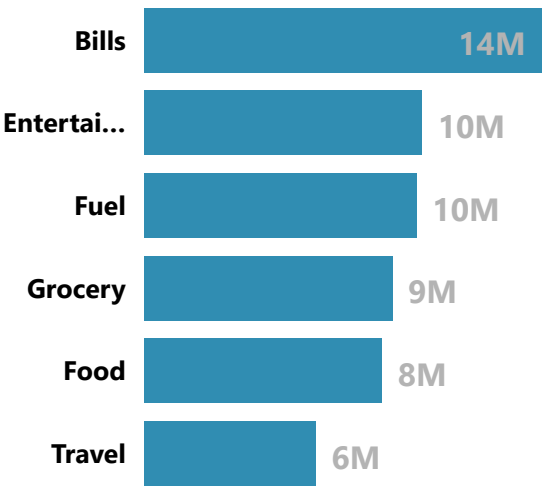
46M

Total_Trans_Ct

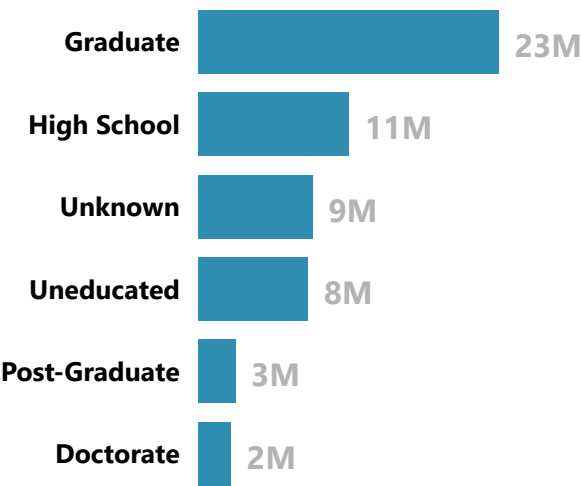
667K

card_category	Sum of Revenue	Sum of total_trans_amt	Sum of interest_earned
Blue	47188612	37840749	66,14,172.62
Silver	5659109	4647596	8,21,922.98
Gold	2533682	2091362	3,84,755.16
Platinum	1135608	953314	1,61,629.05
Total	56517011	45533021	79,82,479.81

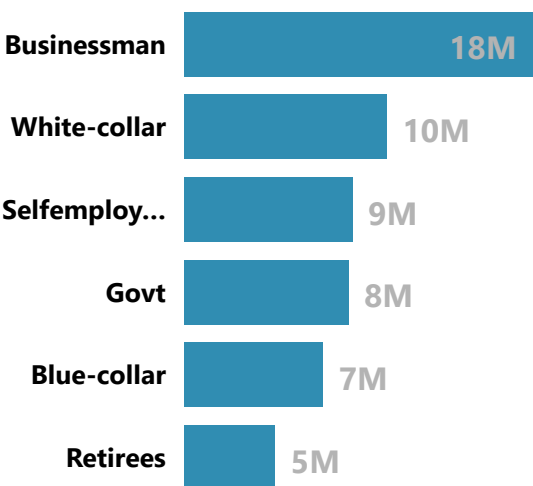
Revenue by exp_type



Revenue by education_level



Revenue by customer_job



Week_Start_Date

All

F

M

Gold

Silver

Blue

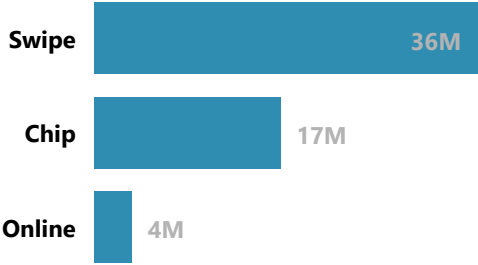
Platinum

Low

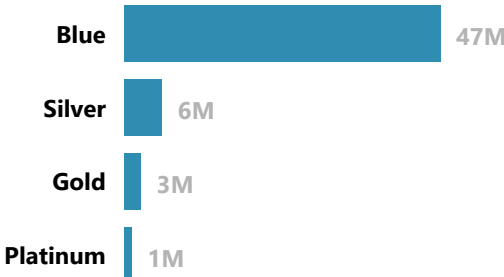
Med

High

Revenue by use_chip



Revenue by card_category



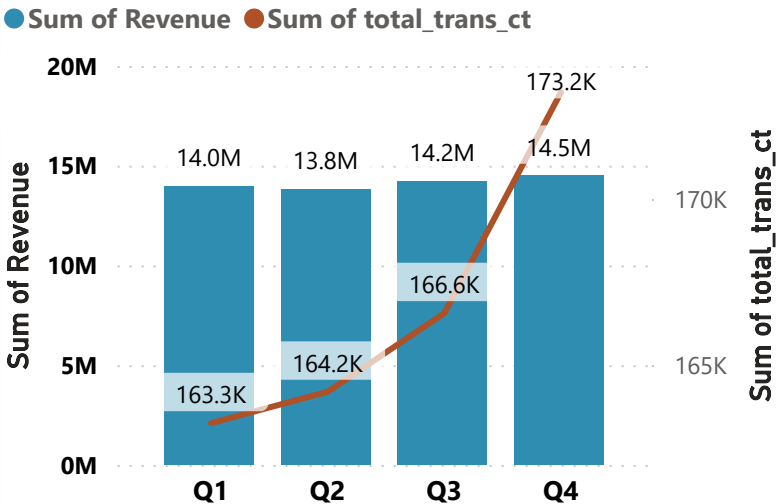
Q4

Q3

Q2

Q1

Qtr Revenue and Transaction Count



Credit Card Customer Report

Revenue

57M

Total_Interest

7.98M

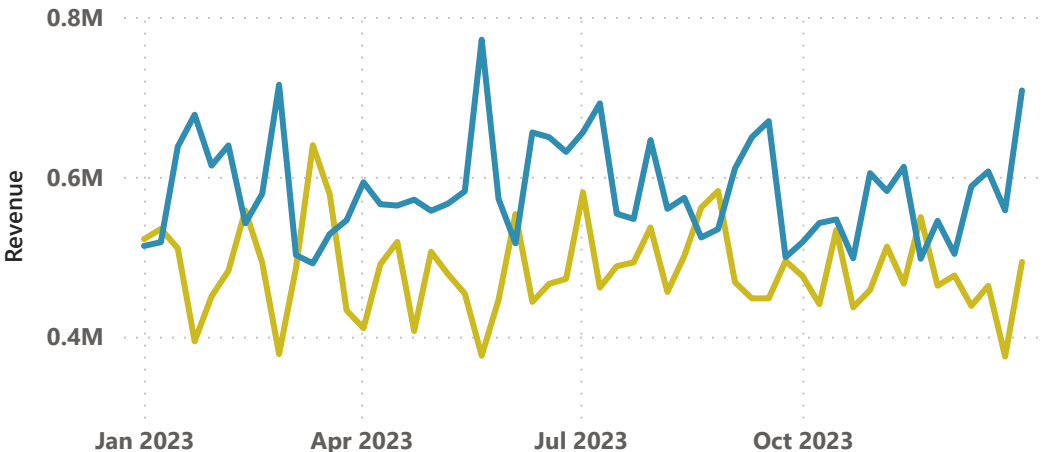
Income

588M

CSS

3.19

Revenue by Week



Q4

Q3

Q2

Q1

Week_Start_Date

All

Gold

Silver

Blue

Platinum

Swipe

Online

Chip

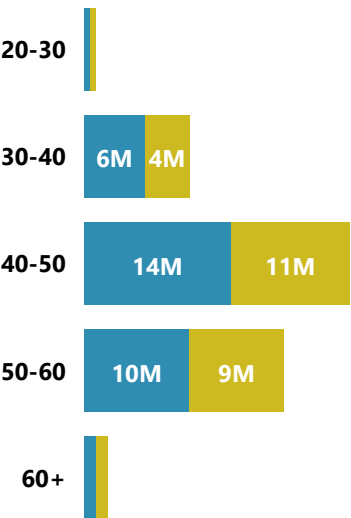
M

31M

F

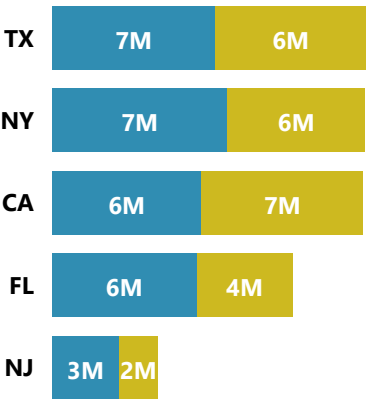
26M

Revenue by exp_type

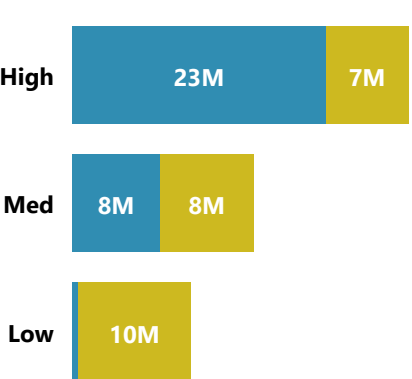


customer_job	Sum of Revenue	Sum of total_trans_amt	Sum of income
Businessman	17697472	14538883	190350431
White-collar	10283124	8359688	105618475
Govt	8335534	6701573	90834727
Selfemployed	8542826	6640301	77659931
Blue-collar	7040606	5602930	73516911
Retirees	4617448	3689646	49619308
Total	56517011	45533021	587599783

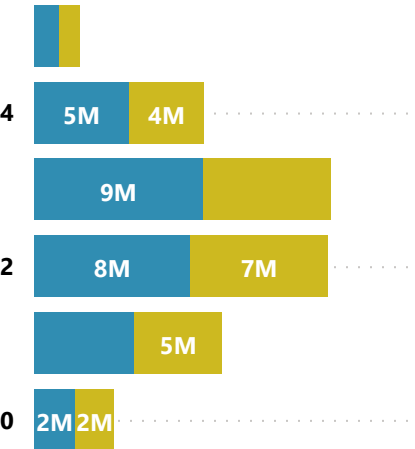
Top 5 States



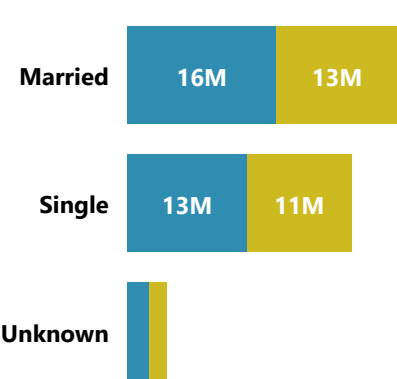
Salary Group



Dependent Count



Marital Status



Education Level

