




Home



Date



Refresh



Finance Dashboard

Created by-Khadija Sultana

Apr-21

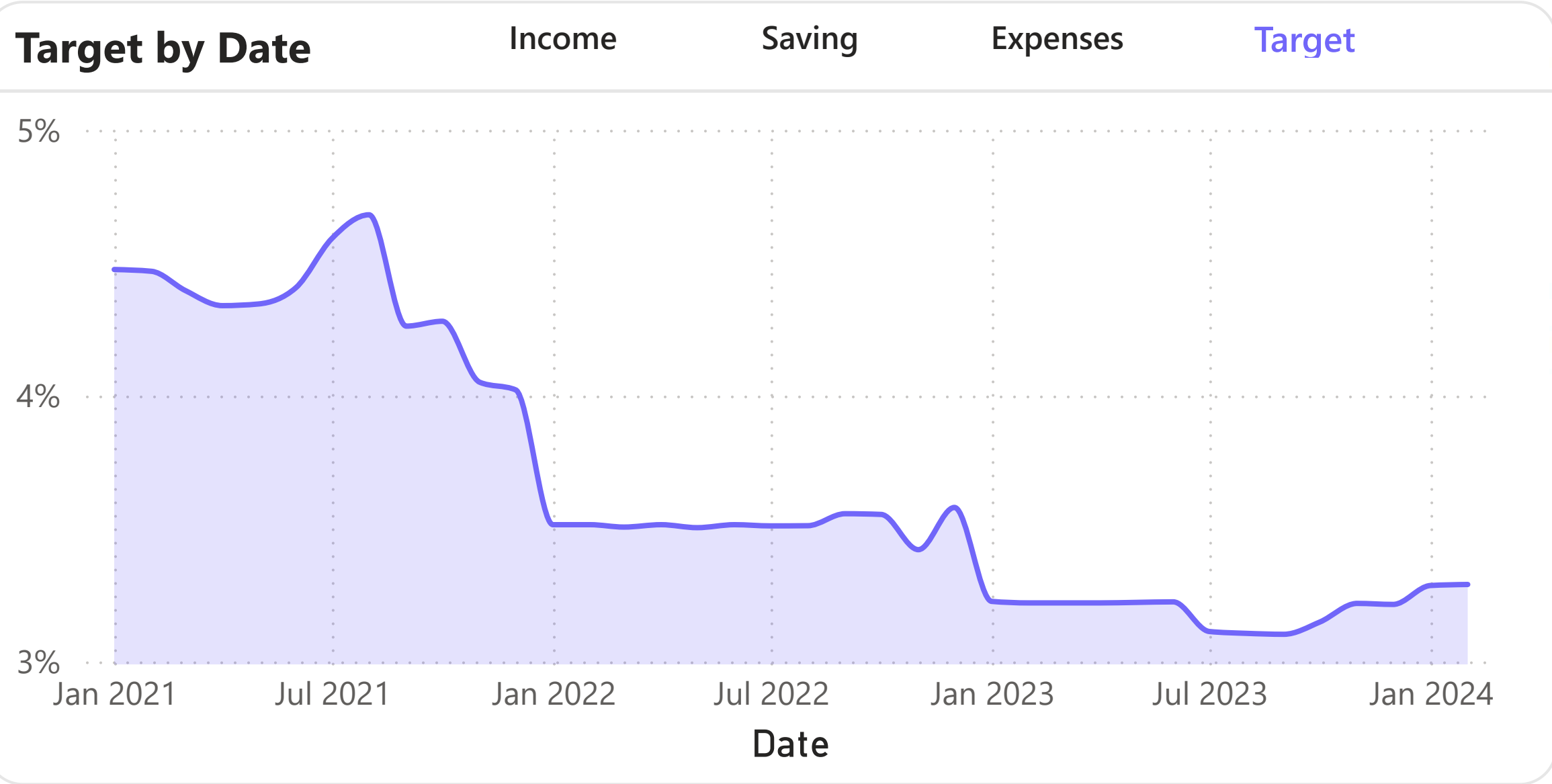
Select all


2021

2022

2023

2024






2%
Income Monthly ...

₹ 2.79M


Income



4%
Expenses Month...

₹ 1.14M


Expenses



156%
Expenses VS Savi...

63.88%

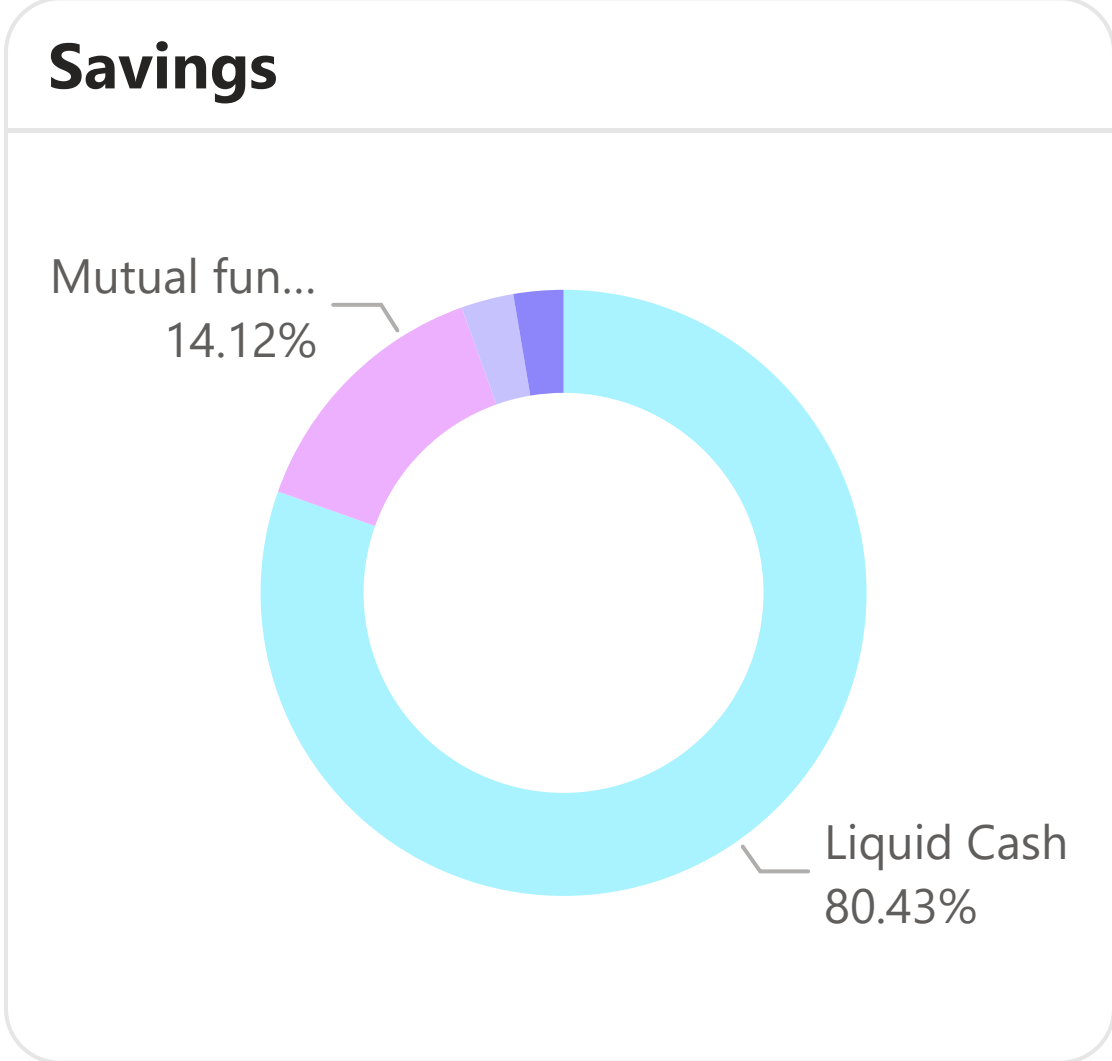
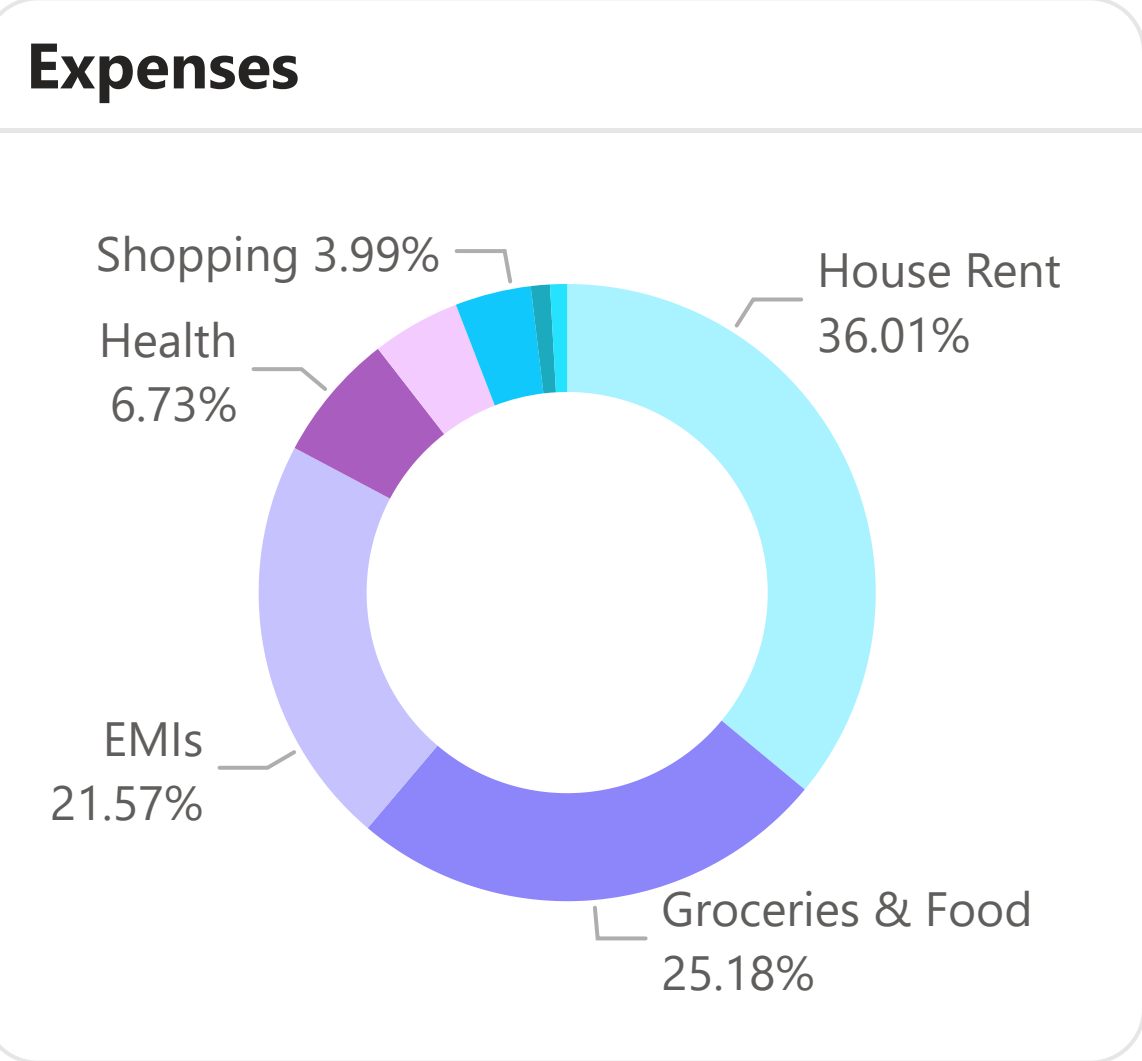
Saving %



0%
Savings Mo...

₹ 1.79M

Savings



Type	2021	2022	2023	2024	Total
<div>Expense</div>	₹ 267,333	₹ 304,318	₹ 502,090	₹ 70,250	₹ 1,143
EMIs	₹ 44,800	₹ 78,000	₹ 112,000	₹ 12,000	₹ 246
Groceries & Food	₹ 74,000	₹ 91,000	₹ 112,000	₹ 11,000	₹ 288
Health	₹ 12,000	₹ 22,000	₹ 37,000	₹ 6,000	₹ 77
House Rent	₹ 96,000	₹ 92,000	₹ 192,000	₹ 32,000	₹ 412
Leisure	₹ 17,600	₹ 12,600	₹ 19,600	₹ 3,200	₹ 53
Other	₹ 3,733	₹ 2,218	₹ 3,590	₹ 650	₹ 10
Shopping	₹ 13,000	₹ 5,000	₹ 22,600	₹ 5,000	₹ 45
Trevel	₹ 6,200	₹ 1,500	₹ 3,300	₹ 400	₹ 11
<div>Income</div>	₹ 771,000	₹ 896,000	₹ 964,200	₹ 163,200	₹ 2,794
<div>Savings</div>	₹ 544,400	₹ 610,900	₹ 539,700	₹ 90,150	₹ 1,785
Total	₹ 1,654,733	₹ 1,877,218	₹ 2,071,990	₹ 334,600	₹ 5,938