
How AWS Pricing Works

AWS Whitepaper



How AWS Pricing Works: AWS Whitepaper

Copyright © Amazon Web Services, Inc. and/or its affiliates. All rights reserved.

Amazon's trademarks and trade dress may not be used in connection with any product or service that is not Amazon's, in any manner that is likely to cause confusion among customers, or in any manner that disparages or discredits Amazon. All other trademarks not owned by Amazon are the property of their respective owners, who may or may not be affiliated with, connected to, or sponsored by Amazon.

Table of Contents

Abstract	1
Abstract	1
Introduction	2
Key principles	3
Understand the fundamentals of pricing	3
Start early with cost optimization	3
Maximize the power of flexibility	3
Use the right pricing model for the job	3
Get started with the AWS Free Tier	5
12 Months Free	5
Always Free	5
Trials	5
AWS Pricing/TCO Tools	7
AWS Pricing Calculator	7
Migration Evaluator	7
Pricing details for individual services	9
Amazon Elastic Compute Cloud (Amazon EC2)	9
Pricing models for Amazon EC2	9
Per-second billing	10
Estimating Amazon EC2 costs	10
AWS Lambda	11
AWS Lambda pricing	11
Additional charges	12
Amazon Elastic Block Store (Amazon EBS)	12
How Amazon EBS is priced	12
Amazon Simple Storage Service (Amazon S3)	13
Estimating Amazon S3 storage costs	13
Amazon S3 Glacier	14
Amazon S3 Glacier provides low-cost, long-term storage	14
Data access options	14
Storage and bandwidth include all file overhead	14
Amazon S3 Glacier Select pricing	14
Data transfer	14
AWS Outposts	14
Pricing of Outposts configurations	15
AWS Snow Family	16
AWS Snowcone	16
AWS Snowball	16
AWS Snowmobile	17
Amazon RDS	17
Estimating Amazon RDS costs	17
Amazon DynamoDB	18
Amazon DynamoDB pricing at a glance	18
Amazon CloudFront	21
Amazon CloudFront pricing	21
Amazon Kendra	21
Amazon Kendra pricing	21
Amazon Macie	22
Amazon Macie pricing	22
Amazon Kinesis	22
Amazon Kinesis Video Streams	23
Amazon Kinesis Video Streams pricing	23
WebRTC pricing	23
AWS IoT Events	23

AWS IoT Events pricing	24
AWS Cost Optimization	25
Choose the right pricing models	25
Match Capacity with Demand	25
Implement processes to identify resource waste	26
Identify Amazon EBS volumes with low-utilization and reduce cost by snapshotting then deleting them	26
Analyze Amazon S3 usage and reduce cost by leveraging lower cost storage tiers	26
Review networking and reduce costs by deleting idle load balancers	26
AWS Support Plan Pricing	27
Cost calculation examples	28
AWS Cloud cost calculation example	28
Architecture	28
Daily usage profile	29
Amazon EC2 cost breakdown	29
Hybrid cloud cost calculation example	31
Hybrid architecture description	31
Hybrid cloud components selection	32
Hybrid cloud architecture cost breakdown	33
Conclusion	35
Contributors	36
Further Reading	37
Document Revisions	38
Notices	39

How AWS Pricing Works: AWS Pricing Overview

Publication date: **October 30, 2020** ([Document Revisions \(p. 38\)](#))

Abstract

Amazon Web Services (AWS) helps you move faster, reduce IT costs, and attain global scale through a broad set of global compute, storage, database, analytics, application, and deployment services. One of the main benefits of cloud services is the ability it gives you to optimize costs to match your needs, even as those needs change over time.

Introduction

AWS has the services to help you build sophisticated applications with increased flexibility, scalability and reliability. Whether you're looking for compute power, database storage, content delivery, or other functionality, with AWS you pay only for the individual services you need, for as long as you use them, without complex licensing. AWS offers you a variety of pricing models for over 160 cloud services. You only pay for the services you consume, and once you stop using them, there are no additional costs or termination fees. This whitepaper provides an overview of how AWS pricing works across some of the most widely used services. The latest pricing information for each AWS service is available at <http://aws.amazon.com/pricing/>.

Key principles

Although pricing models vary across services, it's worthwhile to review key principles and best practices that are broadly applicable.

Understand the fundamentals of pricing

There are three fundamental drivers of cost with AWS: compute, storage, and outbound data transfer. These characteristics vary somewhat, depending on the AWS product and pricing model you choose.

In most cases, there is no charge for inbound data transfer or for data transfer between other AWS services within the same Region. There are some exceptions, so be sure to verify data transfer rates before beginning. Outbound data transfer is aggregated across services and then charged at the outbound data transfer rate. This charge appears on the monthly statement as *AWS Data Transfer Out*. The more data you transfer, the less you pay per GB. For compute resources, you pay hourly from the time you launch a resource until the time you terminate it, unless you have made a reservation for which the cost is agreed upon beforehand. For data storage and transfer, you typically pay per GB.

Except as otherwise noted, AWS prices are exclusive of applicable taxes and duties, including VAT and sales tax. For customers with a Japanese billing address, use of AWS is subject to Japanese Consumption Tax. For more information, see [Amazon Web Services Consumption Tax FAQ](#).

Start early with cost optimization

The cloud allows you to trade fixed expenses (such as data centers and physical servers) for variable expenses, and only pay for IT as you consume it. And, because of the economies of scale, the variable expenses are much lower than what you would pay to do it yourself. Whether you started in the cloud, or you are just starting your migration journey to the cloud, AWS has a set of solutions to help you manage and optimize your spend. This includes services, tools, and resources to organize and track cost and usage data, enhance control through consolidated billing and access permission, enable better planning through budgeting and forecasts, and further lower cost with resources and pricing optimizations. To learn how you can optimize and save costs today, visit [AWS Cost Optimization](#).

Maximize the power of flexibility

AWS services are priced independently, transparently, and available on-demand, so you can choose and pay for exactly what you need. You may also choose to save money through a reservation model. By paying for services on an as-needed basis, you can redirect your focus to innovation and invention, reducing procurement complexity and enabling your business to be fully elastic.

One of the key advantages of cloud-based resources is that you don't pay for them when they're not running. By turning off instances you don't use, you can reduce costs by 70 percent or more compared to using them 24/7. This enables you to be cost efficient and, at the same time, have all the power you need when workloads are active.

Use the right pricing model for the job

AWS offers several pricing models depending on product. These include:

- **On-Demand Instances** let you pay for compute or database capacity by the hour or second (minimum of 60 seconds) depending on which instances you run with no long-term commitments or upfront payments.
- **Savings Plans** are a flexible pricing model that offer low prices on Amazon EC2, AWS Lambda and AWS Fargate usage, in exchange for a commitment to a consistent amount of usage (measured in \$/hour) for a one- or three-year term.
- **Spot Instances** are an Amazon EC2 pricing mechanism that let you request spare computing capacity with no upfront commitment and at discounted hourly rate (up to 90% off the on-demand price).
- **Reservations** provide you with the ability to receive a greater discount, up to 75 percent, by paying for capacity ahead of time. For more details, see the [Optimizing costs with reservations \(p. 25\)](#) section.

Get started with the AWS Free Tier

The [AWS Free Tier](#) enables you to gain free, hands-on experience with more than 60 products on AWS platform. AWS Free Tier includes the following free offer types:

- **12 Months Free** – These tier offers include 12 months free usage following your initial sign-up date to AWS. When your 12 month free usage term expires, or if your application use exceeds the tiers, you simply pay standard, pay-as-you-go service rates.
- **Always Free** – These free tier offers do not expire and are available to all AWS customers.
- **Trials** – These offers are short term free trials starting from date you activate a particular service. Once the trial period expires, you simply pay standard, pay-as-you-go service rates.

This section lists some of the most commonly used AWS Free Tier services. Terms and conditions apply. For the full list of AWS Free Tier services, see [AWS Free Tier](#).

12 Months Free

- [Amazon Elastic Compute Cloud \(Amazon EC2\)](#): 750 hours per month of Linux, RHEL, or SLES t2.micro/t3.micro instance usage or 750 hours per month of Windows t2.micro/t3.micro instance usage dependent on Region.
- [Amazon Simple Storage Service \(Amazon S3\)](#): 5 GB of Amazon S3 standard storage, 20,000 Get Requests, and 2,000 Put Requests.
- [Amazon Relational Database Service \(Amazon RDS\)](#): 750 hours of Amazon RDS Single-AZ db.t2.micro database usage for running MySQL, PostgreSQL, MariaDB, Oracle BYOL, or SQL Server (running SQL Server Express Edition); 20 GB of general purpose SSD database storage and 20 GB of storage for database backup and DB snapshots.
- [Amazon CloudFront](#): 50 GB Data Transfer Out and 2,000,000 HTTP and HTTPS Requests each month.

Always Free

- [Amazon DynamoDB](#): Up to 200 million requests per month (25 [Write Capacity units](#) and 25 [Read Capacity units](#)); 25 GB of storage.
- [Amazon S3 Glacier](#): Retrieve up to 10 GB of your Amazon S3 Glacier data per month for free (applies to standard retrievals using the Glacier API only).
- [AWS Lambda](#): 1 million free requests per month; up to 3.2 million seconds of compute time per month.

Trials

- [Amazon SageMaker](#): 250 hours per month of t2.medium notebook, 50 hours per month of m4.xlarge for training, 125 hours per month of m4.xlarge for hosting for the first two months.
- [Amazon Redshift](#): 750 hours per month for free, enough hours to continuously run one DC2.Large node with 160GB of compressed SSD storage. You can also build clusters with multiple nodes to test larger data sets, which will consume your free hours more quickly. Once your two month free trial

expires or your usage exceeds 750 hours per month, you can shut down your cluster to avoid any charges, or keep it running at the standard [On-Demand Rate](#).

The AWS Free Tier is not available in the AWS GovCloud (US) Regions or the China (Beijing) Region at this time. The Lambda Free Tier is available in the AWS GovCloud (US) Region.

AWS Pricing/TCO Tools

To get the most out of your estimates, you should have a good idea of your basic requirements. For example, if you're going to try Amazon Elastic Compute Cloud (Amazon EC2), it might help if you know what kind of operating system you need, what your memory requirements are, and how much I/O you need. You should also decide whether you need storage, such as if you're going to run a database and how long you intend to use the servers. You don't need to make these decisions before generating an estimate, though. You can play around with the service configuration and parameters to see which options fit your use case and budget best. For more information about AWS service pricing, see [AWS Services Pricing](#).

AWS offers couple of tools (free of cost) for you to use. If the workload details and services to be used are identified, AWS pricing calculator can help with calculating the total cost of ownership. Migration Evaluator helps with inventorying your existing environment, identifying workload information, and designing and planning your AWS migration.

AWS Pricing Calculator

AWS Pricing Calculator is a web based service that you can use to create cost estimates to suit your AWS use cases. AWS Pricing Calculator is useful both for people who have never used AWS and for those who want to reorganize or expand their usage.

AWS Pricing Calculator allows you to explore AWS services based on your use cases and create a cost estimate. You can model your solutions before building them, explore the price points and calculations behind your estimate, and find the available instance types and contract terms that meet your needs. This enables you to make informed decisions about using AWS. You can plan your AWS costs and usage or price out setting up a new set of instances and services.

AWS Pricing Calculator is free for use. It provides an estimate of your AWS fees and charges. The estimate doesn't include any taxes that might apply to the fees and charges. AWS Pricing Calculator provides pricing details for your information only. AWS Pricing Calculator provides a console interface at <https://calculator.aws/#/>.

Migration Evaluator

Migration Evaluator (Formerly TSO Logic) is a complimentary service to create data-driven business cases for AWS Cloud planning and migration.

Creating business cases on your own can be a time-consuming process and does not always identify the most cost-effective deployment and purchasing options. Migration Evaluator quickly provides a business case to make sound AWS planning and migration decisions. With Migration Evaluator, your organization can build a data-driven business case for AWS, gets access to AWS expertise, visibility into the costs associated with multiple migration strategies, and insights on how reusing existing software licensing reduces costs further.

A business case is the first step in the AWS migration journey. Beginning with on-premises inventory discovery, you can choose to upload exports from 3rd party tools or install a complimentary agentless collector to monitor Windows, Linux and SQL Server footprints. As part of a white-gloved experience, Migration Evaluator includes a team of program managers and solution architects to capture your migration objective and use analytics to narrow down the subset of migration patterns best suited to

your business needs. The results are captured in a transparent business case which aligns business and technology stakeholders to provide a prescriptive next step in your migration journey.

Migration Evaluator service analyzes an enterprise's compute footprint, including server configuration, utilization, annual costs to operate, eligibility for bring-your-own-license, and hundreds of other parameters. It then statistically models utilization patterns, matching each workload with optimized placements in the AWS Amazon Elastic Cloud Compute and Amazon Elastic Block Store. Finally, it outputs a business case with a comparison of the current-state against multiple future-state configurations showing the flexibility of AWS.

For more information, see [Migration Evaluator](#).

Pricing details for individual services

Different types of services lend themselves to different pricing models. For example, Amazon EC2 pricing varies by instance type, whereas the Amazon Aurora database service includes charges for data input/output (I/O) and storage. This section provides an overview of pricing concepts and examples for few AWS services. You can always find current price information for each AWS service at [AWS Pricing](#).

Topics

- [Amazon Elastic Compute Cloud \(Amazon EC2\) \(p. 9\)](#)
- [AWS Lambda \(p. 11\)](#)
- [Amazon Elastic Block Store \(Amazon EBS\) \(p. 12\)](#)
- [Amazon Simple Storage Service \(Amazon S3\) \(p. 13\)](#)
- [Amazon S3 Glacier \(p. 14\)](#)
- [AWS Outposts \(p. 14\)](#)
- [AWS Snow Family \(p. 16\)](#)
- [Amazon RDS \(p. 17\)](#)
- [Amazon DynamoDB \(p. 18\)](#)
- [Amazon CloudFront \(p. 21\)](#)
- [Amazon Kendra \(p. 21\)](#)
- [Amazon Macie \(p. 22\)](#)
- [Amazon Kinesis \(p. 22\)](#)
- [AWS IoT Events \(p. 23\)](#)

Amazon Elastic Compute Cloud (Amazon EC2)

[Amazon Elastic Compute Cloud \(Amazon EC2\)](#) is a web service that provides secure, resizable compute capacity in the cloud. It is designed to make web-scale cloud computing easier for developers. The simple web service interface of Amazon EC2 allows you to obtain and configure capacity with minimal friction with complete control of your computing resources.

Amazon EC2 reduces the time required to obtain and boot new server instances in minutes, allowing you to quickly scale capacity, both up and down, as your computing requirements change.

Pricing models for Amazon EC2

There are four ways to pay for Amazon EC2 instances: [On-Demand Instances](#), [Savings Plans](#), [Reserved Instances](#), and [Spot Instances](#).

On-Demand Instances

With [On-Demand Instances](#), you pay for compute capacity per hour or per second, depending on which instances you run. No long-term commitments or upfront payments are required. You can increase or decrease your compute capacity to meet the demands of your application and only pay the specified

hourly rates for the instance you use. On-Demand Instances are recommended for the following use cases:

- Users who prefer the low cost and flexibility of Amazon EC2 without upfront payment or long-term commitments
- Applications with short-term, spiky, or unpredictable workloads that cannot be interrupted
- Applications being developed or tested on Amazon EC2 for the first time

Savings Plans

[Savings Plans](#) are a flexible pricing model that offer low prices on Amazon EC2, AWS Lambda, and AWS Fargate usage, in exchange for a commitment to a consistent amount of usage (measured in \$/hour) for a 1 or 3 year term. Savings Plans is a flexible pricing model that provides savings of up to 72% on your AWS compute usage. This pricing model offers lower prices on Amazon EC2 instances usage, regardless of instance family, size, OS, tenancy or AWS Region, and also applies to AWS Fargate and AWS Lambda usage.

For workloads that have predictable and consistent usage, Savings Plans can provide significant savings compared to On-Demand Instances. It is recommended for:

- Workloads with a consistent and steady-state usage
- Customers who want to use different instance types and compute solutions across different locations
- Customers who can make monetary commitment to use EC2 over a one-or three-year term

Spot Instances

[Amazon EC2 Spot Instances](#) allow you to request spare Amazon EC2 computing capacity for up to 90 percent off the On-Demand price. Spot Instances are recommended for:

- Applications that have flexible start and end times
- Applications that are only feasible at very low compute prices
- Users with fault-tolerant and/or stateless workloads

Spot Instance prices are set by Amazon EC2 and adjust gradually based on long-term trends in supply and demand for Spot Instance capacity.

Reserved Instances

[Amazon EC2 Reserved Instances](#) provide you with a significant discount (up to 75 percent) compared to On-Demand Instance pricing. In addition, when Reserved Instances are assigned to a specific Availability Zone, they provide a capacity reservation, giving you additional confidence in your ability to launch instances when you need them.

Per-second billing

Per-second billing saves money and has a minimum of 60 seconds billing. It is particularly effective for resources that have periods of low and high usage such as development and testing, data processing, analytics, batch processing, and gaming applications. [Learn more about per-second billing.](#)

Estimating Amazon EC2 costs

When you begin to estimate the cost of using Amazon EC2, consider the following:

- **Clock hours of server time:** Resources incur charges when they are running—for example, from the time Amazon EC2 instances are launched until they are terminated, or from the time Elastic IP addresses are allocated until the time they are de-allocated.
- **Instance type:** Amazon EC2 provides a wide selection of instance types optimized to fit different use cases. Instance types comprise varying combinations of CPU, memory, storage, and networking capacity and give you the flexibility to choose the appropriate mix of resources for your applications. Each instance type includes at least one instance size, allowing you to scale your resources to the requirements of your target workload.
- **Pricing model:** With On-Demand Instances, you pay for compute capacity by the hour with no required minimum commitments.
- **Number of instances:** You can provision multiple instances of your Amazon EC2 and Amazon EBS resources to handle peak loads.
- **Load balancing:** You can use Elastic Load Balancing to distribute traffic among Amazon EC2 Instances. The number of hours Elastic Load Balancing runs and the amount of data it processes contribute to the monthly cost.
- **Detailed monitoring:** You can use [Amazon CloudWatch](#) to monitor your EC2 instances. By default, basic monitoring is enabled. For a fixed monthly rate, you can opt for detailed monitoring, which includes seven preselected metrics recorded once a minute. Partial months are charged on an hourly pro rata basis, at a per instance-hour rate.
- **Amazon EC2 Auto Scaling:** Amazon EC2 Auto Scaling automatically adjusts the number of Amazon EC2 instances in your deployment according to the scaling policies you define. This service is available at no additional charge beyond Amazon CloudWatch fees.
- **Elastic IP addresses:** You can have one Elastic IP address associated with a running instance at no charge.
- **Licensing:** To run operating systems and applications on AWS, you can obtain variety of software licenses from AWS on a pay-as-you-go basis that are fully-compliant and do not require you to manage complex licensing terms and conditions. However, if you have existing licensing agreements with software vendors, you can bring your eligible licenses to the cloud to reduce total cost of ownership (TCO). AWS offers [License Manager](#) which makes it easier to manage your software licenses from vendors such as Microsoft, SAP, Oracle, and IBM across AWS and on-premises environments.

For more information, see [Amazon EC2 pricing](#).

AWS Lambda

[AWS Lambda](#) lets you run code without provisioning or managing servers. You pay only for the compute time you consume—there is no charge when your code is not running. With Lambda, you can run code for virtually any type of application or backend service—all with zero administration. Just upload your code and Lambda takes care of everything required to run and scale your code with high availability.

AWS Lambda pricing

With AWS Lambda, you pay only for what you use. You are charged based on the number of requests for your functions and the time it takes for your code to execute. Lambda registers a request each time it starts executing in response to an event notification or invoke call, including test invokes from the console. You are charged for the total number of requests across all your functions.

Duration is calculated from the time your code begins executing until it returns or otherwise terminates, rounded up to the nearest 1ms. The price depends on the amount of memory you allocate to your function.

AWS Lambda participates in Compute Savings Plans, a flexible pricing model that offers low prices on Amazon EC2, AWS Fargate, and AWS Lambda usage, in exchange for a commitment to a consistent amount of usage (measured in \$/hour) for a 1 or 3 year term. With Compute Savings Plans, you can save up to 17% on AWS Lambda. Savings apply to Duration, Provisioned Concurrency, and Duration (Provisioned Concurrency).

Request pricing

- Free Tier: 1 million requests per month, 400,000 GB-seconds of compute time per month
- \$0.20 per 1 million requests thereafter, or \$0.0000002 per request

Duration pricing

- 400,000 GB-seconds per month free, up to 3.2 million seconds of compute time
- \$0.00001667 for every GB-second used thereafter

Additional charges

You may incur additional charges if your Lambda function uses other AWS services or transfers data. For example, if your Lambda function reads and writes data to or from Amazon S3, you will be billed for the read/write requests and the data stored in Amazon S3. Data transferred into and out of your AWS Lambda functions from outside the Region the function executed in will be charged at the EC2 data transfer rates as listed on [Amazon EC2 On-Demand Pricing](#) under *Data Transfer*.

Amazon Elastic Block Store (Amazon EBS)

[Amazon Elastic Block Store \(Amazon EBS\)](#) is an easy to use, high performance block storage service designed for use with Amazon EC2 instances. Amazon EBS volumes are off-instance storage that persists independently from the life of an instance. They are analogous to virtual disks in the cloud. Amazon EBS provides two volume types:

- **SSD-backed volumes** are optimized for transactional workloads involving frequent read/write operations with small I/O size, where the dominant performance attribute is IOPS.
- **HDD-backed volumes** are optimized for large streaming workloads where throughput (measured in megabits per second) is a better performance measure than IOPS.

How Amazon EBS is priced

Amazon EBS pricing includes three factors:

- **Volumes:** Volume storage for all EBS volume types is charged by the amount of GB you provision per month, until you release the storage.
- **Snapshots:** Snapshot storage is based on the amount of space your data consumes in Amazon S3. Because Amazon EBS does not save empty blocks, it is likely that the snapshot size will be considerably less than your volume size. Copying EBS snapshots is charged based on the volume of data transferred across Regions. For the first snapshot of a volume, Amazon EBS saves a full copy of your data to Amazon S3. For each incremental snapshot, only the changed part of your Amazon EBS volume is saved. After the snapshot is copied, standard EBS snapshot charges apply for storage in the destination Region.

- **EBS Fast Snapshot Restore (FSR):** This is charged in Date Services Unit-Hours (DSUs) for each Availability Zone in which it is enabled. DSUs are billed per minute with a 1 hour minimum. The price of 1 FSR DSU-hour is \$0.75 per Availability Zone. (pricing based on us-east-1 (N.Virginia)).
- **EBS direct APIs for Snapshots:** EBS direct APIs for Snapshots provide access to directly read EBS snapshot data and identify differences between two snapshots. The following charges apply for these APIs.
 - ListChangedBlocks and ListSnapshotBlocks APIs are charged per request.
 - GetSnapshotBlock API is charged per SnapshotAPIUnit (block size 512 KiB)
- **Data transfer:** Consider the amount of data transferred out of your application. Inbound data transfer is free, and outbound data transfer charges are tiered. If you use external or cross-region data transfers, additional [EC2 data transfer](#) charges will apply.

For more information, see the [Amazon EBS pricing page](#).

Amazon Simple Storage Service (Amazon S3)

[Amazon Simple Storage Service \(Amazon S3\)](#) is object storage built to store and retrieve any amount of data from anywhere: websites, mobile apps, corporate applications, and data from IoT sensors or devices. It is designed to deliver 99.999999999 percent durability, and stores data for millions of applications used by market leaders in every industry. As with other AWS services, Amazon S3 provides the simplicity and cost-effectiveness of pay-as-you-go pricing.

Estimating Amazon S3 storage costs

With Amazon S3, you pay only for the storage you use, with no minimum fee. Prices are based on the location of your Amazon S3 bucket. When you begin to estimate the cost of Amazon S3, consider the following:

- **Storage class:** Amazon S3 offers a range of storage classes designed for different use cases. These include S3 Standard for general-purpose storage of frequently accessed data; S3 Intelligent-Tiering for data with unknown or changing access patterns; S3 Standard-Infrequent Access (S3 Standard-IA) and S3 One Zone-Infrequent Access (S3 One Zone-IA) for long-lived, but less frequently accessed data; and Amazon S3 Glacier (S3 Glacier) and Amazon S3 Glacier Deep Archive (S3 Glacier Deep Archive) for long-term archive and digital preservation. Amazon S3 also offers capabilities to manage your data throughout its lifecycle. Once an S3 Lifecycle policy is set, your data will automatically transfer to a different storage class without any changes to your application.
- **Storage:** Costs vary with number and size of objects stored in your Amazon S3 buckets as well as type of storage.
- **Requests and Data retrievals:** Requests costs made against S3 buckets and objects are based on request type and quantity of requests.
- **Data transfer:** The amount of data transferred out of the Amazon S3 region. Transfers between S3 buckets or from Amazon S3 to any service(s) within the same AWS Region are free.
- **Management and replication:** You pay for the storage management features (Amazon S3 inventory, analytics, and object tagging) that are enabled on your account's buckets.

For more information, see [Amazon S3 pricing](#). You can estimate your monthly bill using the [AWS Pricing Calculator](#).

Amazon S3 Glacier

[Amazon S3 Glacier](#) is a secure, durable, and extremely low-cost cloud storage service for data archiving and long-term backup. It is designed to deliver 99.999999999 percent durability, with comprehensive security and compliance capabilities that can help meet even the most stringent regulatory requirements. Amazon S3 Glacier provides query-in-place functionality, allowing you to run powerful analytics directly on your archived data at rest.

Amazon S3 Glacier provides low-cost, long-term storage

Starting at \$0.004 per GB per month, Amazon S3 Glacier allows you to archive large amounts of data at a very low cost. You pay only for what you need, with no minimum commitments or upfront fees. Other factors determining pricing include requests and data transfers out of Amazon S3 Glacier (incoming transfers are free).

Data access options

To keep costs low yet suitable for varying retrieval needs, Amazon S3 Glacier provides three options for access to archives that span a few minutes to several hours. For details, see the [Amazon S3 Glacier FAQs](#).

Storage and bandwidth include all file overhead

Rate tiers take into account your aggregate usage for Data Transfer Out to the internet across Amazon EC2, Amazon S3, Amazon Glacier, Amazon RDS, Amazon SimpleDB, Amazon SQS, Amazon SNS, Amazon DynamoDB, and AWS Storage Gateway.

Amazon S3 Glacier Select pricing

Amazon S3 Glacier Select allows queries to run directly on data stored in Amazon S3 Glacier without having to retrieve the entire archive. Pricing for this feature is based on the total amount of data scanned, the amount of data returned by Amazon S3 Glacier Select, and the number of Amazon S3 Glacier Select requests initiated.

For more information, see the [Amazon S3 Glacier pricing page](#).

Data transfer

Data transfer in to Amazon S3 is free. Data transfer out of Amazon S3 is priced by Region. For more information on AWS Snowball pricing, see the [AWS Snowball pricing page](#).

AWS Outposts

AWS Outposts is a fully managed service that extends AWS infrastructure, AWS services, APIs, and tools to any datacenter, co-location space, or on-premises facility. AWS Outposts is ideal for workloads that require low latency access to on-premises systems, local data processing, or local data storage.

Outposts are connected to the nearest AWS Region to provide the same management and control plane services on premises for a truly consistent operational experience across your on-premises and cloud

environments. Your Outposts infrastructure and AWS services are managed, monitored, and updated by AWS just like in the cloud.

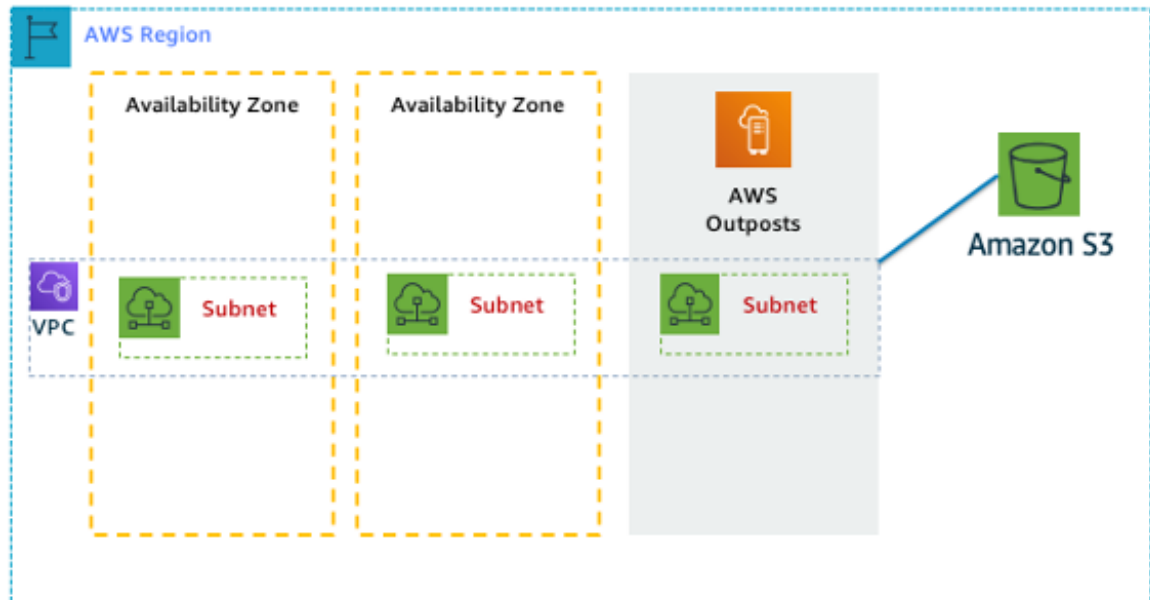


Figure 1: Example AWS Outposts architecture

Pricing of Outposts configurations

Priced for Amazon EC2 and Amazon EBS capacity in the SKU. Three-year term with partial upfront, all upfront, and no upfront options available. Price includes delivery, installation, servicing, and removal at the end of term.

AWS Services running locally on AWS Outposts will be charged on usage only. Amazon EC2 capacity and Amazon EBS storage upgrades available. Operating system charges are billed based on usage as an uplift to cover the license fee and no minimum fee required. Same AWS Region data ingress and egress charges apply. No additional data transfer charges for local network.

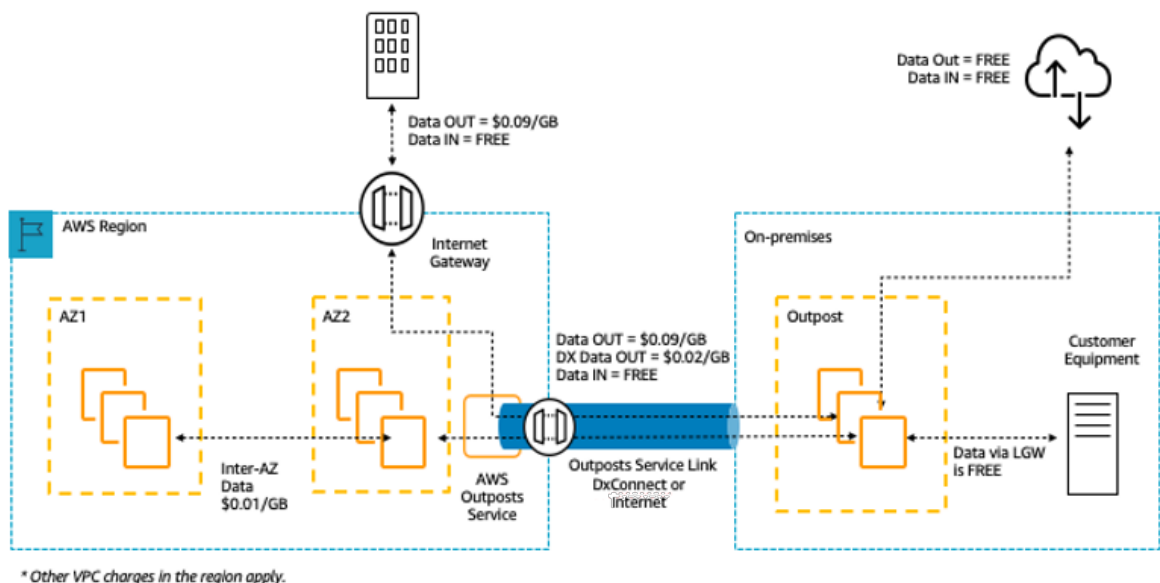


Figure 2: AWS Outposts ingress/egress charges

For more information, see the [AWS Outposts pricing page](#).

AWS Snow Family

The AWS Snow Family helps customers that need to run operations in austere, non-data center environments, and in locations where there's lack of consistent network connectivity. The Snow Family, comprised of AWS Snowcone, AWS Snowball, and AWS Snowmobile, offers a number of physical devices and capacity points, most with built-in computing capabilities. These services help physically transport up to exabytes of data into and out of AWS. Snow Family devices are owned and managed by AWS and integrate with AWS security, monitoring, storage management, and computing capabilities.

AWS Snowcone

AWS Snowcone is the smallest member of the AWS Snow Family of edge computing and data transfer devices. Snowcone is portable, rugged, and secure. You can use Snowcone to collect, process, and move data to AWS, either offline by shipping the device, or online with AWS DataSync.

With AWS Snowcone, you pay only for the use of the device and for data transfer out of AWS. Data transferred offline into AWS with Snowcone does not incur any transfer fees. For online data transfer pricing with AWS DataSync, please refer to the [DataSync pricing page](#). Standard pricing applies once data is stored in the AWS Cloud.

For AWS Snowcone, you pay a service fee per job, which includes five days usage on-site, and for any extra days you have the device on-site. For high-volume deployments, contact your AWS sales team.

For pricing details, see [AWS Snowcone Pricing](#).

AWS Snowball

AWS Snowball is a data migration and edge computing device that comes in two device options: Compute Optimized and Storage Optimized.

Snowball Edge Storage Optimized devices provide 40 vCPUs of compute capacity coupled with 80 terabytes of usable block or Amazon S3-compatible object storage. It is well-suited for local storage and large-scale data transfer. Snowball Edge Compute Optimized devices provide 52 vCPUs, 42 terabytes of usable block or object storage, and an optional GPU for use cases such as advanced machine learning and full motion video analysis in disconnected environments. Customers can use these two options for data collection, machine learning and processing, and storage in environments with intermittent connectivity (such as manufacturing, industrial, and transportation) or in extremely remote locations (such as military or maritime operations) before shipping it back to AWS. These devices may also be rack mounted and clustered together to build larger, temporary installations.

AWS Snowball has three pricing elements to consider: usage, device type, and term of use.

First, understand your planned use case. Is it data transfer only, or will you be running compute on the device? You can use either device for data transfer or computing, but it is more cost-effective to use a Snowball Edge Storage Optimized for data transfer jobs.

Second, choose your device, either Snowball Edge Storage Optimized or Snowball Edge Compute Optimized. You can also select the option to run GPU instances on Snowball Edge Compute Optimized for edge applications.

For on-demand use, you pay a service fee per data transfer job, which includes 10 days of on-site Snowball Edge device usage. Shipping days, including the day the device is received and the day it is

shipped back to AWS, are not counted toward the 10 days. After the 10 days, you pay a low per-day fee for each additional day you keep the device.

For 1-year or 3-year commitments, please contact your sales team; you cannot make this selection in the AWS Console.

Data transferred into AWS does not incur any data transfer fees, and standard pricing applies for data stored in the AWS Cloud.

For pricing details, see [AWS Snowball Pricing](#).

AWS Snowmobile

AWS Snowmobile moves up to 100 PB of data in a 45-foot long ruggedized shipping container and is ideal for multi-petabyte or Exabyte-scale digital media migrations and data center shutdowns. A Snowmobile arrives at the customer site and appears as a network-attached data store for more secure, high-speed data transfer. After data is transferred to Snowmobile, it is driven back to an AWS Region where the data is loaded into Amazon S3.

Snowmobile pricing is based on the amount of data stored on the truck per month.

Snowmobile can be made available for use with AWS services in select [AWS regions](#). Please follow up with [AWS Sales](#) to discuss data transport needs for your specific region and schedule an evaluation.

For pricing details, see [AWS Snowmobile Pricing](#).

Amazon RDS

[Amazon RDS](#) is a web service that makes it easy to set up, operate, and scale a relational database in the cloud. It provides cost-efficient and resizable capacity while managing time-consuming database administration tasks, so you can focus on your applications and business.

Estimating Amazon RDS costs

The factors that drive the costs of Amazon RDS include:

- **Clock hours of server time:** Resources incur charges when they are running—for example, from the time you launch a DB instance until you terminate it.
- **Database characteristics:** The physical capacity of the database you choose will affect how much you are charged. Database characteristics vary depending on the database engine, size, and memory class.
- **Database purchase type:** When you use On-Demand DB Instances, you pay for compute capacity for each hour your DB Instance runs, with no required minimum commitments. With Reserved DB Instances, you can make a low, one-time, upfront payment for each DB Instance you wish to reserve for a 1- or 3-year term.
- **Number of database instances:** With Amazon RDS, you can provision multiple DB instances to handle peak loads.
- **Provisioned storage:** There is no additional charge for backup storage of up to 100 percent of your provisioned database storage for an active DB Instance. After the DB Instance is terminated, backup storage is billed per GB per month.
- **Additional storage:** The amount of backup storage in addition to the provisioned storage amount is billed per GB per month.
- **Long Term Retention:** Long Term Retention is priced per vCPU per month for each database instance in which it is enabled. The price depends on the RDS instance type used by your database, and may vary by region. If Long Term Retention is turned off, performance data older than 7 days is deleted.

- **API Requests:** The API free tier includes all calls from the Performance Insights dashboard as well as 1 million calls outside of the Performance Insights dashboard. API requests outside of the Performance Insights free tier are charged at \$0.01 per 1,000 requests.
- **Deployment type:** You can deploy your DB Instance to a single Availability Zone (analogous to a standalone data center) or multiple Availability Zones (analogous to a secondary data center for enhanced availability and durability). Storage and I/O charges vary, depending on the number of Availability Zones you deploy to.
- **Data transfer:** Inbound data transfer is free, and outbound data transfer costs are tiered.

Depending on your application's needs, it's possible to optimize your costs for Amazon RDS database instances by purchasing reserved Amazon RDS database instances. To purchase Reserved Instances, you make a low, one-time payment for each instance you want to reserve and in turn receive a significant discount on the hourly usage charge for that instance.

For more information, see [Amazon RDS pricing](#).

Amazon DynamoDB

[Amazon DynamoDB](#) is a fast and flexible [NoSQL database](#) service for all applications that need consistent, single-digit millisecond latency at any scale. It is a fully managed cloud database and supports both document and key-value store models. Its flexible data model, reliable performance, and automatic scaling of throughput capacity make it a great fit for mobile, web, games, ad tech, IoT, and many other applications.

Amazon DynamoDB pricing at a glance

DynamoDB charges for reading, writing, and storing data in your DynamoDB tables, along with any optional features you choose to enable. DynamoDB has two capacity modes and those come with specific billing options for processing reads and writes on your tables: on-demand capacity mode and provisioned capacity mode.

DynamoDB read requests can be either strongly consistent, eventually consistent, or transactional.

On-Demand Capacity Mode

With on-demand capacity mode, you pay per request for the data reads and writes your application performs on your tables. You do not need to specify how much read and write throughput you expect your application to perform as DynamoDB instantly accommodates your workloads as they ramp up or down. DynamoDB charges for the core and optional features of DynamoDB.

Table : Amazon DynamoDB On-Demand Pricing

Core Feature Billing unit	Details
Read request unit (RRU)	<p>API calls to read data from your table are billed in RRU.</p> <p>A strongly consistent read request of up to 4 KB requires one RRU.</p> <p>For items larger than 4 KB, additional RRUs are required.</p> <p>For items up to 4 KB,</p>

Core Feature Billing unit	Details
	An eventually consistent read request requires one-half RRU. A transactional read request requires two RRUs
Write request unit (WRU)	Each API call to write data to your table is a WRU A <i>standard</i> WRU can write an item up to 1KB. Items larger than 1 KB require additional WRUs. <i>Transactional</i> write requires two WRUs.

Example RRU:

- A strongly consistent read request of an 8 KB item requires two read request units
- An eventually consistent read of an 8 KB item requires one read request unit.
- A transactional read of an 8 KB item requires four read request units.

Example WRU:

- A write request of a 1 KB item requires one WRU
- A write request of a 3 KB item requires three WRUs.
- A transactional write request of a 3 KB item requires six WRUs.

For details on how DynamoDB charges for the core and optional features of DynamoDB, see [Pricing for On-Demand Capacity](#).

Provisioned Capacity Mode

With provisioned capacity mode, you specify the number of data reads and writes per second that you require for your application. You can use auto scaling to automatically adjust your table's capacity based on the specified utilization rate to ensure application performance while reducing costs.

Table : Amazon DynamoDB Provisioned Capacity Mode

Core Feature Billing unit	Details
Read Capacity unit (RCU)	API calls to read data from your table is an RCU. Items up to 4 KB in size, one RCU can perform one <i>strongly consistent</i> read request per second. For Items larger than 4 KB require additional RCUs For items up to 4 KB, One RCU can perform two <i>eventually consistent</i> read requests per second Transactional read requests require two RCUs to perform one read per second

Core Feature Billing unit	Details
Write Capacity Unit (WCU)	<p>Each API call to write data to your table is a write request</p> <p>For items up to 1 KB in size, one WCU can perform one <i>standard</i> write request per second</p> <p>Items larger than 1 KB require additional WCUs.</p> <p><i>Transactional</i> write requests require two WCUs to perform one write per second for items up to 1 KB</p>
Data Storage	<p>DynamoDB monitors the size of tables continuously to determine storage charges</p> <p>DynamoDB measures the size of your billable data by adding the raw byte size of the data you upload plus a per-item storage overhead of 100 bytes to account for indexing.</p> <p>First 25 GB stored per month is free</p>

Example WCU

- A standard write request of a 1 KB item would require one WCU.
- A standard write request of a 3 KB item would require three WCUs.
- A transactional write request of a 3 KB item would require six WCUs.

Example RCU:

- A strongly consistent read of an 8 KB item would require two RCUs.
- An eventually consistent read of an 8 KB item would require one RCU.
- A transactional read of an 8 KB item would require four RCUs.

For details see [Amazon DynamoDB pricing](#).

Data transfer

There is no additional charge for data transferred between Amazon DynamoDB and other AWS services within the same Region. Data transferred across Regions (e.g., between Amazon DynamoDB in the US East (Northern Virginia) Region and Amazon EC2 in the EU (Ireland) Region) will be charged on both sides of the transfer.

Global tables

[Global tables](#) builds on DynamoDB's global footprint to provide you with a fully managed, multi-region, and multi-master database that provides fast local read and write performance for massively scaled, global applications. Global tables replicates your Amazon DynamoDB tables automatically across your choice of AWS Regions.

DynamoDB charges for global tables usage based on the resources used on each replica table. Write requests for global tables are measured in replicated WCUs instead of standard WCUs. The number of replicated WCUs consumed for replication depends on the version of global tables you are using.

Read requests and data storage are billed consistently with standard tables (tables that are not global tables). If you add a table replica to create or extend a global table in new Regions, DynamoDB charges for a table restore in the added regions per gigabyte of data restored. Cross-Region replication and adding replicas to tables that contain data also incur charges for data transfer out.

For more information, see [Best Practices and Requirements for Managing Global Tables](#).

Learn more about pricing for additional DynamoDB features at the [Amazon DynamoDB pricing page](#).

Amazon CloudFront

[Amazon CloudFront](#) is a global content delivery network (CDN) service that securely delivers data, videos, applications, and APIs to your viewers with low latency and high transfer speeds.

Amazon CloudFront pricing

Amazon CloudFront charges are based on the data transfers and requests used to deliver content to your customers. There are no upfront payments or fixed platform fees, no long-term commitments, no premiums for dynamic content, and no requirements for professional services to get started. There is no charge for data transferred from AWS services such as Amazon S3 or Elastic Load Balancing. And, best of all, you can get started with CloudFront for free.

When you begin to estimate the cost of Amazon CloudFront, consider the following:

- **Data Transfer OUT (Internet/Origin):** The amount of data transferred out of your Amazon CloudFront edge locations.
- **HTTP/HTTPS Requests:** The number and type of requests (HTTP or HTTPS) made and the geographic region in which the requests are made.
- **Invalidation Requests:** No additional charge for the first 1,000 paths requested for invalidation each month. Thereafter, \$0.005 per path requested for invalidation.
- **Field Level Encryption Requests:** Field-level encryption is charged based on the number of requests that need the additional encryption; you pay \$0.02 for every 10,000 requests that CloudFront encrypts using field-level encryption in addition to the standard HTTPS request fee.
- **Dedicated IP Custom SSL:** \$600 per month for each custom SSL certificate associated with one or more CloudFront distributions using the Dedicated IP version of custom SSL certificate support. This monthly fee is pro-rated by the hour.

For more information, see [Amazon CloudFront pricing](#).

Amazon Kendra

[Amazon Kendra](#) is a highly accurate and easy to use enterprise search service that's powered by machine learning. Amazon Kendra enables developers to add search capabilities to their applications so their end users can discover information stored within the vast amount of content spread across their company. When you type a question, the service uses machine learning algorithms to understand the context and return the most relevant results, whether that be a precise answer or an entire document. For example, you can ask a question like "How much is the cash reward on the corporate credit card?" and Amazon Kendra will map to the relevant documents and return a specific answer like "2%".

Amazon Kendra pricing

With the Amazon Kendra service, you pay only for what you use. There is no minimum fee or usage requirement. Once you provision Amazon Kendra by creating an index, you are charged for Amazon

Kendra hours from the time an index is created until it is deleted. Partial index instance-hours are billed in one-second increments. This applies to Kendra Enterprise Edition and Kendra Developer Edition.

Amazon Kendra comes in two editions. Kendra Enterprise Edition provides a high-availability service for production workloads. Kendra Developer Edition provides developers with a lower-cost option to build a proof-of-concept; this edition is not recommended for production workloads.

You can get started for free with the Amazon Kendra Developer Edition that provides free usage of up to 750 hours for the first 30 days. Connector usage does not qualify for free usage, regular run time and scanning pricing will apply. If you exceed the free tier usage limits, you will be charged the Amazon Kendra Developer Edition rates for the additional resources you use. See [Amazon Kendra Pricing](#) for pricing details.

Amazon Macie

Amazon Macie is a fully managed data security and data privacy service that uses machine learning and pattern matching to discover and protect your sensitive data in AWS. Amazon Macie uses machine learning and pattern matching to cost efficiently discover sensitive data at scale. Macie automatically detects a large and growing list of sensitive data types, including personally identifiable information (PII) such as names, addresses, and credit card numbers. It also gives you constant visibility of the data security and data privacy of your data stored in Amazon S3. Macie is easy to set up with one click in the AWS Management Console or a single API call. Macie provides multi-account support using AWS Organizations, so you can enable Macie across all of your accounts with a few clicks.

Amazon Macie pricing

With Amazon Macie, you are charged based on the number of Amazon S3 buckets evaluated for bucket-level security and access controls and the quantity of data processed for sensitive data discovery.

When you enable Macie, the service will gather detail on all of your S3 buckets, including bucket names, size, object count, resource tags, encryption status, access controls, and region placement. Macie will then automatically and continually evaluate all of your buckets for security and access control, alerting you to any unencrypted buckets, publicly accessible buckets, or buckets shared with an AWS account outside of your organization. You are charged based on the total number of buckets in your account after the 30-day free trial and charges are pro-rated per day.

After enabling the service, you are able to configure and submit buckets for sensitive data discovery. This is done by selecting the buckets you would like scanned, configuring a one-time or periodic sensitive data discovery job, and submitting it to Macie. Macie only charges for the bytes processed in supported object types it inspects. As part of Macie sensitive data discovery jobs, you will also incur the standard Amazon S3 charges for GET and LIST requests. See *Requests and data retrievals* pricing on the [Amazon S3 pricing page](#).

Free tier | Sensitive data discovery

For sensitive data discovery jobs, the first 1 GB processed every month in each account comes at no cost. For each GB processed beyond the first 1 GB, charges will occur. Please refer this [link](#) for pricing details.

*You are only charged for jobs you configure and submit to the service for sensitive data discovery

Amazon Kinesis

Amazon Kinesis makes it easy to collect, process, and analyze real-time, streaming data so you can get timely insights and react quickly to new information. Amazon Kinesis offers key capabilities to cost-effectively process streaming data at any scale, along with the flexibility to choose the tools that best

suit the requirements of your application. With Amazon Kinesis, you can ingest real-time data such as video, audio, application logs, website clickstreams, and IoT telemetry data for machine learning, analytics, and other applications. Amazon Kinesis enables you to process and analyze data as it arrives and respond instantly instead of having to wait until all your data is collected before the processing can begin.

Amazon Kinesis Data Streams is a scalable and durable real-time data streaming service that can continuously capture gigabytes of data per second from hundreds of thousands of sources. See [Amazon Kinesis Data Streams Pricing](#) for pricing details.

Amazon Kinesis Data Firehose is the easiest way to capture, transform, and load data streams into AWS data stores for near real-time analytics with existing business intelligence tools. See [Amazon Kinesis Data Firehose Pricing](#) for pricing details.

Amazon Kinesis Data Analytics is the easiest way to process data streams in real time with SQL or Apache Flink without having to learn new programming languages or processing frameworks. See [Amazon Kinesis Data Analytics Pricing](#) for pricing details.

Amazon Kinesis Video Streams

[Amazon Kinesis Video Streams](#) makes it easy to securely stream media from connected devices to AWS for storage, analytics, machine learning (ML), playback, and other processing. Kinesis Video Streams automatically provisions and elastically scales all the infrastructure needed to ingest streaming media from millions of devices. It durably stores, encrypts, and indexes media in your streams, and allows you to access your media through easy-to-use APIs. Kinesis Video Streams enables you to quickly build computer vision and ML applications through integration with Amazon Rekognition Video, Amazon SageMaker, and libraries for ML frameworks such as Apache MxNet, TensorFlow, and OpenCV. For live and on-demand playback, Kinesis Video Streams provides fully-managed capabilities for HTTP Live Streaming (HLS) and Dynamic Adaptive Streaming over HTTP (DASH). Kinesis Video Streams also supports ultra-low latency two-way media streaming with WebRTC, as a fully managed capability.

Kinesis Video Streams is ideal for building media streaming applications for camera-enabled IoT devices and for building real-time computer vision-enabled ML applications that are becoming prevalent in a wide range of use cases.

Amazon Kinesis Video Streams pricing

You pay only for the volume of data you ingest, store, and consume in your video streams.

WebRTC pricing

If you use WebRTC capabilities, you pay for the number of signaling channels that are active in a given month, number of signaling messages sent and received, and TURN streaming minutes used for relaying media. A signaling channel is considered active in a month if at any time during the month a device or an application connects to it. TURN streaming minutes are metered in 1-minute increments.

Note

You will incur standard AWS data transfer charges when you retrieve data from your video streams to destinations outside of AWS over the internet.

See [Amazon Kinesis Video Streams Pricing](#) for pricing details.

AWS IoT Events

[AWS IoT Events](#) helps companies continuously monitor their equipment and fleets of devices for failure or changes in operation and trigger alerts to respond when events occur. AWS IoT Events recognizes

events across multiple sensors to identify operational issues, such as equipment slowdowns, and generates alerts such as notifying support teams of an issue. AWS IoT Events offers a managed complex event detection service on the AWS Cloud, accessible through the AWS IoT Events console, a browser-based GUI where you can define and manage your event detectors, or direct ingest application program interfaces (APIs), code that allows two applications to communicate with each other. Understanding equipment or a process based on telemetry from a single sensor is often not possible; a complex event detection service will combine multiple sources of telemetry to gain full insight into equipment and processes. You define conditional logic and states inside AWS IoT Events to evaluate incoming telemetry data to detect events in equipment or a process. When AWS IoT Events detects an event, it can trigger pre-defined actions in another AWS service, such as sending alerts through Amazon Simple Notification Service (Amazon SNS).

AWS IoT Events pricing

With AWS IoT Events, you pay only for what you use with no minimum fees or mandatory service usage. When you create an event detector in AWS IoT Events, you apply conditional logic such as if-then-else statements to understand events, such as when a motor might be stuck. You are only charged for each message that is evaluated in AWS IoT Events.

See [AWS IoT Events Pricing](#) for pricing details.

The AWS Free Tier is available to you for 12 months starting on the date you create your AWS account. When your free usage expires or if your application use exceeds the free usage tiers, you simply pay the above rates. Your usage is calculated each month across all regions and is automatically applied to your bill. Note that free usage does not accumulate from one billing period to the next.

AWS Cost Optimization

AWS enables you to take control of cost and continuously optimize your spend, while building modern, scalable applications to meet your needs. AWS's breadth of services and pricing options offer the flexibility to effectively manage your costs and still keep the performance and capacity you require. AWS is dedicated to helping customers achieve highest saving potential. During this period of crisis, we will work with you to develop a plan that meets your financial needs. Get started with the steps below that will have an immediate impact on your bill today.

Choose the right pricing models

Use Reserved Instances (RI) to reduce Amazon RDS, Amazon Redshift, Amazon ElastiCache, and Amazon Elasticsearch Service costs

For certain services like Amazon EC2 and Amazon RDS, you can invest in reserved capacity. With [Reserved Instances](#), you can save up to 72% over equivalent on-demand capacity. Reserved Instances are available in 3 options – All up-front (AURI), partial up-front (PURI) or no upfront payments (NURI). Use the recommendations provided in AWS Cost Explorer RI purchase recommendations, which is based on your Amazon RDS, Amazon Redshift, Amazon ElastiCache, and Amazon Elasticsearch Service usage.

Amazon EC2 Cost Savings

Use Amazon [Spot Instances](#) (p. 10) to reduce EC2 costs or use Compute [Savings Plans](#) (p. 10) to reduce EC2, Fargate and Lambda cost.

Match Capacity with Demand

Identify Amazon EC2 instances with low-utilization and reduce cost by stopping or rightsizing

Use [AWS Cost Explorer Resource Optimization](#) to get a report of EC2 instances that are either idle or have low utilization. You can reduce costs by either stopping or downsizing these instances. Use [AWS Instance Scheduler](#) to automatically stop instances. Use [AWS Operations Conductor](#) to automatically resize the EC2 instances (based on the recommendations report from Cost Explorer).

Identify Amazon RDS, Amazon Redshift instances with low utilization and reduce cost by stopping (RDS) and pausing (Redshift)

Use the Trusted Advisor Amazon [RDS Idle DB instances check](#), to identify DB instances which have not had any connection over the last 7 days. To reduce costs, stop these DB instances using the automation steps described in this [blog post](#). For Redshift, use the Trusted Advisor Underutilized [Redshift clusters check](#), to identify clusters which have had no connections for the last 7 days, and less than 5% cluster wide average CPU utilization for 99% of the last 7 days. To reduce costs, pause these clusters using the steps in this [blog](#).

Analyze Amazon DynamoDB usage and reduce cost by leveraging Autoscaling or On-demand

Analyze your DynamoDB usage by monitoring 2 metrics, ConsumedReadCapacityUnits and ConsumedWriteCapacityUnits, in CloudWatch. To automatically scale (in and out) your DynamoDB table, use the AutoScaling feature. Using the steps [here](#), you can enable AutoScaling on your existing tables. Alternately, you can also use the on-demand option. This option allows you to pay-per-request

for read and write requests so that you only pay for what you use, making it easy to balance costs and performance.

Implement processes to identify resource waste

Identify Amazon EBS volumes with low-utilization and reduce cost by snapshotting then deleting them

EBS volumes that have very low activity (less than 1 IOPS per day) over a period of 7 days indicate that they are probably not in use. Identify these volumes using the Trusted Advisor Underutilized Amazon [EBS Volumes Check](#). To reduce costs, first snapshot the volume (in case you need it later), then delete these volumes. You can automate the creation of snapshots using the [Amazon Data Lifecycle Manager](#). Follow the steps [here](#) to delete EBS volumes.

Analyze Amazon S3 usage and reduce cost by leveraging lower cost storage tiers

Use [S3 Analytics](#) to analyze storage access patterns on the object data set for 30 days or longer. It makes recommendations on where you can leverage [S3 Infrequently Accessed](#) (S3 IA) to reduce costs. You can automate moving these objects into lower cost storage tier using [Life Cycle Policies](#). Alternately, you can also use [S3 Intelligent-Tiering](#), which automatically analyzes and moves your objects to the appropriate storage tier.

Review networking and reduce costs by deleting idle load balancers

Use the Trusted Advisor Idle [Load Balancers check](#) to get a report of load balancers that have RequestCount of less than 100 over the past 7 days. Then, use the steps [here](#), to delete these load balancers to reduce costs. Additionally, use the steps provided in this [blog](#), review your data transfer costs using Cost Explorer.

AWS Support Plan Pricing

AWS Support provides a mix of tools and technology, people, and programs designed to proactively help you optimize performance, lower costs, innovate faster and focused on solving some of the toughest challenges that hold you back in your cloud journey.

There are three types of support plans available: Developer, Business, and Enterprise. For more details, see [Compare AWS Support Plans](#) and [AWS Support Plan Pricing](#).

Cost calculation examples

The following sections use the [AWS Pricing Calculator](#) to provide example cost calculations for two use cases.

Topics

- [AWS Cloud cost calculation example \(p. 28\)](#)
- [Hybrid cloud cost calculation example \(p. 31\)](#)

AWS Cloud cost calculation example

This example is a common use case of a dynamic website hosted on AWS using Amazon EC2, AWS Auto Scaling, and Amazon RDS. The Amazon EC2 instance runs the web and application tiers, and AWS Auto Scaling matches the number of instances to the traffic load. Amazon RDS uses one DB instance for its primary storage, and this DB instance is deployed across multiple Availability Zones.

Architecture

Elastic Load Balancing balances traffic to the Amazon EC2 Instances in an AWS Auto Scaling group, which adds or subtracts Amazon EC2 Instances to match load. Deploying Amazon RDS across multiple Availability Zones enhances data durability and availability. Amazon RDS provisions and maintains a standby in a different Availability Zone for automatic failover in the event of outages, planned or unplanned. The following illustration shows the example architecture for a dynamic website using Amazon EC2, AWS Auto Scaling, Security Groups to enforce least-privilege access to AWS infrastructure and selected architecture components, and one Amazon RDS database instance across multiple Availability Zones (Multi AZ deployment). All these components are deployed into single region and VPC. The VPC is spread out into two availability zones to support failover scenarios with and Route 53 Resolver to manage and route requests for 1 hosted zone towards Elastic Load Balancer.

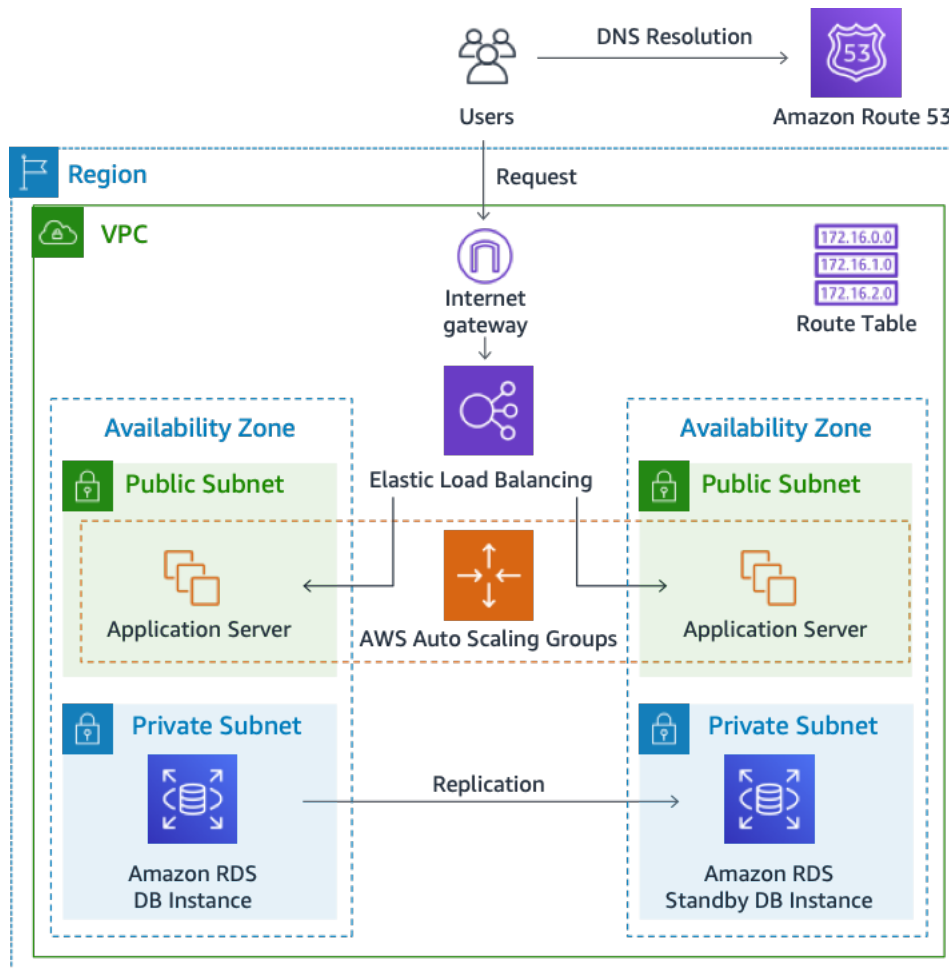


Figure 3: AWS Cloud deployment architecture

Daily usage profile

You can monitor daily usage for your application so that you can better estimate your costs. For instance, you can look at the daily pattern to figure out how your application handles traffic. For each hour, track how many hits you get on your website and how many instances are running, and then add up the total number of hits for that day.

Hourly instance pattern = (hits per hour on website) / (number of instances)

Examine the number of Amazon EC2 instances that run each hour, and then take the average. You can use the number of hits per day and the average number of instances for your calculations.

Daily profile = SUM(Hourly instance pattern) / 24

Amazon EC2 cost breakdown

The following table shows the characteristics for Amazon EC2 used for this dynamic site in the US East Region.

Characteristic	Estimated Usage	Description
Utilization	100%	All infrastructure components run 24 hour per day, 7 days per week
Instance	t3a.xlarge	16 GB memory, 4 vCPU
Storage	Amazon EBS SSD gp2	1 EBS volume per instance with 30 GB of storage per volume
Data backup	Daily EBS snapshots	1 EBS volume per instance with 30 GB of storage per volume
Data transfer	Data in: 1 Tb/month Data out: 1 Tb/month	10% incremental change per day
Instance scale	4	On average per day, there are 4 instances running
Load Balancing	20 Gb/Hour	Elastic Load Balancing is used 24 hours per day, 7 days per week. It processes a total of 20 Gb/ Hour (data in + data out)
Database	MySQL, db.m5.large instance with 8 GB memory, 2 vCPUs, 100 GB storage	Multi-AZ deployment with synchronous standby replica in separate Availability Zone

The total cost for one month is the sum of the cost of the running services and data transfer out, minus the AWS Free Tier discount. We calculated the total cost using the [AWS Pricing Calculator](#).

Table : Cost breakdown

Service	Monthly	Annually	Configuration
Elastic Load Balancing	\$87.60	\$1051.20	Number of Network Load Balancers (1), Processed bytes per NLB for TCP (20 GB per hour)
Amazon EC2	\$439.16	\$5269.92	Operating system (Linux), Quantity (4), Storage for each EC2 instance (General Purpose SSD (gp2)), Storage amount (30 GB), Instance type (t3a.xlarge)
Amazon Elastic IP address	\$0	\$0	Number of EC2 instances (1), Number of EIPs per instance (1)
Amazon RDS for MySQL	\$272.66	\$ 3271.92	Quantity (1) db.m5.large, Storage

Service	Monthly	Annually	Configuration
			for each RDS instance (General Purpose SSD [gp2]), Storage amount (100 GB)
Amazon Route 53	\$183.00	\$2,196.00	Hosted Zones (1), Number of Elastic Network Interfaces (2), Basic Checks Within AWS (0)
Amazon Virtual Private Cloud (Amazon VPC)	\$92.07	\$1,104.84	Data Transfer cost, Inbound (from: Internet) 1 TB per month Outbound (to: Internet) 1 TB per month Intra-Region 0 TB per month

Hybrid cloud cost calculation example

This example is a hybrid cloud use case of [AWS Outposts](#) deployed on-premises connected to AWS Cloud using AWS Direct Connect. AWS Outposts extends the existing VPC from the selected AWS Region to the customer data center. Selected AWS services required to run on-premises (i.e. Amazon EKS) are available at AWS Outposts inside the Outpost Availability Zone, deployed inside a separate subnet.

Hybrid architecture description

The following example shows Outpost deployment with distributed Amazon EKS service extending to on-premises environments.

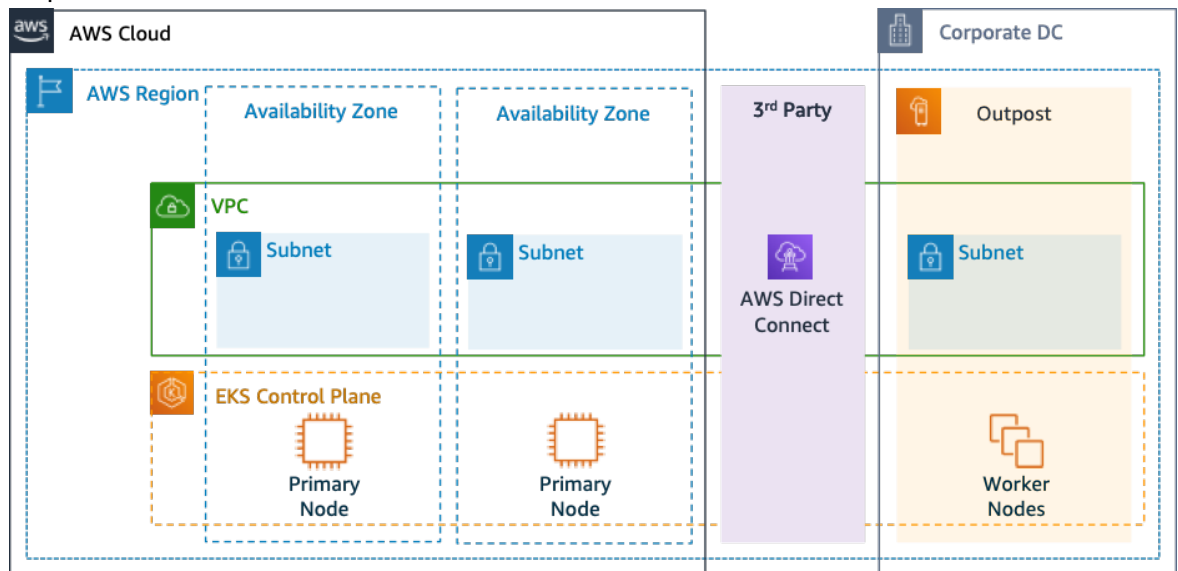


Figure 4: AWS Outpost with Amazon EKS Control Plane and Data Plane Architecture

Architecture

- The Control Plane for Amazon EKS remains in the Region, which means in the case of Amazon EKS, the Kubernetes Primary node will stay in the Availability Zone deployed to the Region (not on the Outposts).
- The Amazon EKS worker nodes are deployed on the Outpost, controlled by Primary node deployed in the Availability Zone.

Traffic Flow

- The EKS Control Plane Traffic between EKS, AWS metrics and Amazon CloudWatch transits third-party network (AWS Direct Connect/AWS Site-to-Site VPN to the AWS Region).
- The Application / Data Traffic is isolated from Control plane and distributed between Outposts and local network.
- Distribution of AMIs (deployed on Outpost) is driven by central Amazon ECR in Region, however all images are cached locally on the Outpost.

Load Balancers

- Application Load Balancer is supported on Outpost as the only local Elastic Load Balancing available
- The Network Load Balancer and Classic Load Balancer stay in the Region, but targets deployed at AWS Outposts are supported (including Application Load Balancer).
- On-premises (inside corporate DC) Load Balancers (i.e. F5 BIG IP, NetScaler) can be deployed and routed via Local Gateway (inside AWS Outpost).

Hybrid cloud components selection

Customers can choose from a range of pre-validated Outposts configurations (*Figure 1*) offering a mix of EC2 and EBS capacity designed to meet a variety of application needs. AWS can also work with customer to create a customized configuration designed for their unique application needs.

To consider correct configuration, make sure to verify deployment and operational parameters of the selected physical location for AWS Outpost rack installation. The following example represents a set of parameters highlighting facility, networking and power requirements needed for location validation (selected parameter: example value):

Purchase Option: All Upfront

Term: 3 Years

Max on premises power capacity: 20kVA

Max weight: 2,500lb

Networking uplink speed: 100Gbps

Number of Racks: 1

Average Power Draw per Rack: 9.34

Constraint (power draw/weight): Power Draw

Total Outpost vCPU: 480

Total Outpost Memory: 2,496GiB

In addition to minimum parameters, you should make deployment assumptions prior to any order to minimize performance and security impact on existing infrastructure landscape, deeply affecting existing cost of on-premises infrastructure (selected question: example assumption).

What is the speed of the uplink ports from your Outposts Network Devices (OND): 40 or 100Gbps

How many uplinks per Outpost Networking Device (OND) will you use to connect the AWS Outpost to your network: 4 uplinks

How will the Outpost service link (the Outpost control plane) access AWS services: Service link will access AWS over a Direct Connect public VIF

Is there a firewall between Outposts and the Internet: Yes

These assumptions together with selected components will further lead to an architecture with higher granularity of details influencing overall cost of a hybrid cloud architecture deployment (Figure 4).

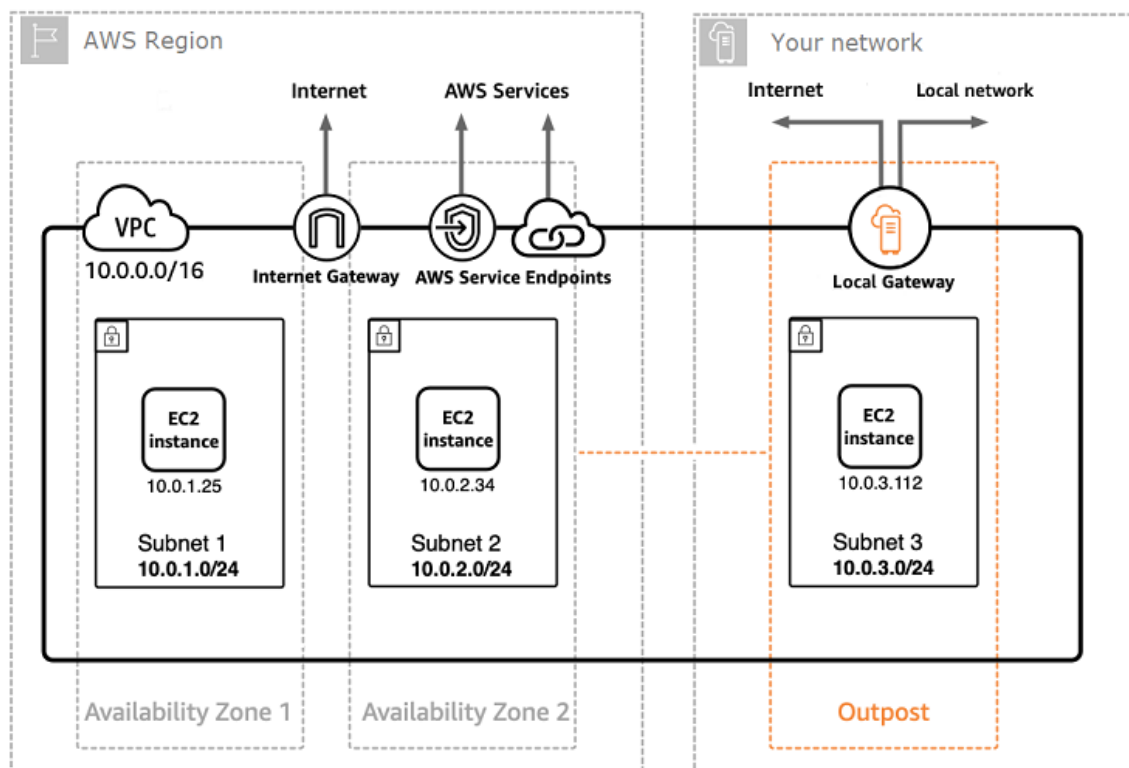


Figure 5 : Hybrid cloud architecture deployment example

Hybrid cloud architecture cost breakdown

Hybrid cloud cost include multiple layers and components deployed across the AWS cloud and on-premises location. When you use AWS Managed Services on AWS Outposts, you are charged only for the services based on usage by instance-hour and excludes underlying EC2 instance and EBS storage charges.

Breakdown of these services is showcased in next sections for a 3-year term with partial upfront, all upfront, and no upfront options (EC2 and EBS capacity). Price includes delivery, installation, servicing and removal at the end of term – there is no additional charge.

Outpost rack charges (customized example)

EC2 Charges

- c5.24xlarge, 11 TB
 - \$7,148.67 monthly;
 - \$123,650.18 upfront, \$3,434.73 monthly
 - \$239,761.41 upfront
- 1 m5.24xlarge, 11 TB
 - \$7,359.69 monthly
 - \$127,167.06 upfront, \$3,532.42 monthly
 - \$246,373.14 upfront

EBS Charges

- 11 TB EBS tier is priced at \$0.30/GB monthly

Conclusion

Although the number and types of services offered by AWS have increased dramatically, our philosophy on pricing has not changed. You pay as you go, pay for what you use, pay less as you use more, and pay even less when you reserve capacity. All these options are empowering AWS customers to choose their preferred pricing model and increase flexibility of their cost strategy.

Projecting costs for a use case, such as web application hosting, can be challenging, because a solution typically uses multiple features across multiple AWS products, which in turn means there are more factors and purchase options to consider.

The best way to estimate costs is to examine the fundamental characteristics for each AWS product, estimate your usage for each characteristic, and then map that usage to the prices posted on the website.

You can use the [AWS Pricing Calculator](#) to estimate your monthly bill. The calculator provides a per-service cost breakdown, as well as an aggregate monthly estimate. You can also use the calculator to see an estimation and breakdown of costs for common solutions.

Remember, you can get started with most AWS services at no cost using the [AWS Free Tier](#).

Contributors

Contributors to this document include:

- Vladimir Baranek, Principal Partner Solution Architect, Amazon Web Services
- Senthil Arumugam, Senior Partner Solutions Architect, Amazon Web Services
- Mihir Desai, Senior Partner Solutions Architect, Amazon Web Services

Further Reading

For additional information, see:

- [AWS Pricing](#)
- [AWS Pricing Calculator](#)
- [AWS Free Tier](#)
- [AWS Cost Management](#)
- [AWS Cost and Usage Reports](#)
- [AWS Cloud Economics Center](#)

Document Revisions

To be notified about updates to this whitepaper, subscribe to the RSS feed.

update-history-change	update-history-description	update-history-date
Whitepaper updated (p. 38)	Updated and added service pricing details, options, calculation, and examples.	October 30, 2020
Initial publication (p. 38)	Whitepaper first published.	June 1, 2018

Notices

Customers are responsible for making their own independent assessment of the information in this document. This document: (a) is for informational purposes only, (b) represents current AWS product offerings and practices, which are subject to change without notice, and (c) does not create any commitments or assurances from AWS and its affiliates, suppliers or licensors. AWS products or services are provided “as is” without warranties, representations, or conditions of any kind, whether express or implied. The responsibilities and liabilities of AWS to its customers are controlled by AWS agreements, and this document is not part of, nor does it modify, any agreement between AWS and its customers.

© 2020 Amazon Web Services, Inc. or its affiliates. All rights reserved.