

# Sales Insights Dashboard



Home

Dashboard

## Sales Analysis

Top Products and Customers

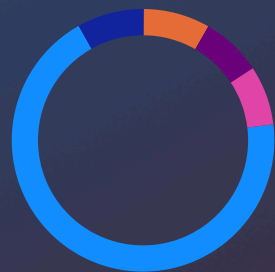
Jun 17

Jul 17

Aug 17

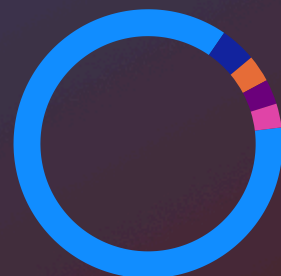
Sep 17

### Top 5 Customers



- Electricalsara...
- Electricalslyti...
- Excel Stores
- Premium Sto...
- Nixon

### Top 5 Products



- (Blank)
- Prod040
- Prod159
- Prod065
- Prod018

Total Revenue

984.8M

Total Sales

2.4M

Revenue Growth Rate

1.52%

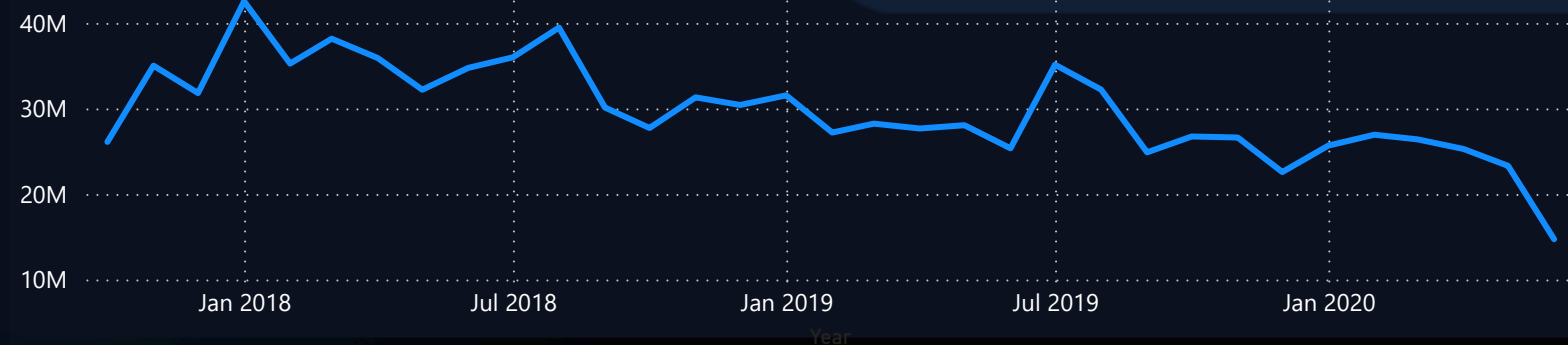
2017

2018

2019

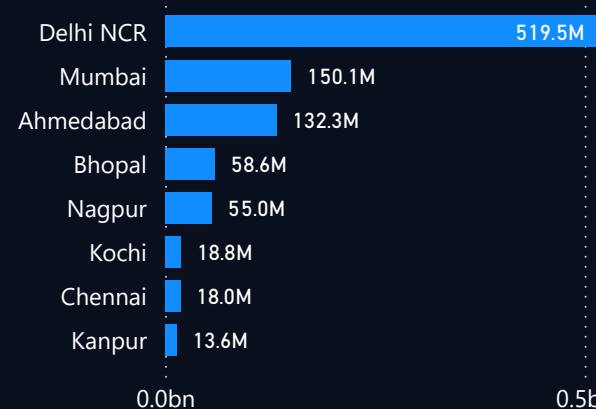
2020

### Revenue Trend



Monthly Revenue Trend (2017-2020)

### Revenue by Markets



### Sales Qty by Markets

