

# Summary

Archive\_Date

1/31/2018

3/31/2021

Case\_Type

All

Speciality\_Name

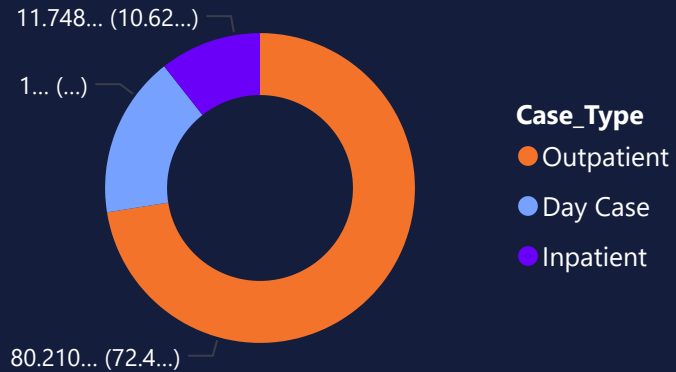
All

709K

Latest Month Wait List

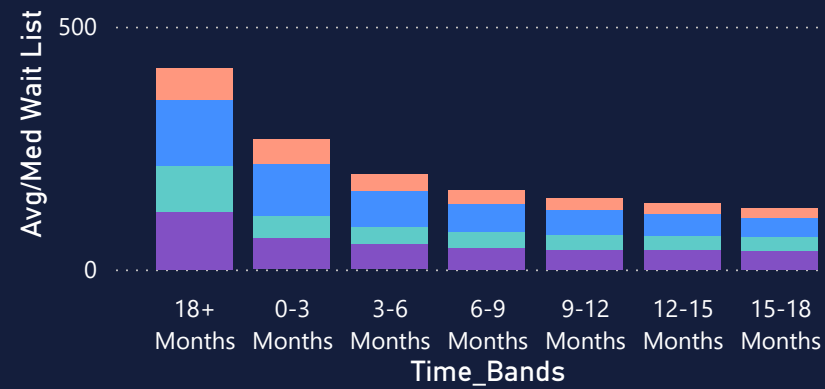
640K

PY Latest Month Wait List



Avg/Med Wait List by Time\_Bands and Age\_Profile

**Age\_Profile** 0-15 0-15 16-64 65+



Otolaryngology (ENT)

159.44

Avg/Med Wait List

Paed Orthopaedic

264.45

Avg/Med Wait List

Paediatric Dermatology

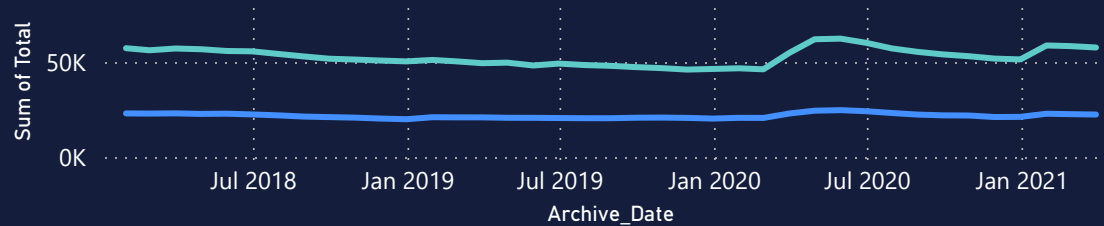
233.15

Avg/Med Wait List

Paediatric ENT

Sum of Total by Archive\_Date and Case\_Type

**Case\_Type** Day Case Inpatient



Sum of Total by Archive\_Date and Case\_Type

**Case\_Type** Outpatient

