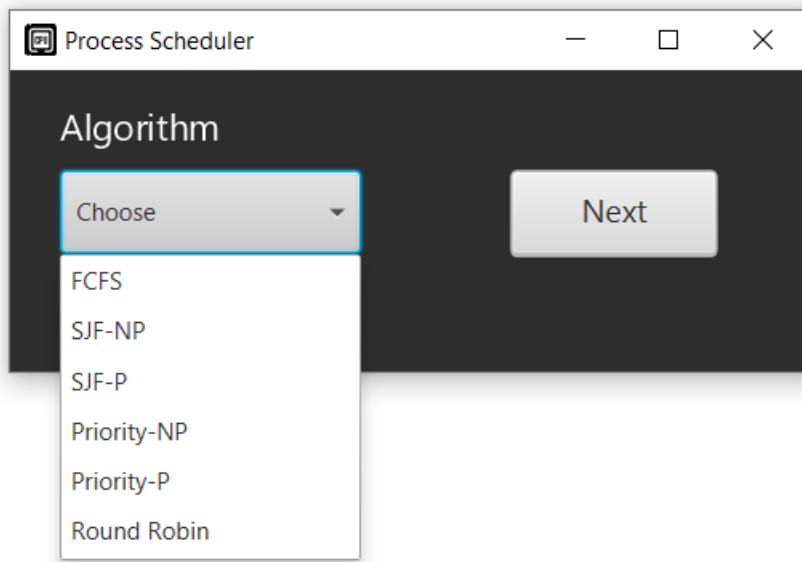


Names	ID
David Ayman Mahrous	1900904
Kerolos Sameh El-Shaip Boles	1900144
Nada Amin Abdelsattar	1900594
Kerollos George Sobhi	1900506
Mikhail Sobhy Morad	1900269
Mark Emad Kadies	1901510

Screenshots:

Process Scheduler:

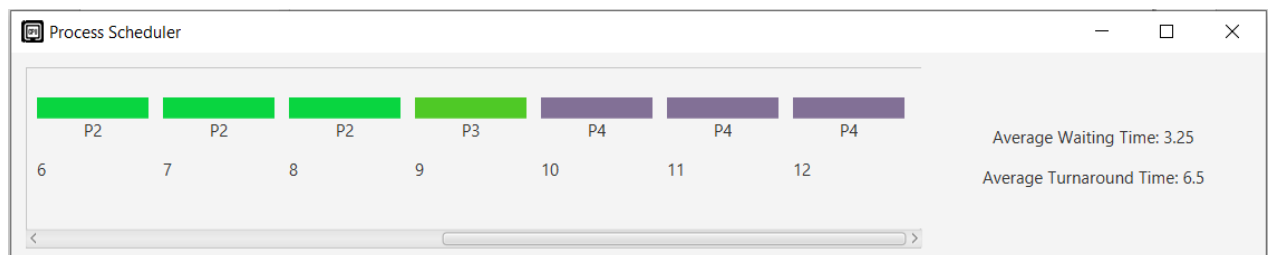
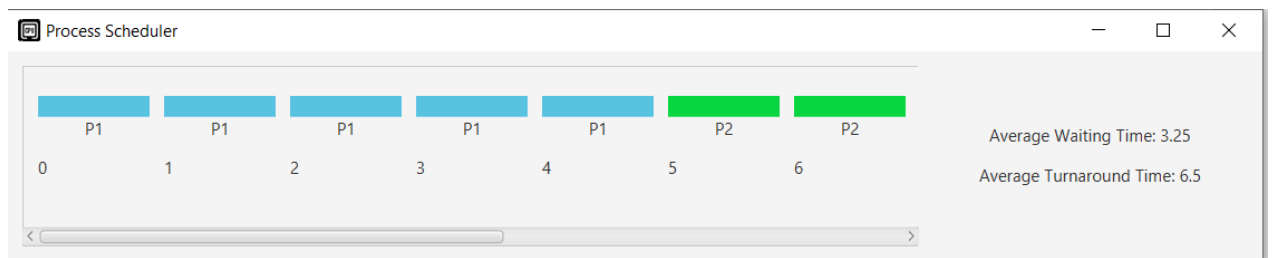


1. FCFS:

Process Scheduler

Arrival Time: Burst Time:

PID	Arrival Time	Burst Time	Remaining Time
1	0	5	5
2	2	4	4
3	4	1	1
4	5	3	3



2. NP_SJF:

Process Scheduler

Arrival Time

0

Burst Time

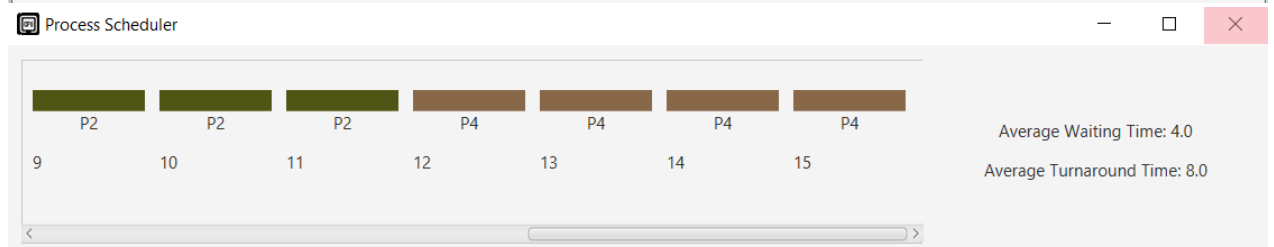
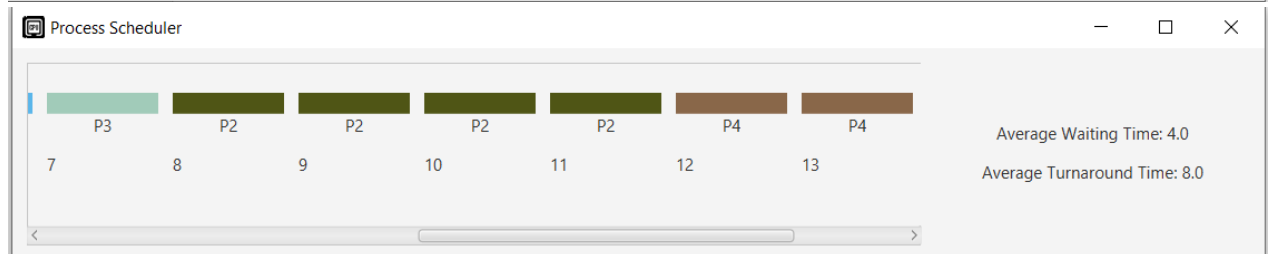
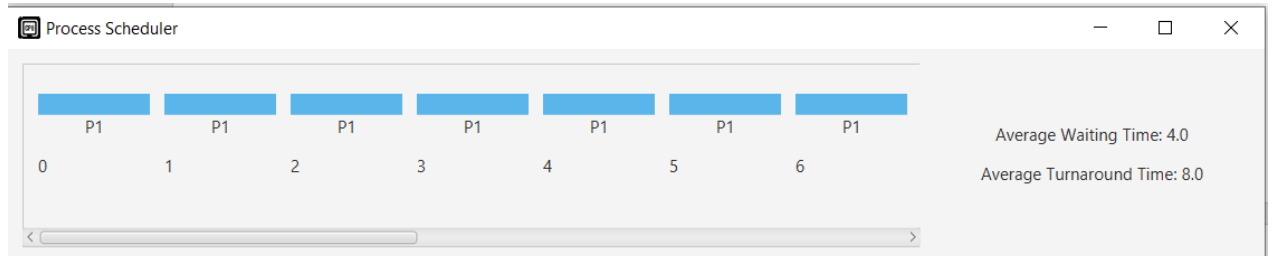
5

Add Process

PID	Arrival Time	Burst Time	Remaining Time
1	0	7	7
2	2	4	4
3	4	1	1
4	5	4	4

Previous

Solve



3. P_SJF:

Process Scheduler

Arrival Time

0

Burst Time

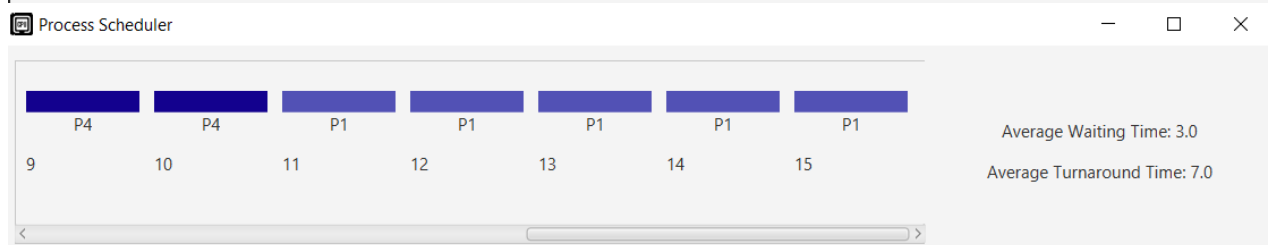
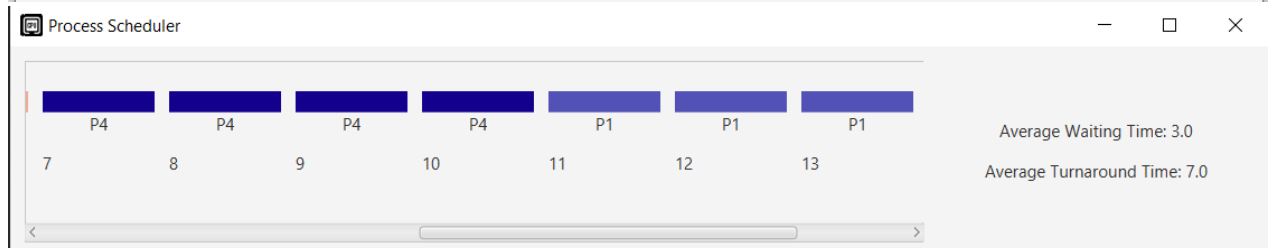
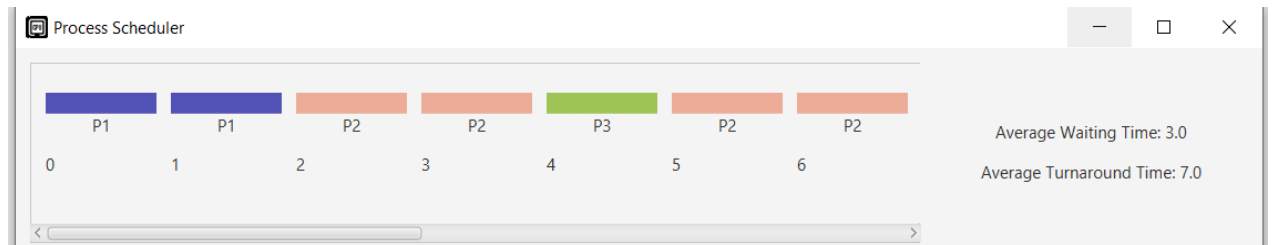
5

Add Process

PID	Arrival Time	Burst Time	Remaining Time
1	0	7	7
2	2	4	4
3	4	1	1
4	5	4	4

Previous

Solve



4. NP_Priority:

Process Scheduler

Arrival Time

0

Burst Time

5

Priority

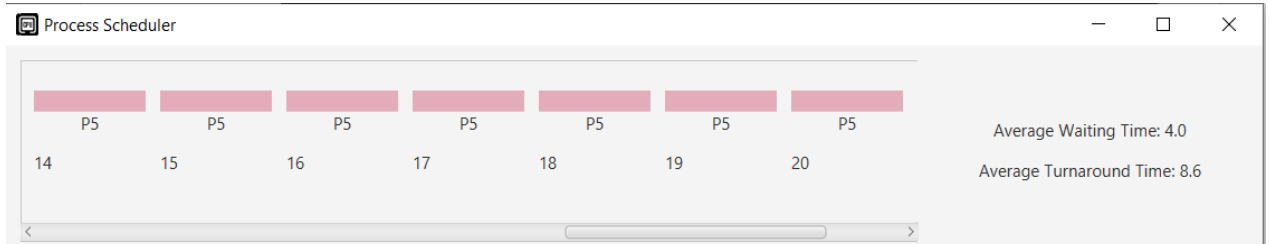
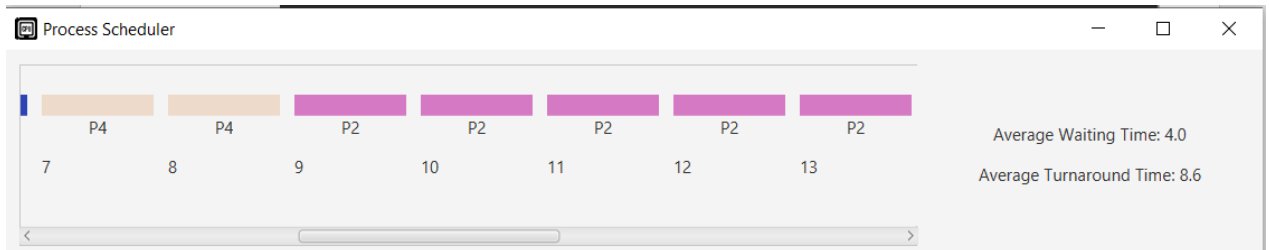
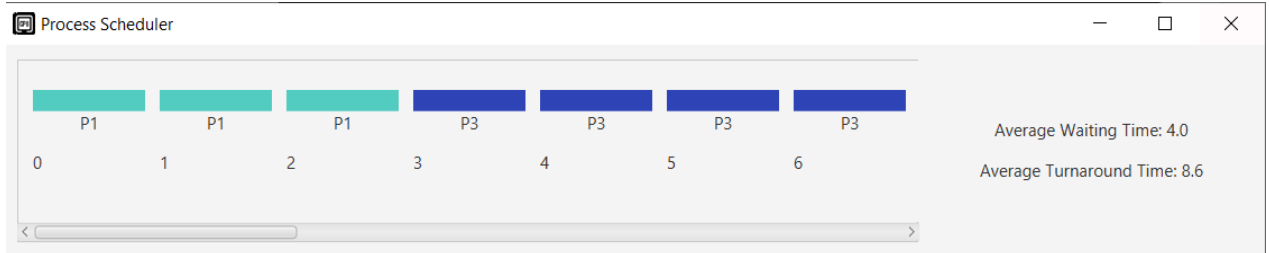
e.g. 3

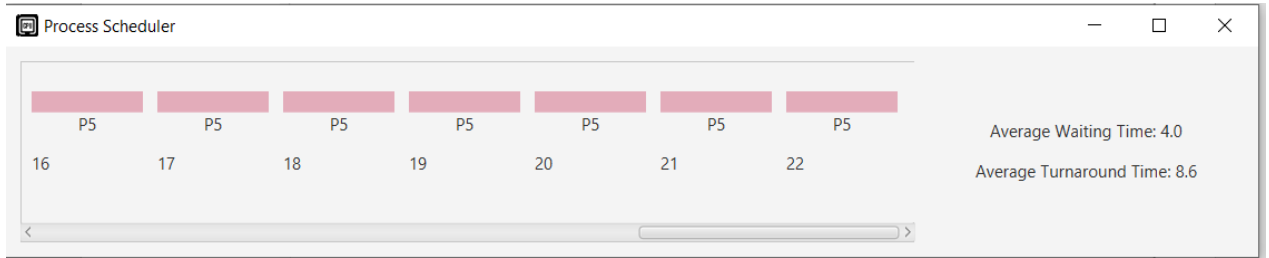
Add Process

PID	Arrival Time	Burst Time	Pr...	Remaining Time
1	0	3	2	3
2	2	5	6	5
3	1	4	3	4
4	4	2	5	2
5	6	9	7	9

Previous

Solve





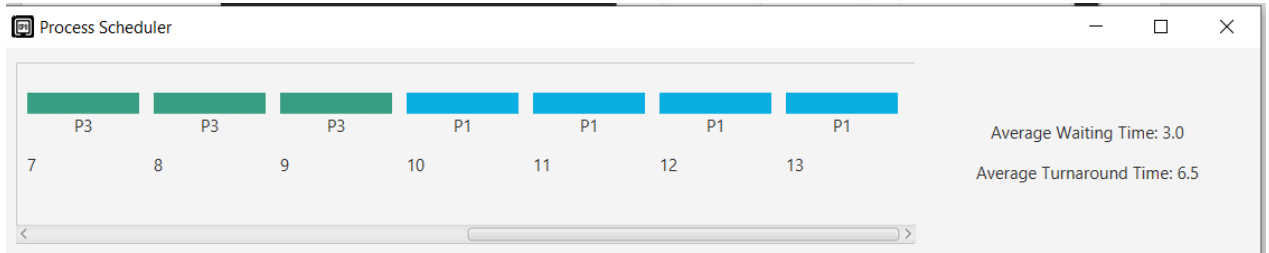
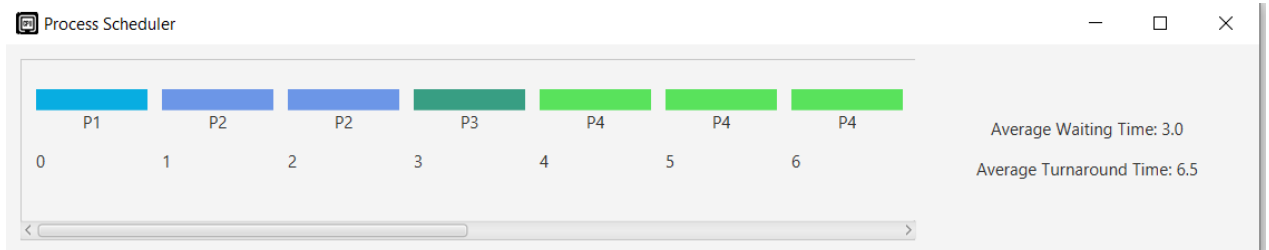
5. P_Priority:

Process Scheduler

Arrival Time: Burst Time:

Priority:

PID	Arrival Time	Burst Time	Pr...	Remaining Time
1	0	5	4	5
2	1	2	1	2
3	3	4	3	4
4	4	3	2	3



6. Round Robin:

Arrival Time

0

Burst Time

5

Add Process

PID	Arrival Time	Burst Time	Remaining Time
1	0	4	4
2	1	5	5
3	2	2	2
4	3	1	1
5	4	6	6
6	6	3	3

Previous

Solve

P1

P1

P2

P2

P3

P3

P1

0

1

2

3

4

5

6

Average Waiting Time: 7.3333335

Average Turnaround Time: 10.833333

P1

P4

P5

P5

P2

P2

P6

7

8

9

10

11

12

13

Average Waiting Time: 7.3333335

Average Turnaround Time: 10.833333

P6

P5

P5

P2

P6

P5

P5

14

15

16

17

18

19

20

Average Waiting Time: 7.3333335

Average Turnaround Time: 10.833333

exe Link:

<https://bit.ly/3NmJOIk>

jar Link:

<https://bit.ly/44fFFvS>

Code Files Link:

<https://bit.ly/41OksYu>