

Sales Report

01/09/2013

01/12/2014

118,73 Mi

Soma de Sales

1,13 Mi

Soma de Units Sold

9,21 Mi

Soma de Discounts

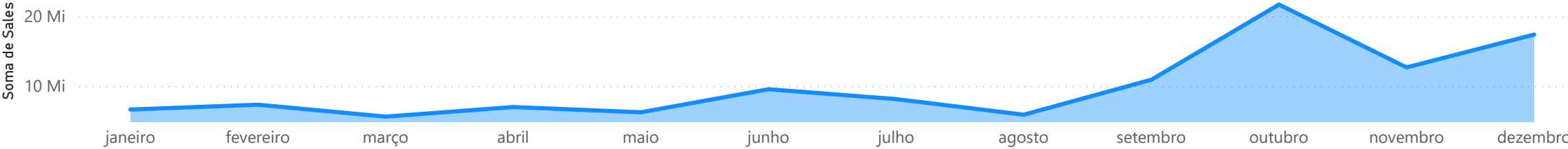
9,21 Mi

Soma de Discounts

101,83 Mi

Soma de COGS

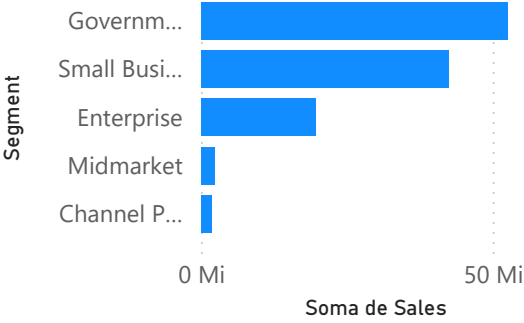
Soma de Sales por Mês



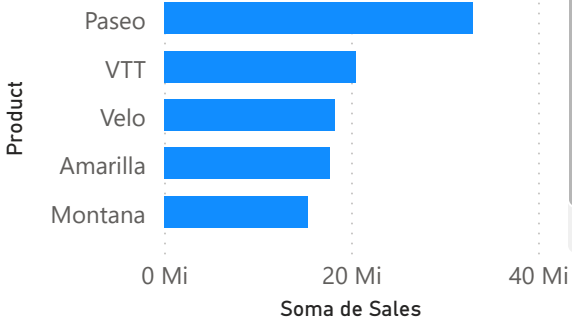
Sales x Segment

Bar

Pie



Soma de Sales por Product



Sales x Country

Treemap

Map



Report de Lucro

2013

2014

