

How to use VS1Cloud Spreadsheet Link

VS1Cloud Spreadsheet Link



VS1Cloud Spreadsheet Link



General Ledger

Search:

[Refresh](#) [FX Rates](#)

VS1cloud

From: 14/02/2023 To: 14/03/2023

[SpreadSheet Link](#) [Export](#) [Print](#) [...](#)

General Ledger
Sample Company
As of 14/03/2023

Show 25 entries

Account Name	Account No	Date	Client Name	Type	Debits	Credits	Amount
Accounting fees							
	6650	22/02/2023	ABC^Repair No 37	Bill	\$0.00	\$0.00	\$0.00
	6650	22/02/2023	ABC^Repair No 37	Bill	\$0.00	\$0.00	\$0.00
	6650	01/03/2023	Accountant 101 Pty Ltd	Bill	\$0.00	\$0.00	\$0.00
TotalAccounting fees					\$0.00	\$0.00	\$0.00
Accounts Payable							
	2000	22/02/2023	ABC	Bill	\$0.00	\$0.00	\$0.00
	2000	22/02/2023	Bridgestone	Bill	\$0.00	\$0.00	\$0.00
	2000	22/02/2023	Bridgestone	Bill	\$0.00	\$0.00	\$0.00

When you Select "Spreadsheet Link" within VS1Cloud from any Report.

VS1Cloud Spreadsheet Link



It will Create a Spreadsheet with 2 Main Tabs.

In this Case the Main Tabs are:

- General Ledger Report Result.
- Raw Data.

	A	B	C	D	E	F	G	H
	Account Name	Account No	Date	Client Name	Type	Debits	Credits	Amount
1	Accounting fees	6650	2023-02-22 00:00:00	ABC^Repair No 37	Bill	\$0.00	\$0.00	\$0.00
2	Accounting fees	6650	2023-02-22 00:00:00	ABC^Repair No 37	Bill	\$0.00	\$0.00	\$0.00
4	Accounting fees	6650	2023-03-01 00:00:00	Accountant 101 Pty Lt	Bill	\$0.00	\$0.00	\$0.00
5	Accounting fees Total					\$0.00	\$0.00	\$0.00
6	Accounts Payable	2000	2023-02-22 00:00:00	ABC	Bill	\$0.00	\$0.00	\$0.00
7	Accounts Payable	2000	2023-02-22 00:00:00	Bridgestone	Bill	\$0.00	\$0.00	\$0.00
8	Accounts Payable	2000	2023-02-22 00:00:00	Bridgestone	Bill	\$0.00	\$0.00	\$0.00
9	Accounts Payable	2000	2023-02-22 00:00:00	Bridgestone	Bill	\$0.00	\$0.00	\$0.00
10	Accounts Payable	2000	2023-02-22 00:00:00	ABC^Repair No 37	Bill	\$0.00	\$0.00	\$0.00
11	Accounts Payable	2000	2023-02-22 00:00:00	ABC^Repair No 37	Bill	\$0.00	\$0.00	\$0.00
12	Accounts Payable	2000	2023-02-22 00:00:00	Ache Co	Bill	\$0.00	\$0.00	\$0.00
13	Accounts Payable	2000	2023-02-22 00:00:00	Ache Co	Bill	\$0.00	\$0.00	\$0.00
14	Accounts Payable	2000	2023-02-22 00:00:00	ATO	Bill	\$0.00	\$0.00	\$0.00
15	Accounts Payable	2000	2023-02-22 00:00:00	ABC^Repair No 37	Bill	\$0.00	\$0.00	\$0.00
16	Accounts Payable	2000	2023-02-22 00:00:00	4change Energy	Bill	\$0.00	\$0.00	\$0.00
17	Accounts Payable	2000	2023-02-22 00:00:00	ABC	Bill	\$0.00	\$0.00	\$0.00
18	Accounts Payable	2000	2023-02-22 00:00:00	Allina Health	Bill	\$0.00	\$0.00	\$0.00
19	Accounts Payable	2000	2023-02-22 00:00:00	Amazon	Bill	\$0.00	\$0.00	\$0.00
20	Accounts Payable	2000	2023-02-22 00:00:00	ABC^Repair No 37	Bill	\$0.00	\$0.00	\$0.00
21	Accounts Payable	2000	2023-02-22 00:00:00	4change Energy	Bill	\$0.00	\$0.00	\$0.00
22	Accounts Payable	2000	2023-02-22 00:00:00	Absolute Sweets	Bill	\$0.00	\$0.00	\$0.00
23	Accounts Payable	2000	2023-02-28 00:00:00	Acme Markets	Bill	\$0.00	\$0.00	\$0.00
24	Accounts Payable	2000	2023-03-01 00:00:00	Accountant 101 Pty Lt	Bill	\$0.00	\$0.00	\$0.00

VS1Cloud Spreadsheet Link



There is a Copy of the Report on One Tab.

22	Accounts Payable	2000	2023-02-22 00:00
23	Accounts Payable	2000	2023-02-28 00:00
24	Accounts Payable	2000	2023-03-01 00:00

General Ledger Report Result Raw Data (+)

Ready Accessibility: Investigate

And a Raw Data Tab.

You can make any Report you like, in Excel. This is already Linked to your Live Data in VS1Cloud and can be Updated in Real Time.

We would Recommend not to Alter the Raw Data tab, but make as many new Tabs as you want and Link them to the Raw Data Tab.

VS1Cloud Spreadsheet Link



General Ledger Report Result.xlsx - Excel

File Home Insert Page Layout Formulas Data Review View Help Power Pivot Table Tools Table Design Query Tell me what you want to do

Clipboard: Cut, Copy, Paste, Format Painter

Font: Segoe UI, 12, Bold, Italic, Underline, Text Color, Background Color

Alignment: Wrap Text, Merge & Center

Number: General, Currency, Percentage, Date, Time, Text, Fraction, Scientific

Styles: Normal, Bad, Good, Neutral, Calculation, Check Cell

Cells: Insert, Delete, Format

Editing: AutoSum, Fill, Clear, Sort & Filter, Find & Select

Formula Bar: C12, Bill

T.ID	T.ACCOUNTS	T.TYPE	T.DATE	T.GLOBALREF	T.CLASS	T.ACCOUNTNAME	T.CLIENT NAME	T.PRODUCTNAME	T.PRODUCTDESCRIPTION
91		Bill	2023-02-22 00:00:00	DEF1328	Default	Accounting fees	ABC^Repair No 37		
92		Bill	2023-02-22 00:00:00	DEF1329	Default	Accounting fees	ABC^Repair No 37		
93		Bill	2023-03-01 00:00:00	DEF1351	Default	Accounting fees	Accountant 101 Pty Ltd		
1		Bill	2023-02-22 00:00:00	DEF1324	Default	Accounts Payable	ABC		
2		Bill	2023-02-22 00:00:00	DEF1325	Default	Accounts Payable	Bridgestone		
3		Bill	2023-02-22 00:00:00	DEF1326	Default	Accounts Payable	Bridgestone		
4		Bill	2023-02-22 00:00:00	DEF1327	Default	Accounts Payable	Bridgestone		Allowances Paid
5		Bill	2023-02-22 00:00:00	DEF1328	Default	A			
6		Bill	2023-02-22 00:00:00	DEF1329	Default				
7		Bill	2023-02-22 00:00:00	DEF1330	Default				
8		Bill	2023-02-22 00:00:00	DEF1331	Default				
9		Bill	2023-02-22 00:00:00	DEF1332	Default				
10		Bill	2023-02-22 00:00:00	DEF1333	Default				
11		Bill	2023-02-22 00:00:00	DEF1334	Default				
12		Bill	2023-02-22 00:00:00	DEF1335	Default				
13		Bill	2023-02-22 00:00:00	DEF1336	Default				
14		Bill	2023-02-22 00:00:00	DEF1337	Default				
15		Bill	2023-02-22 00:00:00	DEF1338	Default				

General Ledger Report Result Raw Data

Ready Accessibility: Investigate

The Raw Data tab is Directly Connected to VS1Cloud.

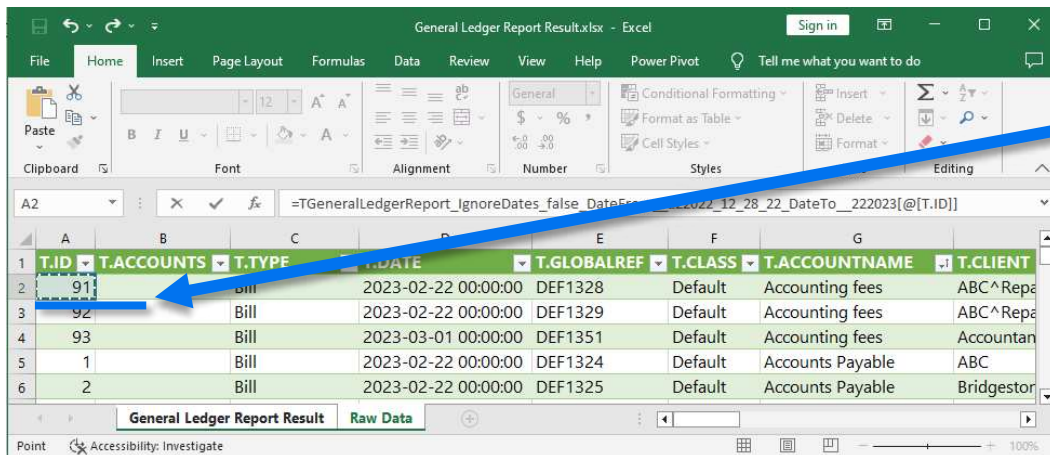
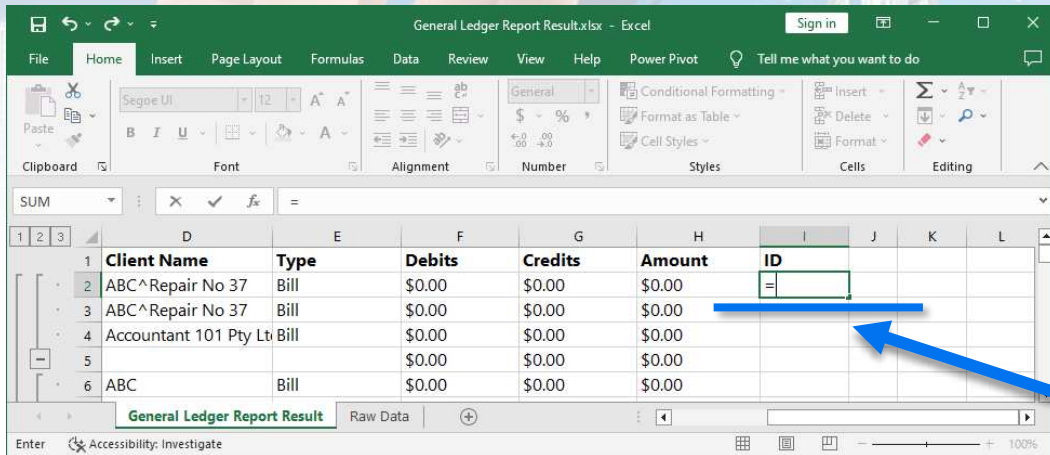
The Main Report Tab can be linked to the Raw Data Tab, which will give you the ability to Create any Report or chart in Excel you like.

VS1Cloud Spreadsheet Link



To Create a Link.

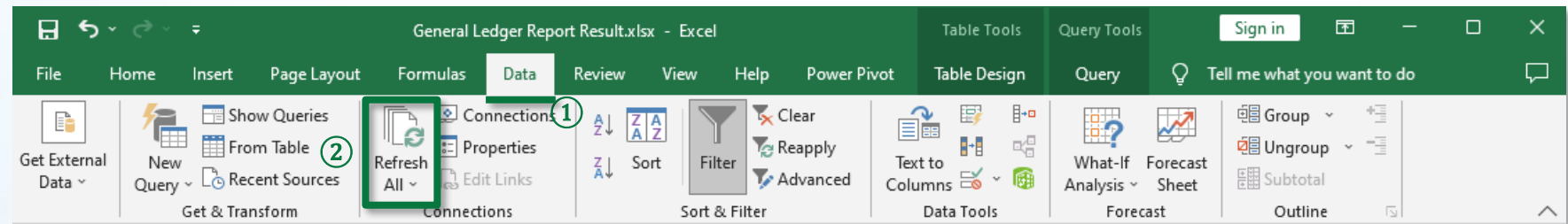
1. Simply Select a Cell in Report Tab.
2. Hit the Equals = Key, then Select the Raw Data Tab.
3. In Raw Data Tab, Select the Cell you Wish to Link.
4. Hit the Enter Key. Cell is now Linked.



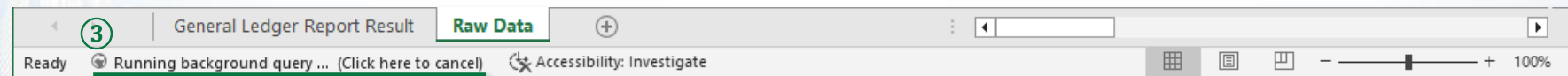
VS1Cloud Spreadsheet Link



At any time, Simply Update the Spreadsheet by Hitting “Refresh All”.



1. Select the “Data” Menu Item.
2. Press the “Refresh All” Button.



The Raw Data Tab will then have Current Data Loaded in Real Time.