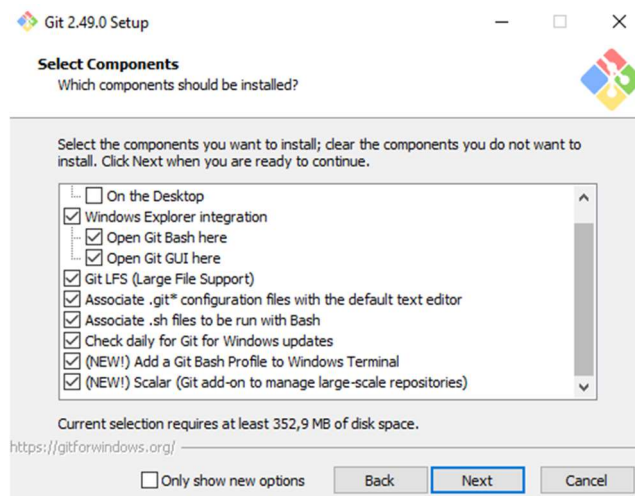
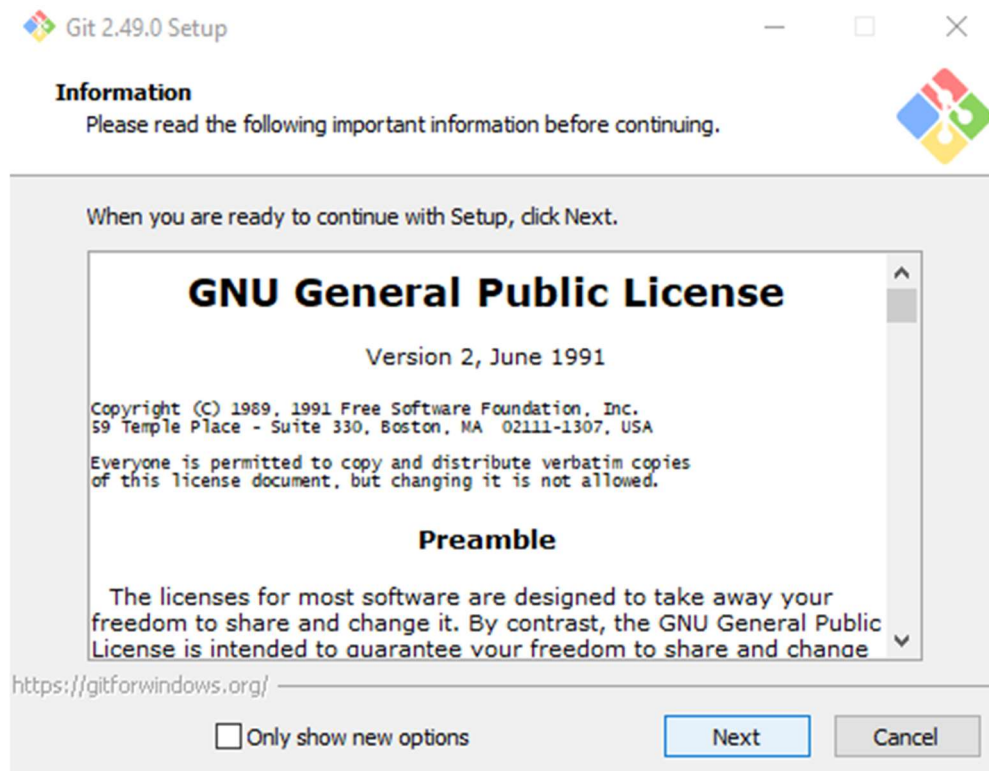
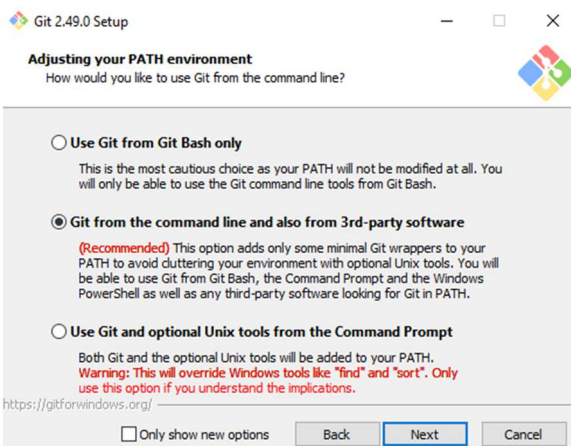
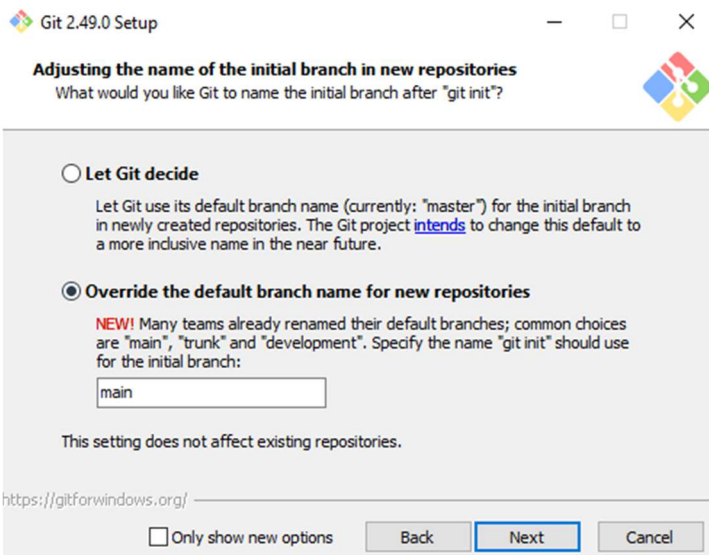
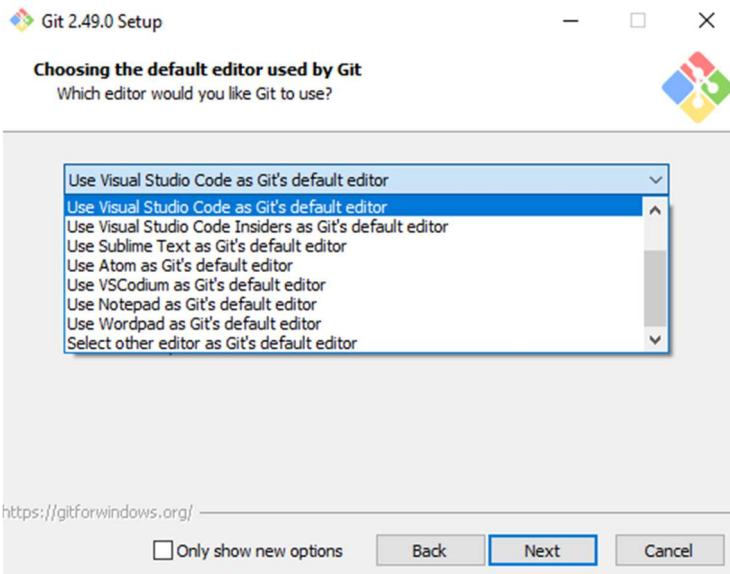
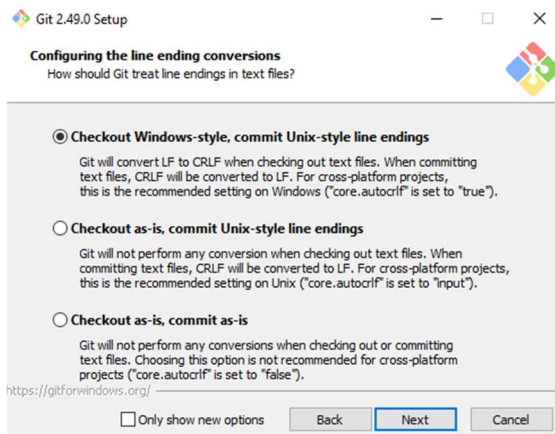
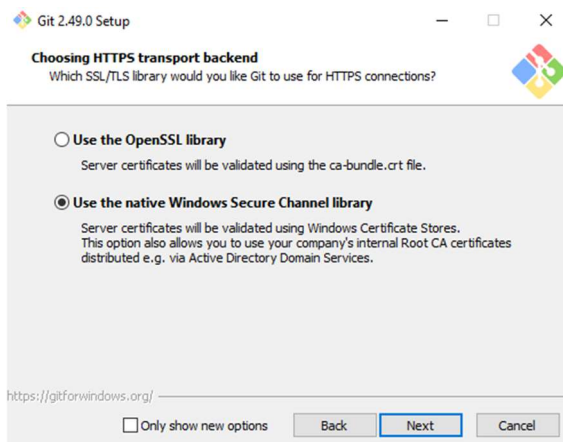
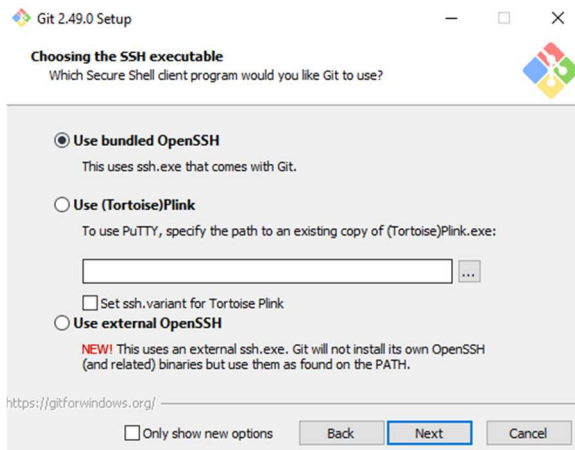


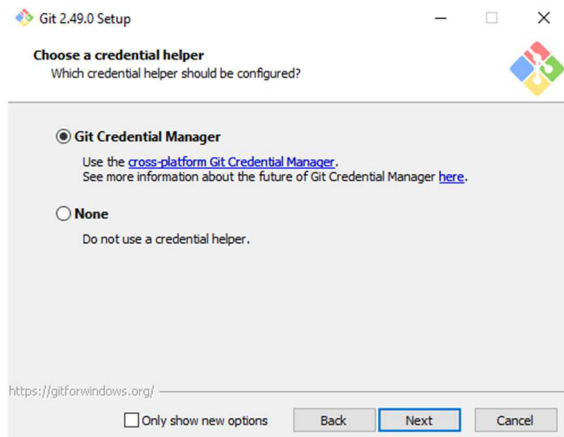
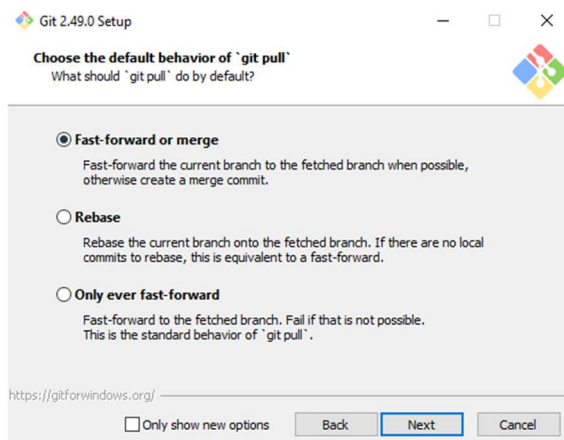
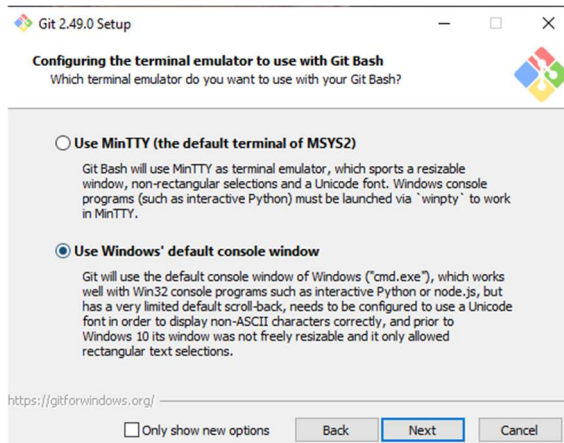
## FASE DE INSTALACIÓN

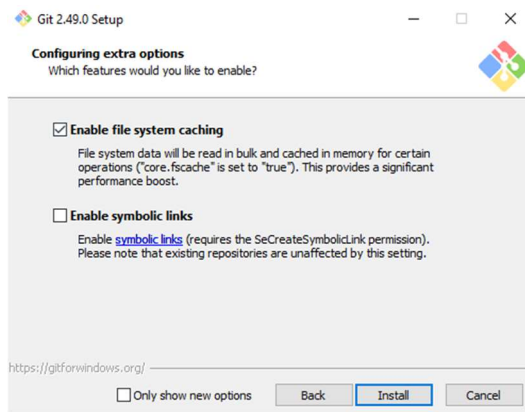
A continuación, se le adjunta las capturas, estas comprenden todo el proceso de instalación de 'GIT':







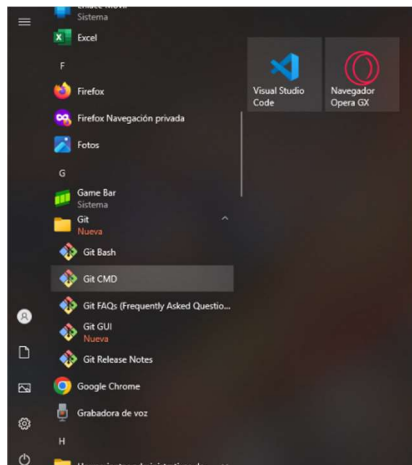




Aquí solo deberás darle a 'INSTALL' y ya se procederá a su instalación

## PRÁCTICA

1.



2.

```
Portatil Kaimane@DESKTOP-D3MTPU4 MINGW64 ~
$ cd desketop
bash: cd: desketop: No such file or directory

Portatil Kaimane@DESKTOP-D3MTPU4 MINGW64 ~
$ cd desktop

Portatil Kaimane@DESKTOP-D3MTPU4 MINGW64 ~/desktop
$ cd git

Portatil Kaimane@DESKTOP-D3MTPU4 MINGW64 ~/desktop/git
$ cd ..

Portatil Kaimane@DESKTOP-D3MTPU4 MINGW64 ~/desktop
$ cd GIT

Portatil Kaimane@DESKTOP-D3MTPU4 MINGW64 ~/desktop/GIT
$ git init
Initialized empty Git repository in C:/Users/Portatil Jorge/Desktop/GIT/.git/

Portatil Kaimane@DESKTOP-D3MTPU4 MINGW64 ~/desktop/GIT (main)
$ git status
On branch main

No commits yet

Untracked files:
  (use "git add <file>..." to include in what will be committed)
        index_prueba.txt

nothing added to commit but untracked files present (use "git add" to track)

Portatil Kaimane@DESKTOP-D3MTPU4 MINGW64 ~/desktop/GIT (main)
$ git add index_prueba.txt

Portatil Kaimane@DESKTOP-D3MTPU4 MINGW64 ~/desktop/GIT (main)
$ git status
On branch main

No commits yet

Changes to be committed:
  (use "git rm --cached <file>..." to unstage)
        new file:   index_prueba.txt

Portatil Kaimane@DESKTOP-D3MTPU4 MINGW64 ~/desktop/GIT (main)
$ |
```