

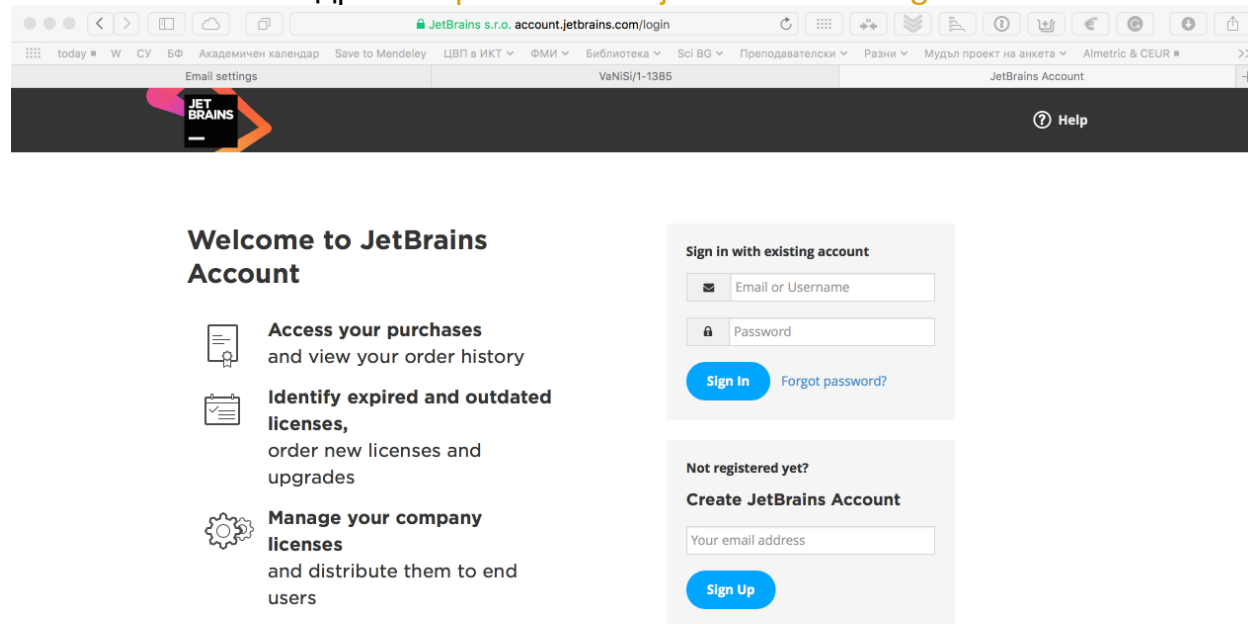
Създаване на необходимите акаунти

Активиране на университетския и-мейл

1. Влизате на адрес: <http://email.uni-sofia.bg>
2. Въвеждате потребителското си име и парола за СУСИ
3. Не затваряте пощата !

Създаване на акаунт в JetBrains и получаване на Educational лиценз за използване на Professional версиите на дофтуерните продукти.

1. Влизате на адрес: <https://account.jetbrains.com/login>






JetBrains s.r.o. account.jetbrains.com/login

today W CY БФ Академичен календар Save to Mendeley ЦВП в ИКТ ФМИ Библиотека Sci BG Преподавателски Разни Мудъл проект на анкета Almetric & CEUR

Email settings VaNIS/1-1385 JetBrains Account

JET BRAINS Help

Welcome to JetBrains Account

-  **Access your purchases** and view your order history
-  **Identify expired and outdated licenses,** order new licenses and upgrades
-  **Manage your company licenses** and distribute them to end users

Sign in with existing account

[Sign In](#) [Forgot password?](#)

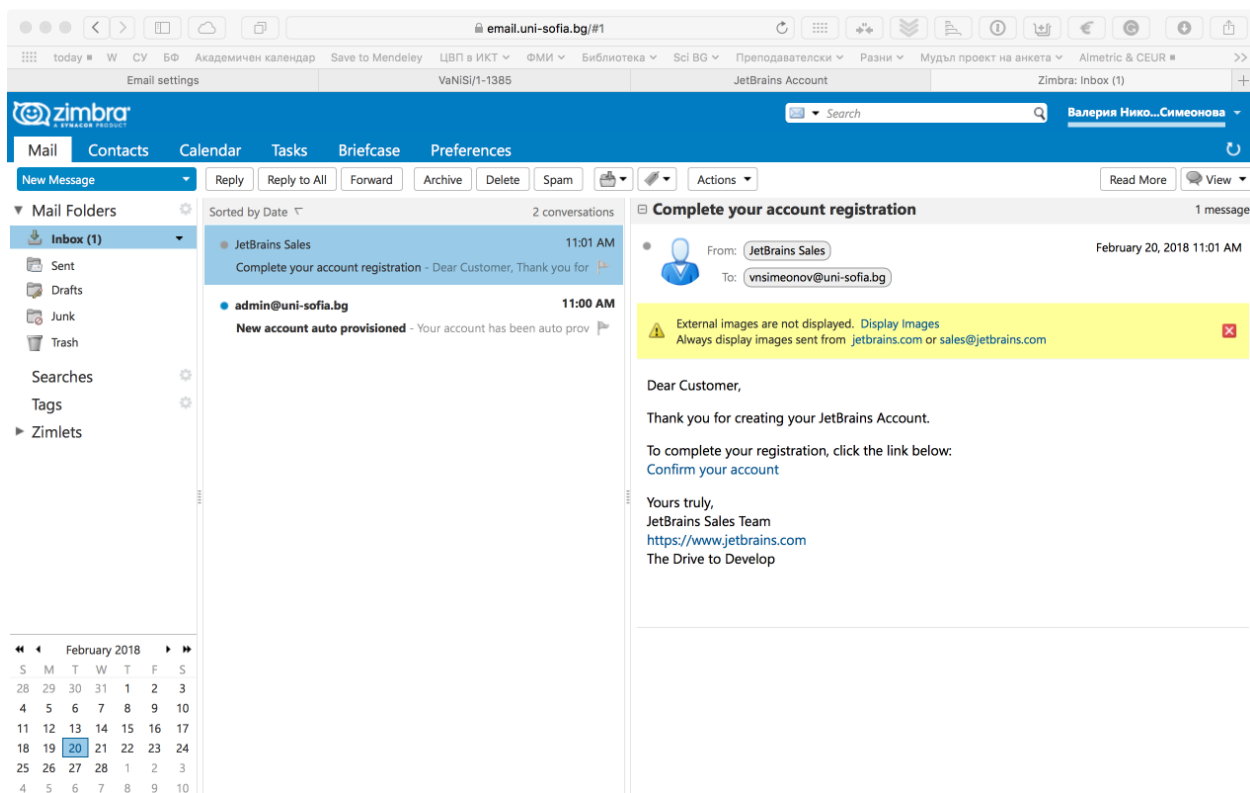
Not registered yet?

Create JetBrains Account

[Sign Up](#)

Copyright © 2013–2018 JetBrains s.r.o. | [Help](#) | [Support](#) | [Privacy Policy](#) | [Terms Of Use](#) | Build #1171

2. В карето Not registered yet ? с бутона **Sign Up**, въвеждате университетския си мейл. Той има вида: <потребителско име в СУСИ>@uni-sofia.bg
3. Връщате се в прозореца в браузъра с университетския мейл и презареждате страницата. Трябва да сте получили писмо от JetBrains:



4. Кликвате върху линка **Confirm your account**, ще ви се отвори нов прозорец в браузъра и попълвате полетата, като изискването за паролата е да съдържа поне 3 от посочените 4 вида символи:– големи букви (A-Z);– малки букви (a-z);– цифри (0-9);– други (!, @, #, etc.)



Welcome to JetBrains Account!

Please complete the registration form below.

Email Address vnsimeonov@uni-sofia.bg

First Name Valeriya

Last Name Simeonova

Username VaNiSi

Please make sure you choose a strong password as your account will have access to your purchases:

Password

Repeat Password

☒ I have read and I accept the [JetBrains Privacy Policy](#)

Submit

5. Клик върху **Submit**
6. След т.5 ще видите следния екран:

Valeriya Simeonova

No Available Licenses

We found no JetBrains product licenses associated with your JetBrains Account. You can:

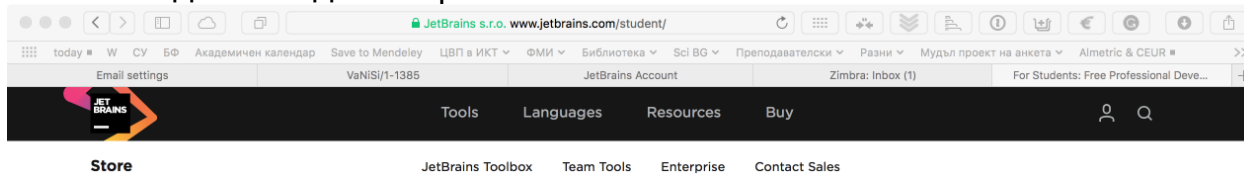
- Purchase product license(s) at <https://www.jetbrains.com>
- [Link your past purchases](#) to your account
- Contact the person who manages commercial licenses in your company and request an invitation to use them
- [Apply for a free student or teacher license](#) for educational purposes

Your JetBrains Account is a single interaction point for activating JetBrains products and accessing the following services:

- [JetBrains Account website](#) (you are here)
- [Products Support](#)
- [Product Blogs](#)
- [Plugin Repository for .NET products](#) (e.g. ReSharper)
- [Plugin Repository for other IDEs](#) (e.g. IntelliJ IDEA, WebStorm and so on)

7. Клик върху линка ***Apply for a free student or teacher license***

8. Виждате следния екран:



Free individual licenses for students and faculty members

English

Are you learning Java, PHP, Ruby, Python, JavaScript, Objective-C or .NET technologies?

Or maybe you just plan to? Do it right from the start, with award-winning professional developer tools from JetBrains. And the best part: it's free of charge.

All Products Pack

Get access to all desktop products including IntelliJ IDEA Ultimate, ReSharper Ultimate and other IDEs. All you need to apply is to be a student and have access to your student email address or a valid ISIC card.

Find out more in [FAQ](#) below.

APPLY NOW

for all products at once!



ReSharper Ultimate
ReSharper, ReSharper C++, dotCover, dotTrace and dotMemory bundled in one license



AppCode
Smart iOS/macOS IDE



PyCharm
Powerful Python & Django IDE



CLion
Smart C++ IDE



Rider
Smart .NET IDE

9. Иконите, които виждате са на всички софтуерни продукти Professional версии , за които ще получите право да ползвате. Кликвате върху синия бутон ***Apply now*** (има го същия и в долния ляв ъгъл)

10. Ще видите празна форма за попълване. Тук имате две възможности: да използвате университетския мейл и да ползвате ISIC или ITIC карта. Указанията продължават с университетския мейл. На следващия екран виждате попълнетата форма:



JetBrains Products for Learning

Apply with: UNIVERSITY EMAIL ADDRESS ISIC/ITIC MEMBERSHIP OFFICIAL DOCUMENT

Status: ☒ I'm a student ☐ I'm a teacher

Name:

Our software will be registered to your real name.

Email address:

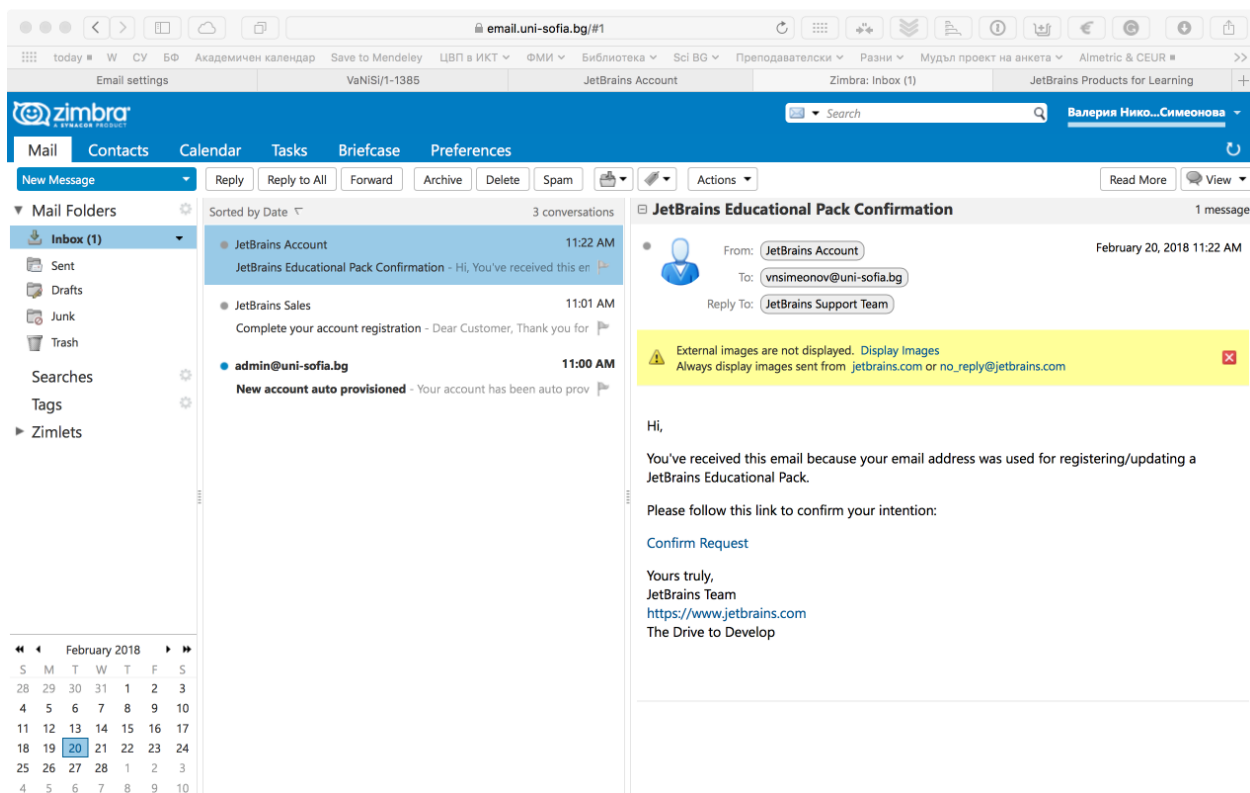
Your valid university email address, e.g. john.smith@mit.edu.
I confirm that the email address provided above belongs to me.

Country / region:

☒ I have read and I accept the [JetBrains Privacy Policy](#)

APPLY FOR FREE PRODUCTS

11. Клик върху **APPLY FOR FREE PRODUCTS**
12. Отваряте отново университетския мейл и презареждате:



13. Кликвате върху линка **Confirm Request** и се отваря нов прозорец в брауъра:



JetBrains Products for Learning

Congrats! You've been approved!

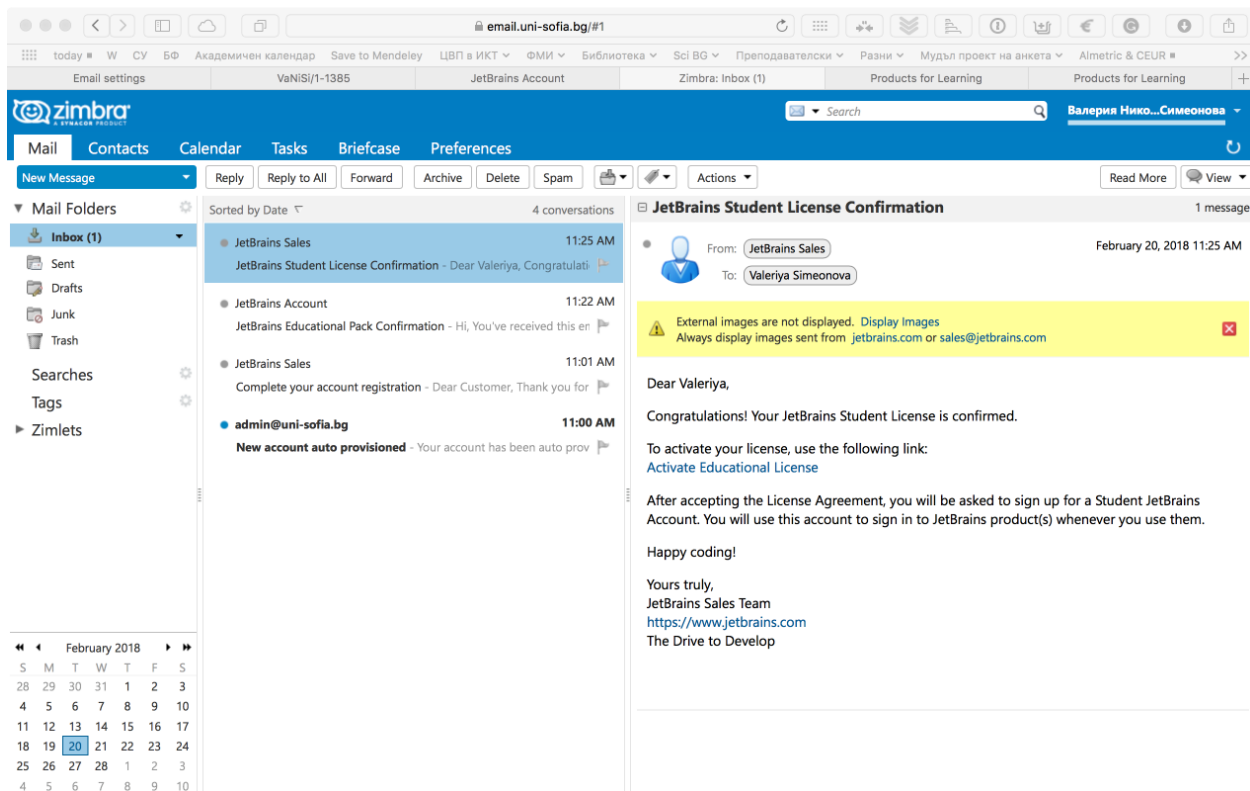
You are now entitled to use JetBrains products for free. Start learning by using Pro tools right now! To get started, please follow the instructions we have just emailed you at vnsimeonov@uni-sofia.bg.

For more details you can also check out the [JetBrains Student program description page](#).

« [Discover our products](#)

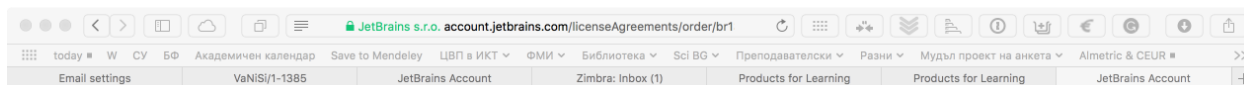
Copyright © 2013–2018 JetBrains s.r.o. | [Help](#) | [Support](#) | [Privacy Policy](#) | [Terms Of Use](#) | Build #1171

14. Получилите сте писмо за активация на лиценза, затова отново отваряте прозореца в брауъра с университетската поща и отново презареждате:



15. Кликвате върху линка **Activate Educational License**:

16. Отваря се нов прозорец в браузъра със споразумението за ползване на лиценза. Превъртате до долу, докато бутонът **I Accept** стане активен:



TOOLBOX SUBSCRIPTION AGREEMENT FOR EDUCATION

Version 3, effective as of October 1st, 2017

IMPORTANT! READ CAREFULLY:

THIS IS A LEGAL AGREEMENT. BY CLICKING ON THE "I AGREE" (OR SIMILAR) BUTTON THAT IS PRESENTED TO YOU AT THE TIME OF YOUR PURCHASE, OR BY DOWNLOADING, INSTALLING, COPYING, SAVING ON YOUR COMPUTER, OR OTHERWISE USING JETBRAINS SOFTWARE, SUPPORT OR PRODUCTS, YOU ARE BECOMING A PARTY TO THIS AGREEMENT, YOU DECLARE YOU HAVE THE LEGAL CAPACITY TO ENTER INTO SUCH AGREEMENT, AND YOU ARE CONSENTING TO BE BOUND BY ALL THE TERMS AND CONDITIONS SET FORTH BELOW.

1. PARTIES

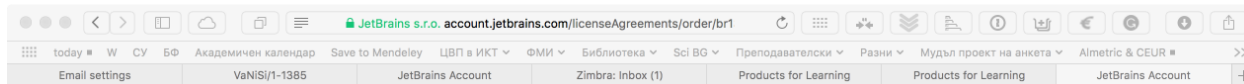
1.1. "JetBrains" or "We" means JetBrains s.r.o., having its principal place of business at Na hřebenech II 1718/10, Prague, 14000, Czech Republic, registered in the Commercial Register maintained by the

Please review and accept this license agreement to proceed with product activation.

I Accept

Please read to the bottom of the document before continuing.

Copyright © 2013-2018 JetBrains s.r.o. | [Help](#) | [Support](#) | [Privacy Policy](#) | [Terms Of Use](#) | Build #1171



12.9. Notice. JetBrains may deliver any notice to Customer via electronic mail to an email address provided by Customer, JetBrains Account, registered mail, personal delivery or renowned express courier (such as DHL, FedEx or UPS). Any such notice will be deemed to be effective (i) on the day the notice is sent to Customer via email, (ii) upon being uploaded to Your JetBrains Account (irrespective of when Customer actually receives it), (iii) upon personal delivery, (iv) one (1) day after deposit with an express courier, (v) or five (5) days after deposit in the mail, whichever occurs first.

12.10. Children and minors. If You are under 18 years old, then by entering into this Agreement you explicitly stipulate, that (i) You have legal capacity to conclude this Agreement or that you have a valid parent or legal guardian consent and (ii) You understand the JetBrains Privacy Policy available at <https://www.jetbrains.com/company/privacy.html>. You may not enter into this Agreement if you are under 13 years old. IF YOU DO NOT UNDERSTAND THIS SECTION, DO NOT UNDERSTAND THE JETBRAINS PRIVACY POLICY OR DO NOT KNOW WHETHER YOU HAVE THE LEGAL CAPACITY TO ACCEPT THESE TERMS, PLEASE ASK YOUR PARENT OR LEGAL GUARDIAN FOR HELP.

For exceptions or modifications to this Agreement, please contact JetBrains at:

Address: Na hřebenech II 1718/10, Prague, 14000, Czech Republic

Fax: +420 241 722 540

E-mail: sales@jetbrains.com

Please review and accept this license agreement to proceed with product activation.

I Accept

Copyright © 2013-2018 JetBrains s.r.o. | [Help](#) | [Support](#) | [Privacy Policy](#) | [Terms Of Use](#) | Build #1171

17. Клик върху бутона **I Accept** зарежда следната страница:

The screenshot shows a web browser window with the URL [JetBrains s.r.o. account.jetbrains.com/licenses/assets](https://account.jetbrains.com/licenses/assets). The browser's address bar and tabs are visible at the top. The page header includes the JetBrains logo and navigation links: "Licenses" and "Your Account". The user's name, "Valeriya Simeonova", is displayed in the top right corner.

Below the header, a green notification bar states: "1 x JetBrains Product Pack for Students Personal license were added." Below this, the "1 License" section is displayed. It features a card for the "JetBrains Product Pack for Students" with a "Download" button. The card includes the following information:

- Licensed to:** Valeriya Simeonova
- License restriction:** For educational use only
- Valid through:** February 19, 2019
- Following products included:**
 - AppCode
 - CLion
 - DataGrip
 - dotCover
 - dotMemory
 - dotTrace
 - GoLand
 - IntelliJ IDEA Ultimate
 - PhpStorm
 - PyCharm
 - ReSharper
 - ReSharper C++
 - Rider
 - RubyMine
 - WebStorm

Below the list of products, a note states: "After downloading and installing the software, simply run it and follow the on-screen prompts to sign in with your JetBrains Account."

At the bottom of the page, a footer contains the copyright information: "Copyright © 2013-2018 JetBrains s.r.o. | Help | Support | Privacy Policy | Terms Of Use | Build #1171".

Това, което виждате е:

- ID-то на лиценза
- лицензът под формата на файл, за работа без интернет: Download activation code
- Pro версиите на софтуера за сваляне

18. Кликвате върху **PyCharm** и го сваляте

19. Следва инсталиране на **PyCharm**