

Flipmart Sales Dashboard

7.58M
Total Sales

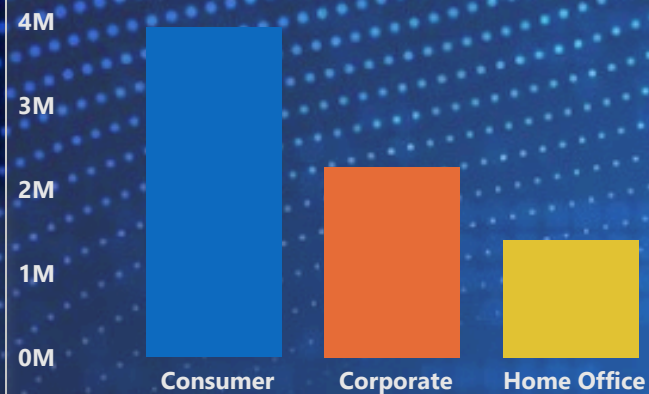
0.89M
Total Profit

107K
Total Quantity

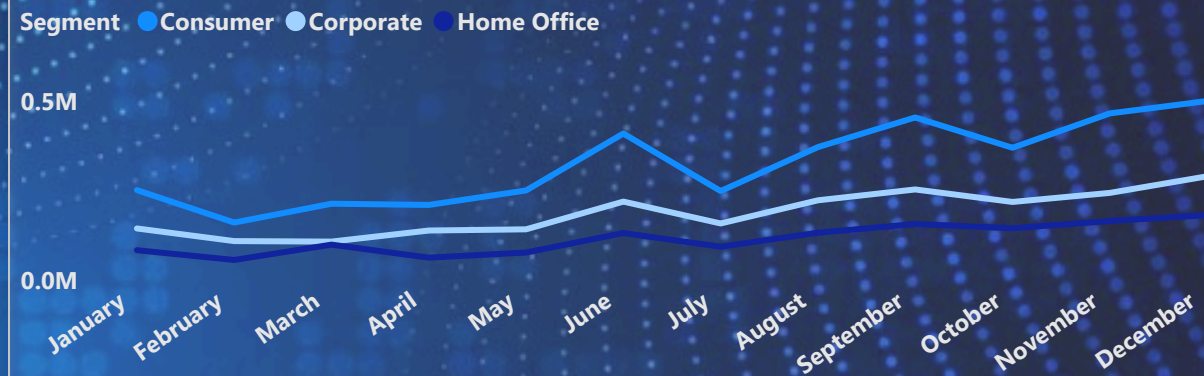
30.78K
Total Transactions

01-01-2019 31-12-2022

Sum of Salesby shipping mode



Sum of Sales by Month and Segment



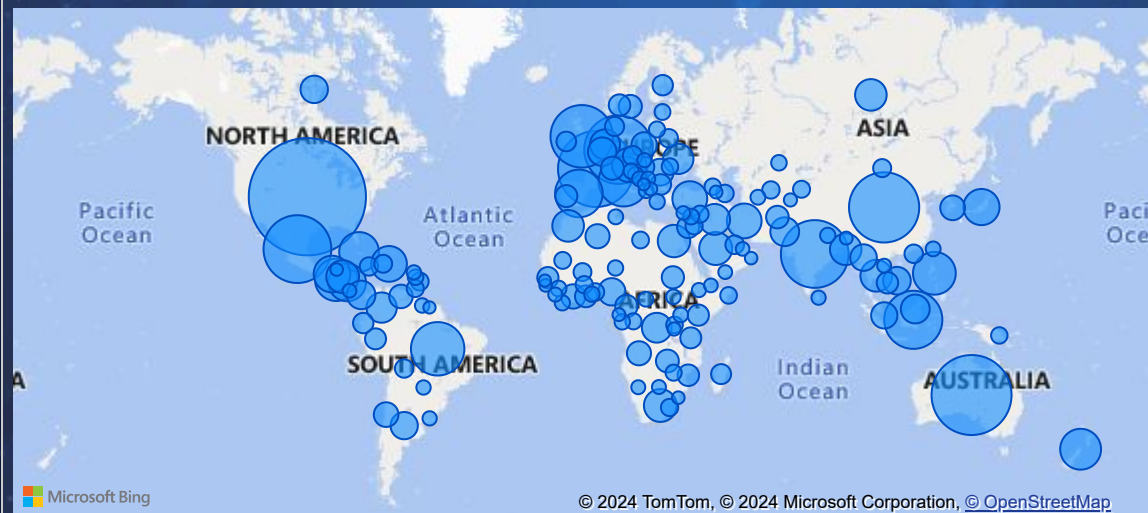
Shipping Mode

- ☐ First Class
- ☐ Same Day
- ☐ Second Class
- ☒ Standard Class

Top 5 Salees Sub-caregorywise

Sub-Category	Sum of Sales
Bookcases	9,17,351.57
Chairs	8,88,974.79
Copiers	9,12,664.97
Phones	10,01,526.69
Storage	6,92,189.70
Total	44,12,707.72

Sum of Sales by Country



Sum of Profit by Category

