

Story 1

TOTAL WINNERS	TOTAL CRIMINAL CASES	TOTAL VOTERS	GENRAL VOTERS DIVIDED BY THEIR E..	TOTAL ELECTORS & TOTAL WINNERS IN E..	TOTAL POSTAL VOTERS IN EACH	TOP 10 WINNER ST..
---------------	----------------------	--------------	------------------------------------	---------------------------------------	-----------------------------	--------------------

TOTALWINNERS
539

Story 1

TOTAL WINNERS	TOTAL CRIMINAL CASES	TOTAL VOTERS	GENRAL VOTERS DIVIDED BY THEIR E..	TOTAL ELECTORS & TOTAL WINNERS IN E..	TOTAL POSTAL VOTERS IN EACH	TOP 10 WINNER ST..
---------------	----------------------	--------------	------------------------------------	---------------------------------------	-----------------------------	--------------------

TOTAL CRIMINALS
2,018

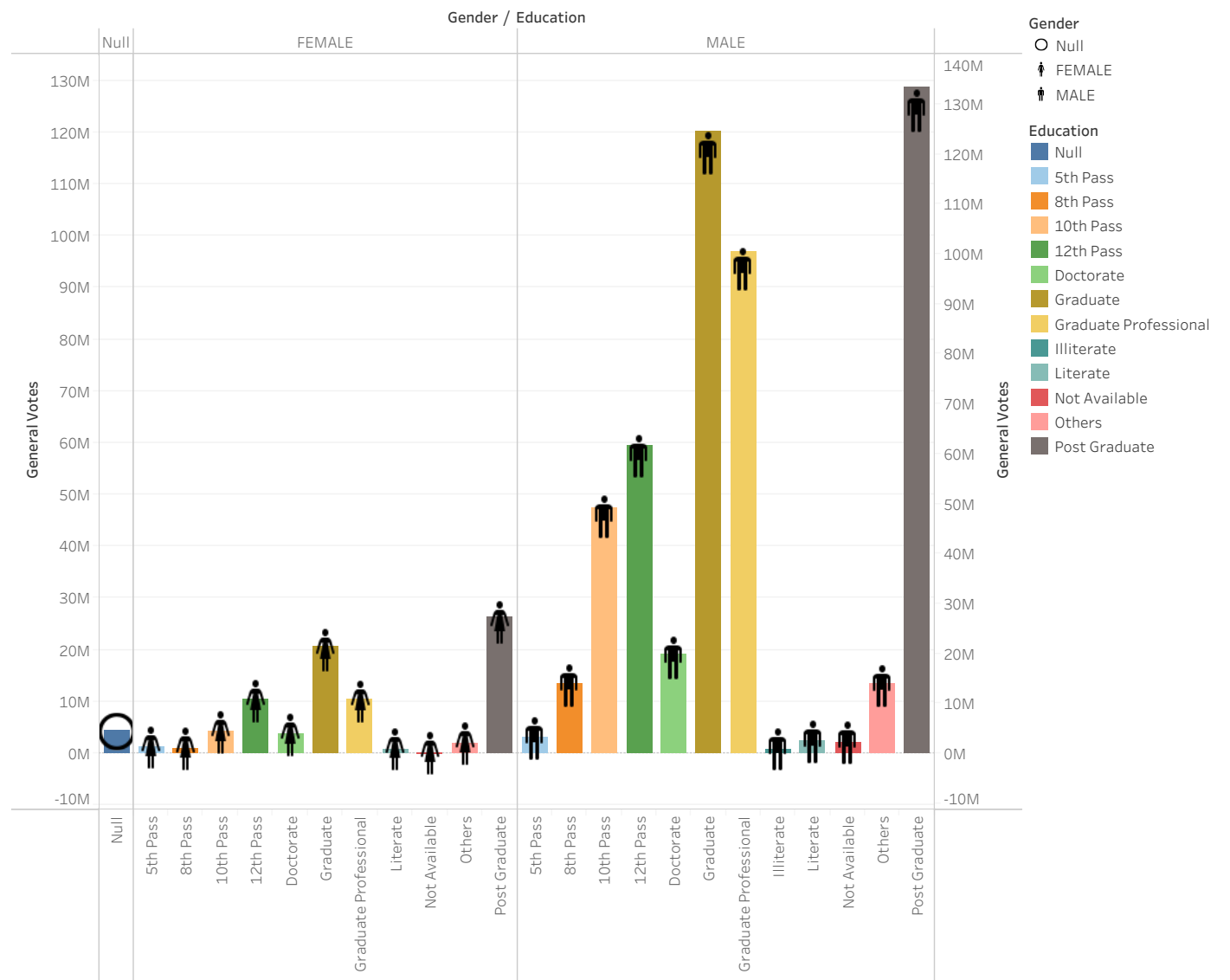
Story 1

TOTAL WINNERS	TOTAL CRIMINAL CASES	TOTAL VOTERS	GENRAL VOTERS DIVIDED BY THEIR E..	TOTAL ELECTORS & TOTAL WINNERS IN E..	TOTAL POSTAL VOTERS IN EACH	TOP 10 WINNER ST..
---------------	----------------------	--------------	------------------------------------	---------------------------------------	-----------------------------	--------------------

TOTAL VOTES
594,240,703

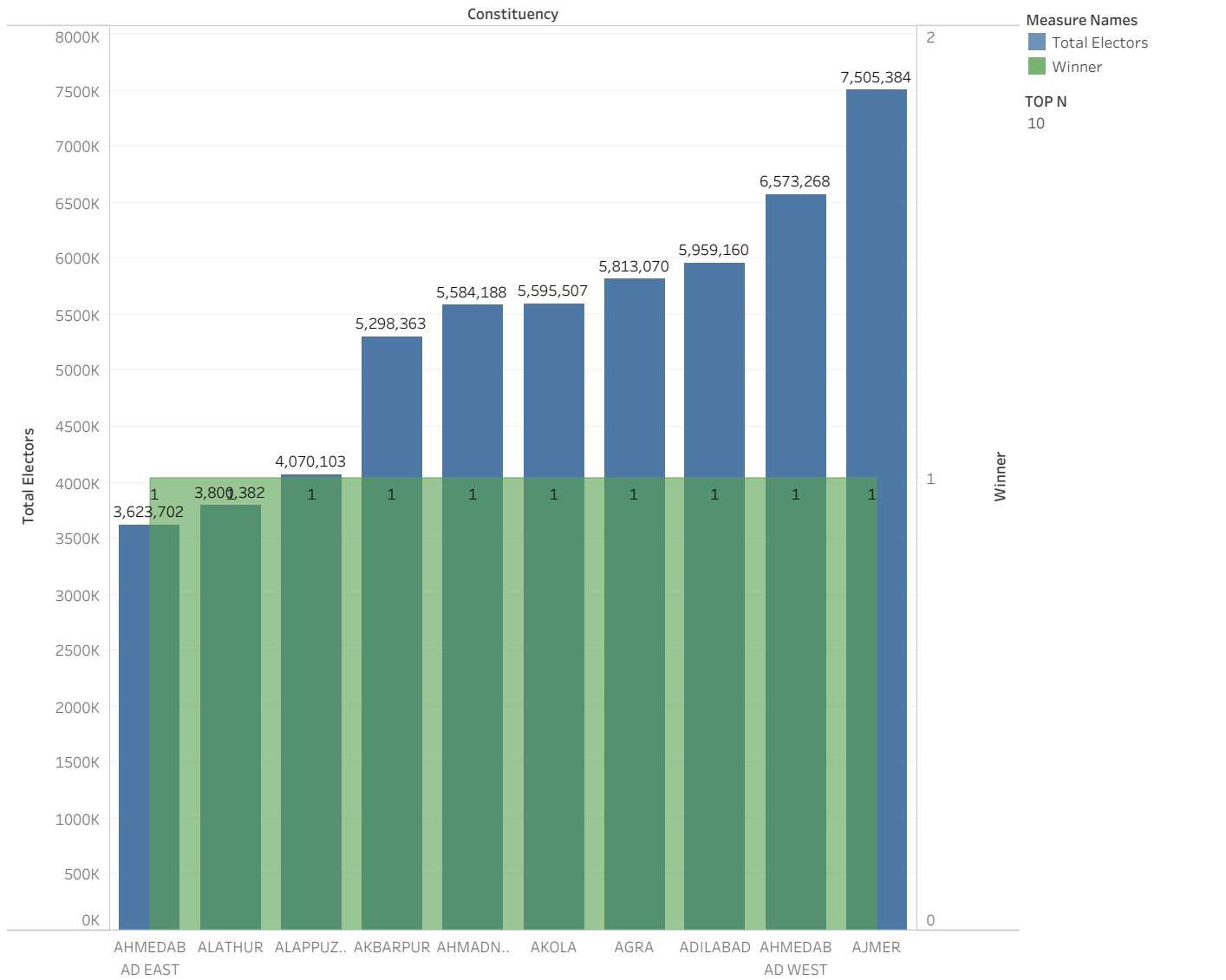
Story 1

TOTAL WINNERS	TOTAL CRIMINAL CASES	TOTAL VOTERS	GENRAL VOTERS DIVIDED BY THEIR E..	TOTAL ELECTORS & TOTAL WINNERS IN E..	TOTAL POSTAL VOTERS IN EACH	TOP 10 WINNER STATES
---------------	----------------------	--------------	------------------------------------	---------------------------------------	-----------------------------	----------------------



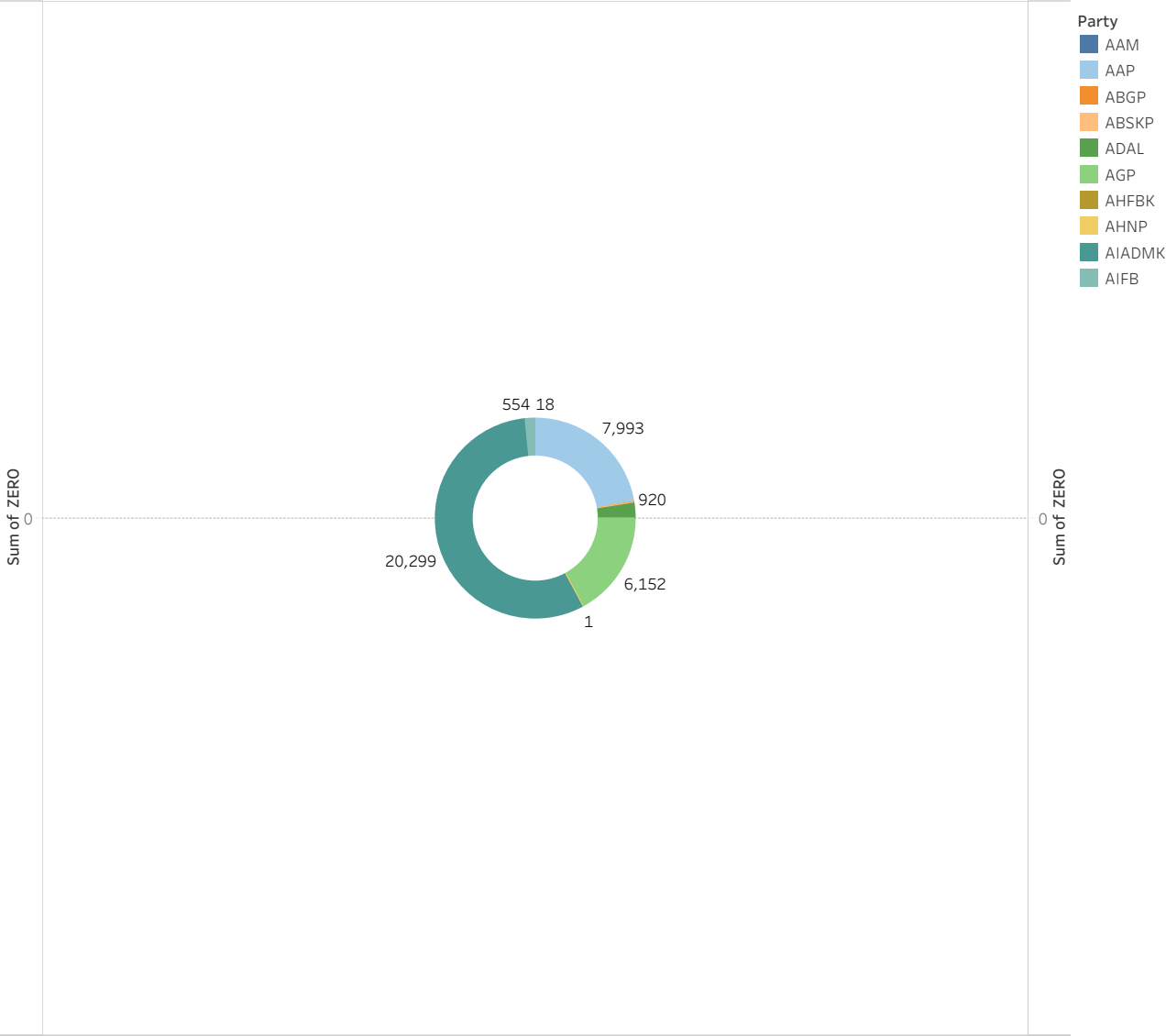
Story 1

TOTAL CRIMINAL CASES	TOTAL VOTERS	GENRAL VOTERS DIVIDED BY THEIR E..	TOTAL ELECTORS & TOTAL WINNERS IN E..	TOTAL POSTAL VOTERS IN EACH	TOP 10 WINNER STATES	TOTAL POSTAL VOTES & GENERAL ..
----------------------	--------------	------------------------------------	---------------------------------------	-----------------------------	----------------------	---------------------------------



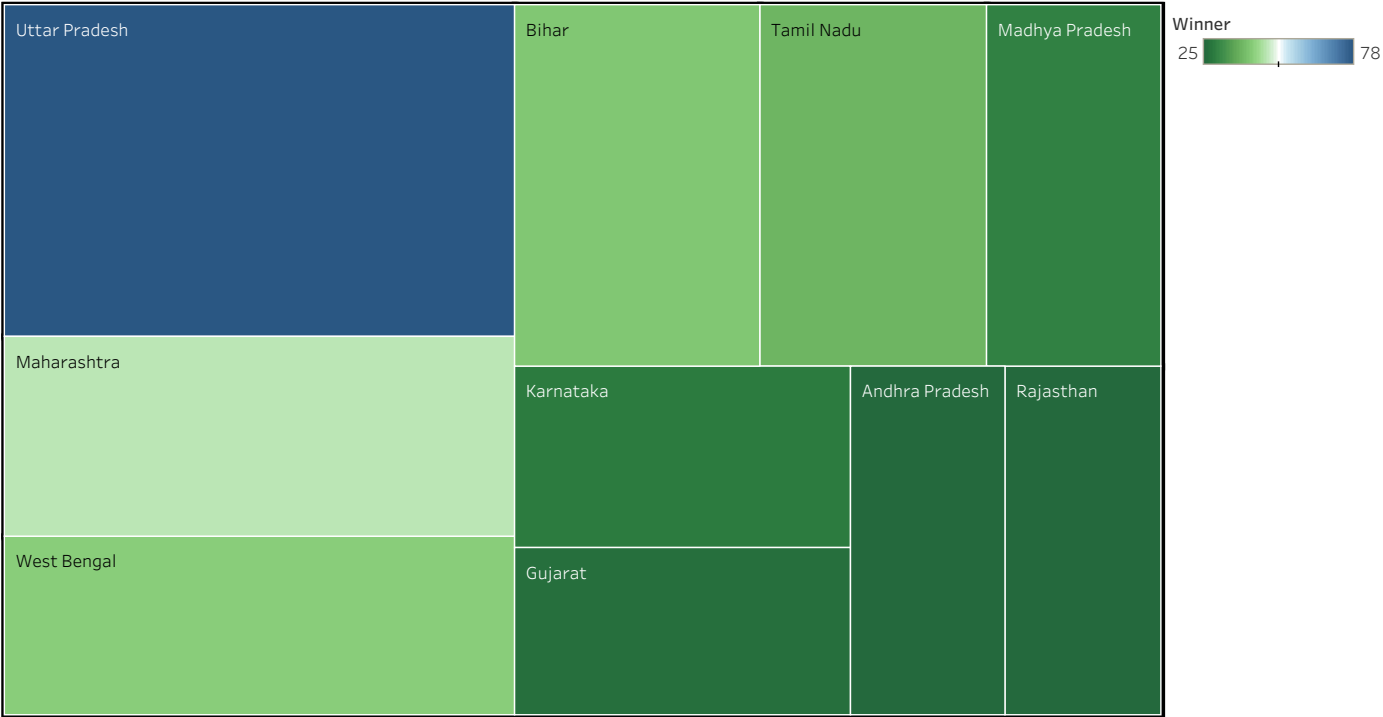
Story 1

TOTAL VOTERS	GENRAL VOTERS DIVIDED BY THEIR E..	TOTAL ELECTORS & TOTAL WINNERS IN E..	TOTAL POSTAL VOTERS IN EACH	TOP 10 WINNER STATES	TOTAL POSTAL VOTES & GENERAL VOTES BY..	CRIMINAL CASES BY STATE WISE
--------------	---------------------------------------	--	--------------------------------	-------------------------	--	---------------------------------



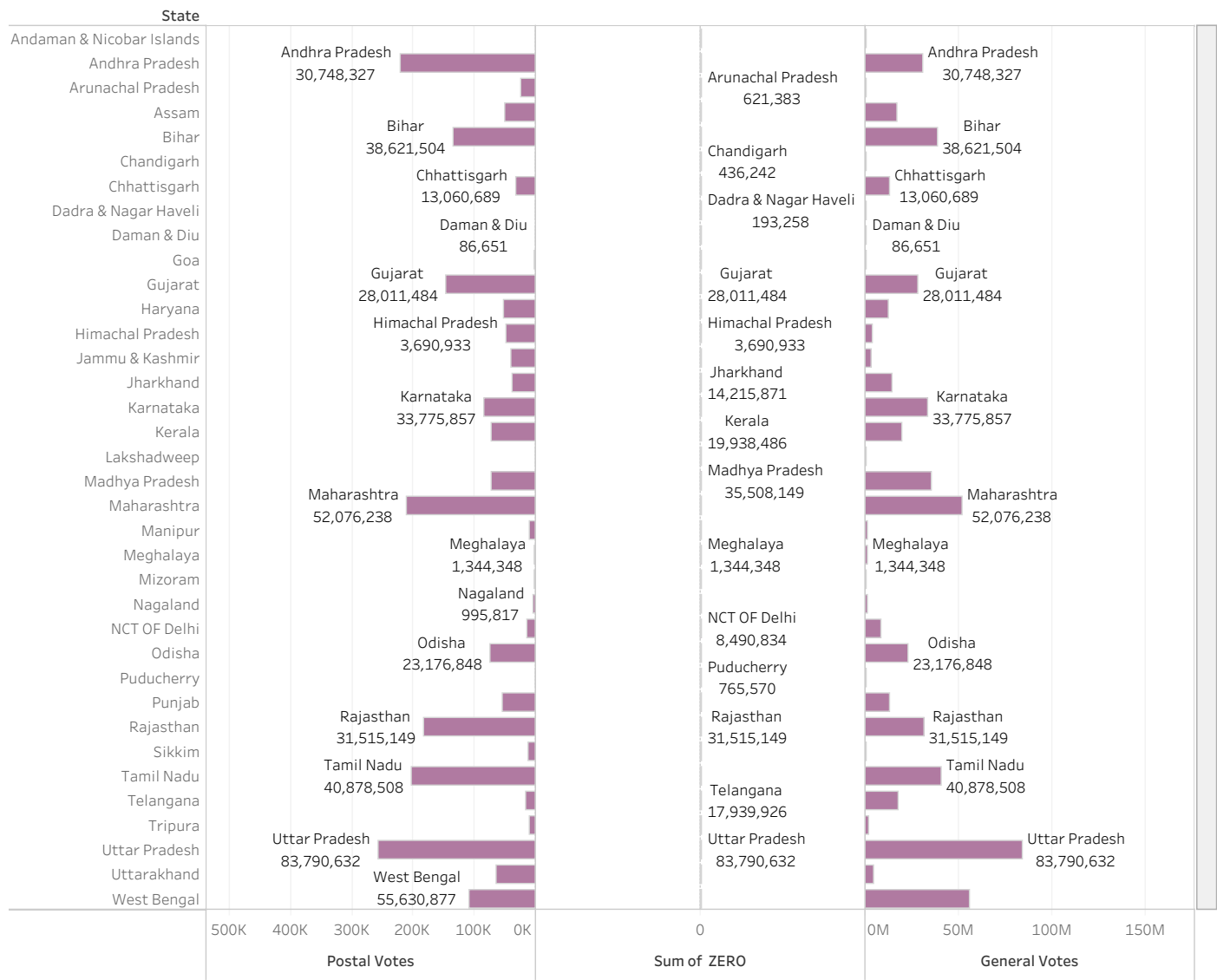
Story 1

GENRAL VOTERS DIVIDED BY THE..	TOTAL ELECTORS & TOTAL WINNERS IN E..	TOTAL POSTAL VOTERS IN EACH	TOP 10 WINNER STATES	TOTAL POSTAL VOTES & GENERAL VOTES BY..	CRIMINAL CASES BY STATE WISE	TOP 10 WINNERS BY PARTY WISE
-----------------------------------	--	--------------------------------	-------------------------	--	---------------------------------	---------------------------------



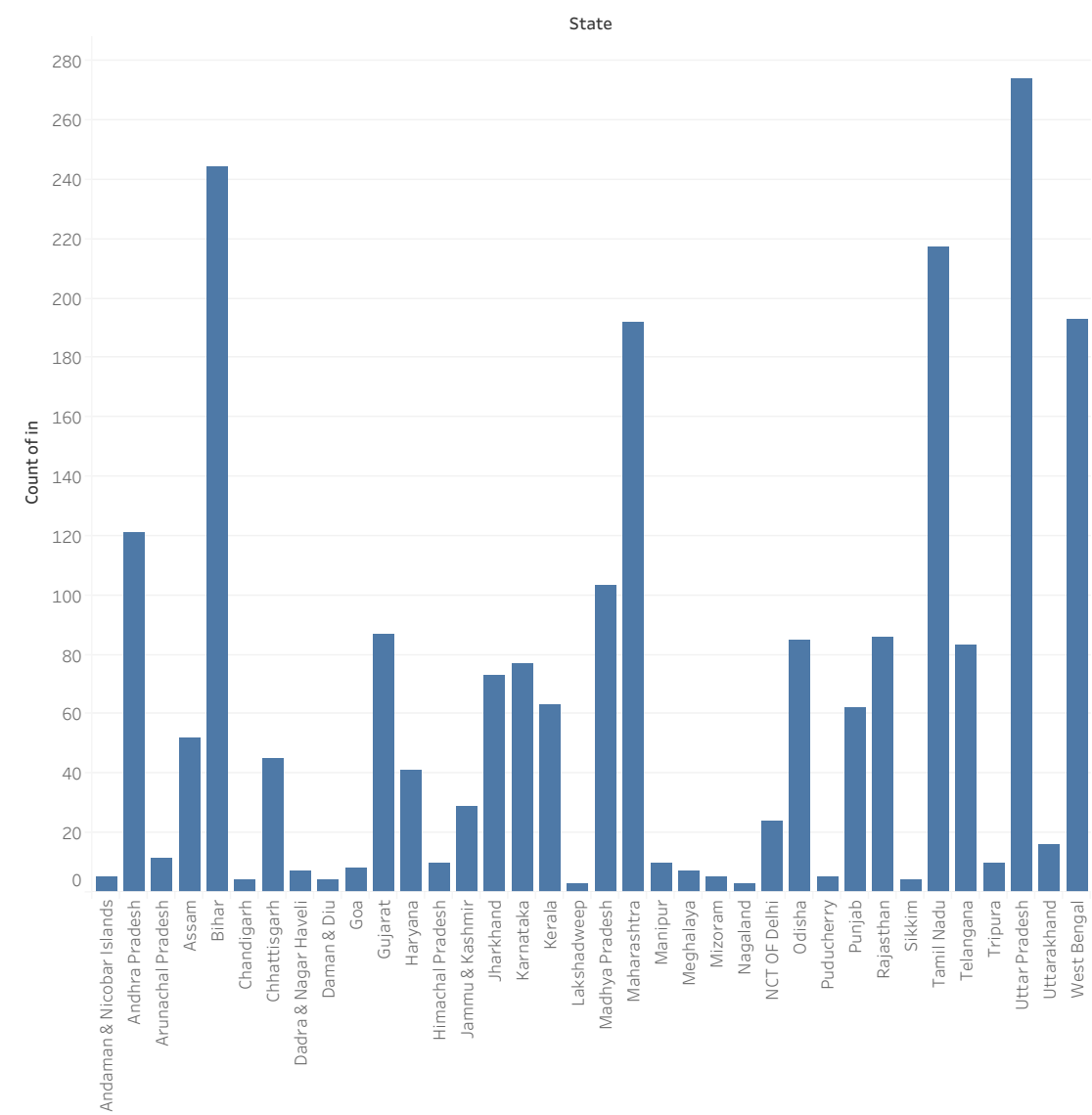
Story 1

TOTAL ELECTORS & TOTAL WINNE..	TOTAL POSTAL VOTERS IN EACH	TOP 10 WINNER STATES	TOTAL POSTAL VOTES & GENERAL VOTES BY..	CRIMINAL CASES BY STATE WISE	TOP 10 WINNERS BY PARTY WISE	WINNERS BY CATEGORY & EDUC..
-----------------------------------	--------------------------------	-------------------------	--	---------------------------------	---------------------------------	---------------------------------



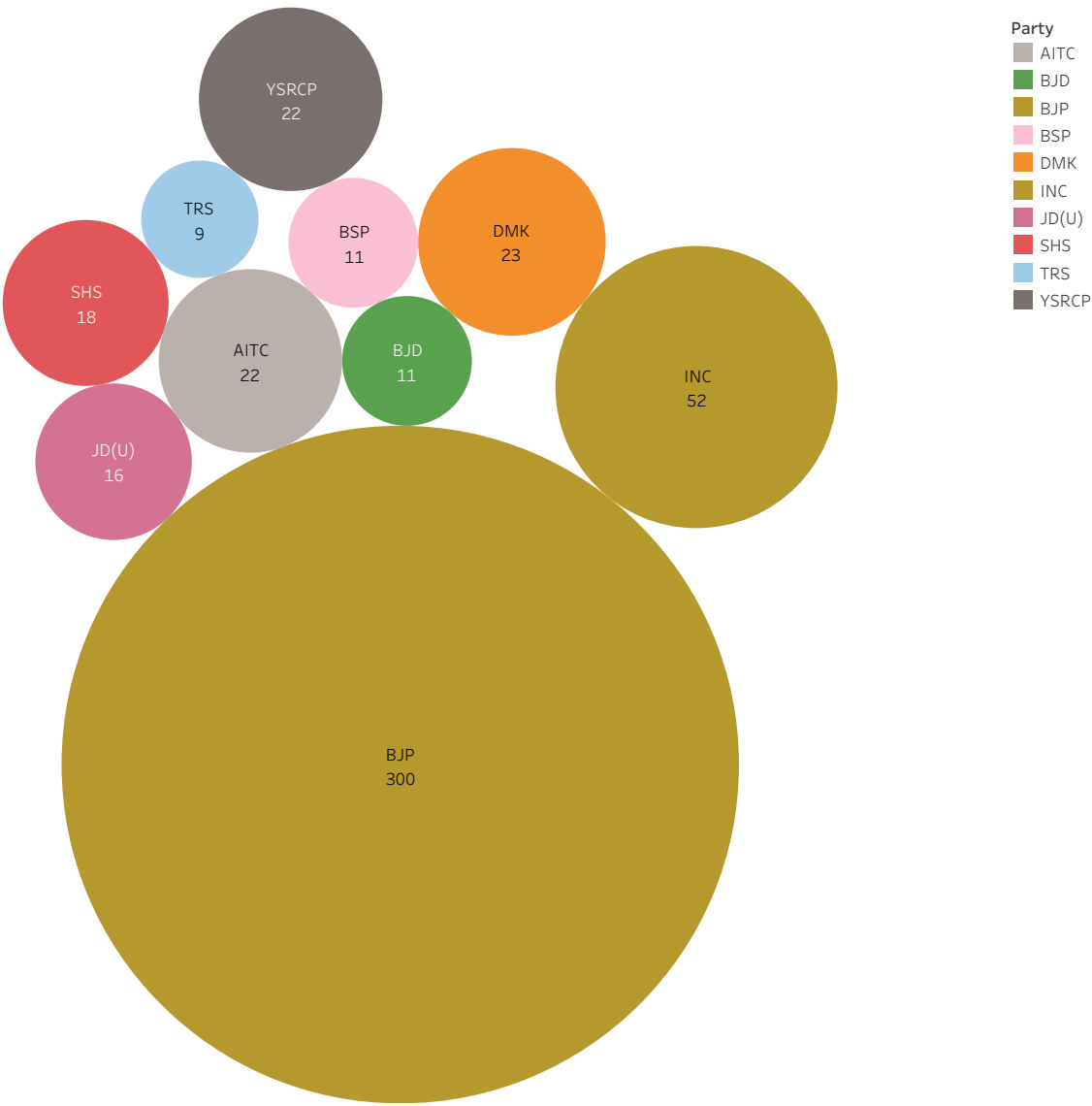
Story 1

TOTAL ELECTORS & ..	TOTAL POSTAL VOTERS IN EACH	TOP 10 WINNER STATES	TOTAL POSTAL VOTES & GENERAL VOTES BY..	CRIMINAL CASES BY STATE WISE	TOP 10 WINNERS BY PARTY WISE	WINNERS BY CATEGORY & EDUCAT..
---------------------	-----------------------------	----------------------	---	------------------------------	------------------------------	--------------------------------



Story 1

TOTAL ELECTORS & ..	TOTAL POSTAL VOTERS IN EACH	TOP 10 WINNER STATES	TOTAL POSTAL VOTES & GENERAL VOTES BY..	CRIMINAL CASES BY STATE WISE	TOP 10 WINNERS BY PARTY WISE	WINNERS BY CATEGORY & EDUCAT..
---------------------	-----------------------------	----------------------	---	------------------------------	------------------------------	--------------------------------



Story 1

TOTAL ELECTORS & ..	TOTAL POSTAL VOTERS IN EACH	TOP 10 WINNER STATES	TOTAL POSTAL VOTES & GENERAL VOTES BY..	CRIMINAL CASES BY STATE WISE	TOP 10 WINNERS BY PARTY WISE	WINNERS BY CATEGORY & EDUCAT..
---------------------	-----------------------------	----------------------	---	------------------------------	------------------------------	--------------------------------



Category	Education												
	Null	5th Pass	8th Pass	10th Pass	12th Pass	Doctora..	Gradua..	Graduat e Profe..	Illiterate	Literate	Not Available	Others	Post Gra duate
Null	0												
GENERAL		2	8	35	49	17	103	73	1	1	0	14	96
SC		1	3	8	10	6	18	12	0	1	0	1	25
ST		1	1	2	10	0	11	14	0	0		2	14