

Report on Quiz website

Amit Kalita



REGISTRATION NUMBER - 11910112

ROLL NUMBER - K19BHB53

Table of Contents

1. introduction.....	
2. Tools and Technique	
3. Screenshots of the project	
4. Code.....	
5. Github link.....	

Introduction :

This is an online Quiz web page. Online Quiz are an important method of evaluating the success potential of students. This research effort the individuals under consideration were students who would be enrolling in computer courses or Technologies Registrations. A prototype of a web-based Quiz system is described from the standpoint of the research effort, end user, and software development

Tools and Technique :

- (a) Php
- (b) CSS
- (c) Xampp
- (d) Vs code

Learning from the project :

1. From this project, I have learned about many things related to PHP

2 . As well as from CSS. I have learned about xampp - control.

I have learned about conditional statements like if , else, else if in PHP and use this in project like my own quiz project.

3. I have learned about the HTTP post method in PHP and the use of this to collect data after submitting an HTML form with method="post

4. I have learned about from action in PHP

5. Apart from PHP i have also learned many concepts about css

Screenshot

First page

Please Take The Mathematics Quiz.

What is $2 + 3$?

What is $3 - 3$?

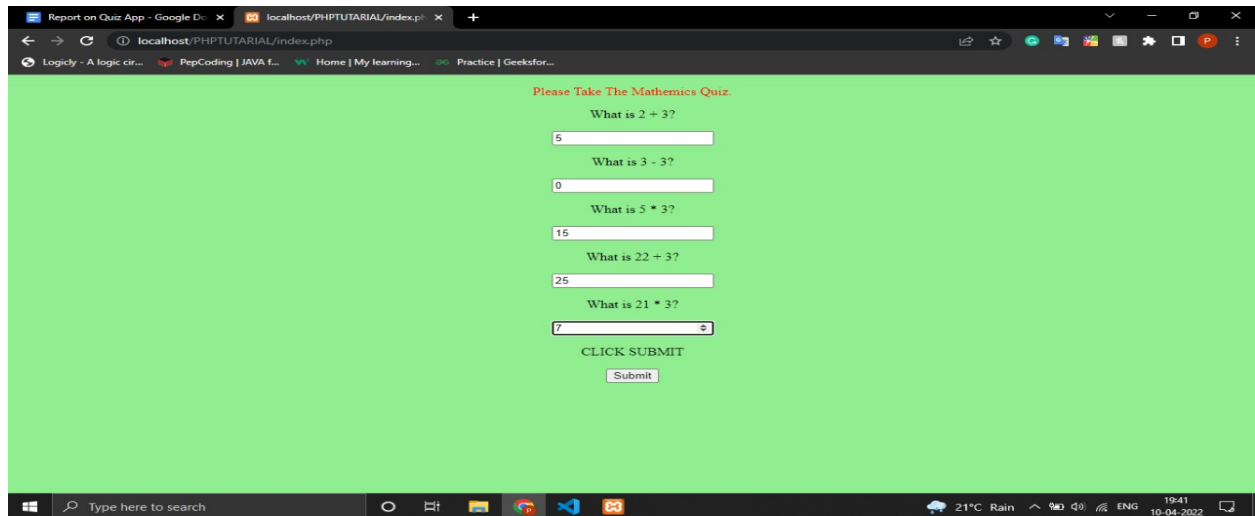
What is $5 * 3$?

What is $22 + 3$?

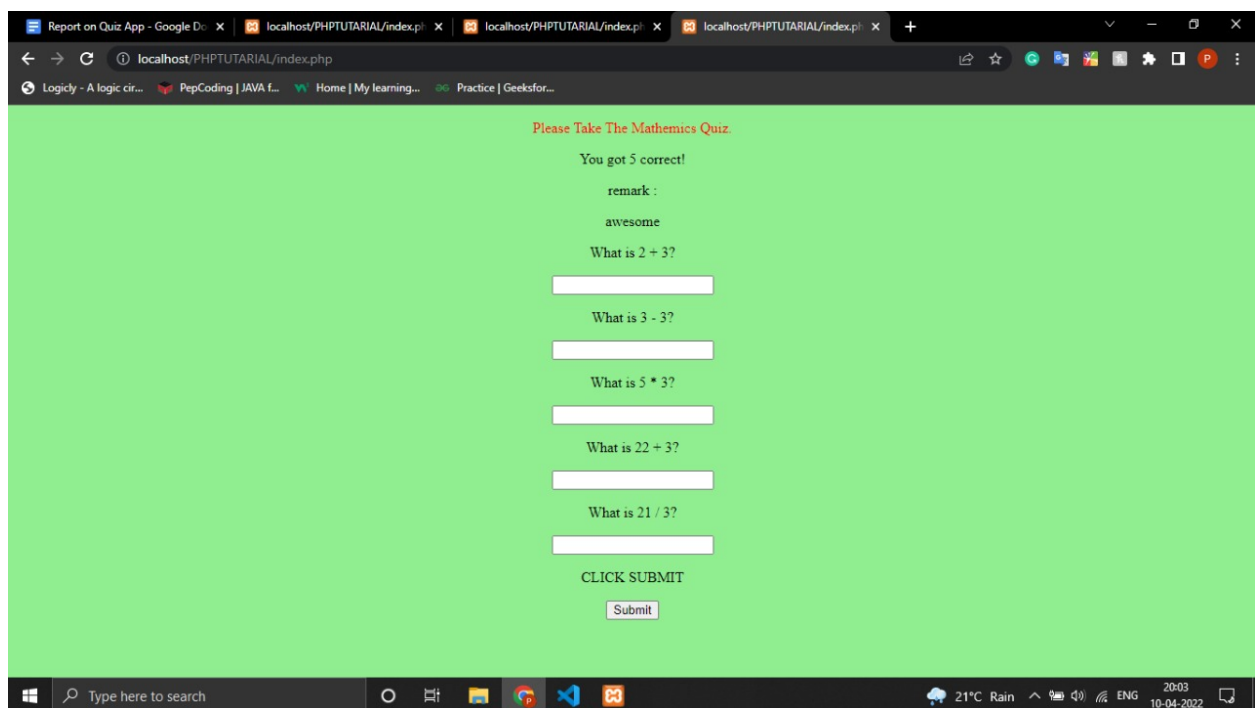
What is $21 * 3$?

CLICK SUBMIT

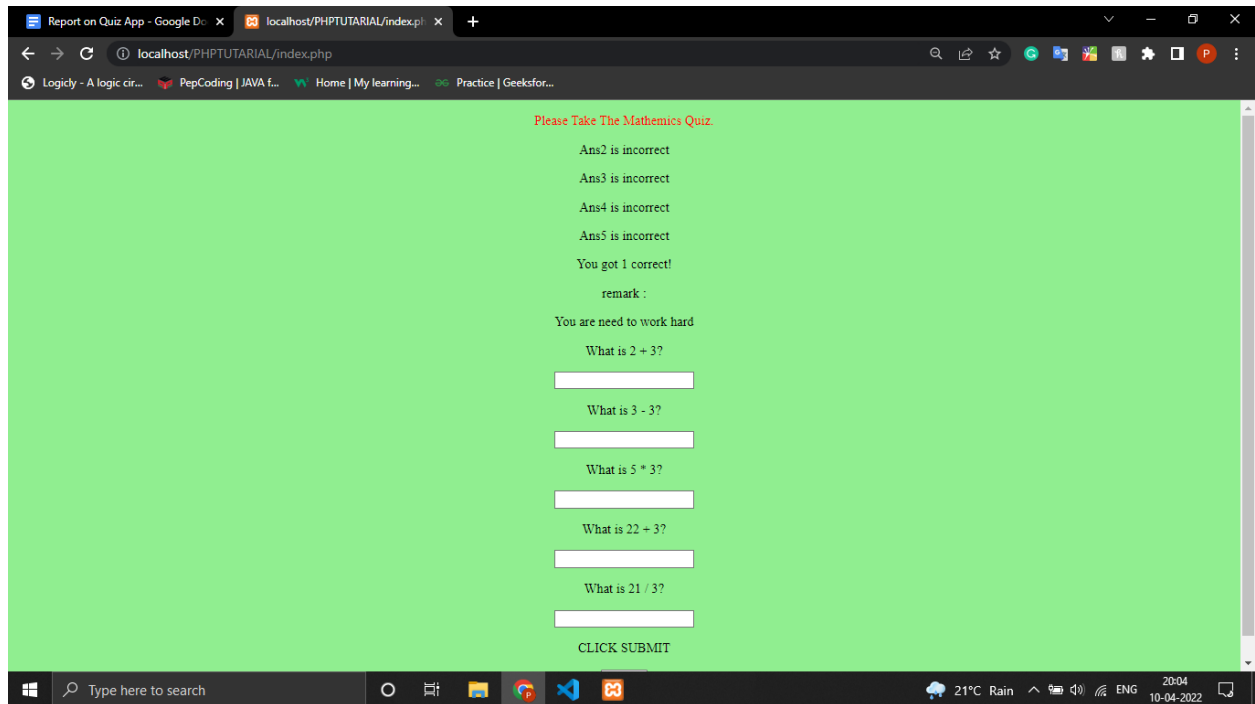
All answers entered



Result of quiz answer you entered



Output when only one question is correct



code

```
<!DOCTYPE html>
<html lang = "e" dir = "ltr">
  <head>
    <style>
body {
  background-color: lightgreen;
}
p {
  color: black;
}
h1 {text-align: center;}
p {text-align: center;}
div {text-align: center;}
form{text-align: center;}
</style>

    <meta charset = "utf-8">
    <title></title>
  </head>
```

```
<body>
<p> <font color=red>Please Take The Mathemics Quiz.</font> </p>
<?php

if(!empty($_POST)){
    $ans1 = $_POST["ans1"];
    $ans2 = $_POST["ans2"];
    $ans3 = $_POST["ans3"];
    $ans4 = $_POST["ans4"];
    $ans5 = $_POST["ans5"];
    $correct = 0;

    if($ans1 == 5)
    {
        $correct++;
    }
    else
    {
        echo "<p> Ans1 is incorrect</p>";
    }

    if($ans2 == 0)
    {
        $correct++;
    }
    else
    {
        echo "<p> Ans2 is incorrect </p>";
    }

    if($ans3 == 15)
    {
        $correct++;
    }
    else
    {
        echo "<p> Ans3 is incorrect </p>";
    }

    if($ans4 == 25)
    {
```



```

        $correct++;
    }
    else
    {
        echo "<p> Ans4 is incorrect </p>";
    }

    if($ans5 ==7)
    {
        $correct++;
    }
    else
    {
        echo "<p> Ans5 is incorrect </p>";
    }

    echo "<p> You got $correct correct!</P>";
    $grade = ($correct / 5) * 100;

    echo "<p>remark :</p>";
    if($correct == 0){
        echo"<p> Bad Performance </p>";
    }
    else if($correct == 1){
        echo"<p> You are need to work hard </p>";
    }
    else if($correct == 2){
        echo"<p> You are need to work hard </p>";
    }
    else if($correct == 3){
        echo"<p>good</p>";
    }
    else{
        echo"<p> awesome</p>";
    }
}

?>

<form action = "index.php" method = "post">

```

```
<p> What is 2 + 3?</p>
<input type = "number" name = "ans1">
<p> What is 3 - 3?</p>
<input type = "number" name = "ans2">
<p> What is 5 * 3?</p>
<input type = "number" name = "ans3">
<p> What is 22 + 3?</p>
<input type = "number" name = "ans4">
<p> What is 21 / 3?</p>
<input type = "number" name = "ans5">

<p>CLICK SUBMIT</P>
<input type="SUBMIT">

</body>
</html>
```

<https://github.com/kalitaAmit>